



# **Global Services Trends in Q1 2018**

Data and analysis from October-December 2017

Market Vista™: Industry Trends – Complimentary Abstract / Table of Contents

Everest Group®

MARKET VISTA®

# Our research offerings for global services

	Ma	ark	et	Vi	sta	TIV
--	----	-----	----	----	-----	-----

Global services tracking across functions, sourcing models, locations, and service providers – industry tracking reports also available

**▶** Human Resources

▶ BPS | Banking Financial Services

► ITS | BFSI\*

► BPS | Healthcare & Life Sciences

► ITS | Healthcare & Life Sciences

BPS | Insurance

► IT Services Forecaster™

Catalyst™

► Locations Insider™

Cloud & Infrastructure

▶ PricePoint™

► Customer Experience Management Services

**▶** Procurement

Digital Services

► Recruitment & Talent Acquisition

**Engineering Services** 

Service Optimization Technologies

Finance & Accounting

► Transaction Intelligence

### **Subscription information**

- This report is included in the following subscription(s)
  - Market Vista™
- In addition to published research, a subscription may include analyst inquiry, data cuts, and other services
- If you want to learn whether your organization has a subscription agreement or request information on pricing and subscription options, please contact us

#### **Custom research capabilities**

- Benchmarking | Pricing, delivery model, skill portfolio
- Peer analysis | Scope, sourcing models, locations
- Locations | Cost, skills, sustainability, portfolio - plus a tracking tool
- Tracking services | Service providers, locations, risk
- Other | Market intelligence, service provider capabilities, technologies, contract assessment



#### **Corporate Headquarters**

Office: +1-214-451-3000 info@everestgrp.com



#### **European Headquarters**

Office: +44-207-129-1318

unitedkingdom@everestgrp.com



#### **Delhi Office**

Office: +91-124-284-1000 india@everestgrp.com

Banking, financial services, and insurance



# **Everest Group is reclassifying the industries covered in Market Vista<sup>™</sup> subscription**

	Original classification (reports released before 2017)	Revised classification (reports released from 2017 onward)	
No change	Banking, Financial Services, and Insurance (BFSI)	Banking, Financial Services, and Insurance (BFSI)	
	Energy and Utilities (E&U)	Energy and Utilities (E&U)	
	Healthcare	Healthcare	
Reclassified	Manufacturing, Distribution, and Retail (MDR)	Manufacturing	
		Retail & Consumer Packaged Goods (CPG)	
	Public Sector	Government	
	Technology	Technology and Communication	
	Telecom		
<b>Discontinued</b>	Travel & Hospitality	Not available*	

- Includes government entities (e.g., state/regional/ national governments, ministries, agencies, and departments)
- Public sector entities will be part of their respective industry groupings (i.e., public sector banks will be classified under BFSI)

Discontinued starting 2017 – reports for the travel and hospitality industry will not be published going forward



# **Table of contents**

# Product overview

Illustrative contents




# Market Vista enables effective decision-making

Global sourcing managers need research, analysis, and insight to demystify the market and direct clear, impactful decisions

### **Overall sourcing market**

- Detailed analysis of trends by vertical and geography
- Report of transaction volume, size, and momentum
- Perspective on events with significant industry impact (e.g., M&A)
- Implications of regulatory changes



#### Service provider landscape

- Updates on service provider market share, capabilities, and performance
- Service provider profiles, including data on:
  - Transactions
  - Location footprint
  - M&A activity




Everest Group®

MARKET VISTA®

#### Location data and dynamics

- Data on market activity in key offshore geographies
  - Political
  - Macroeconomic
  - Promotion incentives
- Trends in wage inflation, attrition, and arbitrage



#### **Processes and models**

- Process-level trends
- Global In-house Center (GIC) set-ups, divestures, and overall trends
- Fact-based insights on adoption of emerging pricing models
- Data and perspectives on new opportunity areas



Quarterly report

**Primer** 

Location database

Breaking viewpoint

Location insights e-newsletter

Service provider capability profiles

Industry trends



# Trends reports complement Market Vista quarterly reports by providing an in-depth coverage of global sourcing across verticals and regions



#### **Market Vista Buyer Geography Trends reports**

#### **Regions tracked**

- United States and Canada
- Europe
- Rest of the World (ROW) including Asia Pacific (APAC), Latin America (LATAM), and Middle East & Africa (MEA)

#### **Market Vista Industry Trends reports**

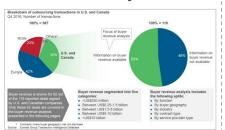
#### **Industries tracked**

- BFSI
- Manufacturing
- Energy & Utilities (E&U)
- Healthcare

- Technology and communication
- Government
- Retail & Consumer Packaged Goods (CPG)


#### 30+ pages of analysis on each vertical/region every quarter

# Outsourcing transaction activity



- Trends in transaction volume, contract values, and momentum
- Events with industry impact

# GIC set-up and expansion activity




- GIC setups, expansions, and divestitures
- Analysis of buyers, locations, and scope of work offshored

#### **Processes and models**



- Process-level and subprocess-level transaction trends
- Emerging opportunity areas

# Service provider trends and developments



- Service provider performance (transactions, market shares)
- Significant deals signed by leading enterprises



# Industry trends comprise of four quarterly reports for each of the seven key industries comprising majority of the global sourcing industry

# ILLUSTRATIVE

Key subverticals covered

Key subverticals covered

- Banking, Financial Services, and Insurance (BFSI)
- Banking
- Insurance
- Other financial services

- Technology and communications
- Software products and R&D
- Semiconductors
- Computer hardware and peripherals

- Manufacturing
- Automotives and auto-components
- · Heavy and light manufacturing
- Retail and CPG
- Retail
- Consumer packaged goods

- Energy and Utilities (E&U)
- Oil and gas
- Petro-chemicals
- Utilities

Government

- Government sector
- Defence sector

Healthcare

- Pharmaceutical and Life sciences
- Healthcare payers
- · Healthcare providers

20+ pages in each industry trends report

Quarterly industry trends reports for each industry

32 industry trends reports across eight industries in a year



# **Table of contents**

- Product overview
- Illustrative contents



# Each Industry Trends quarterly report comprises 20+ pages of insight and data

# Illustrative Table of Contents

# **Topic**

# **Section I: Outsourcing transaction trends**

- Outsourcing transactions overview
- Break-up of industry specific transactions by function
- Break-up of industry specific transactions by processes and subprocesses
- Transaction renewal/restructuring activity

# Section II: GIC analysis

- GIC market analysis overview
- GIC market analysis by geography

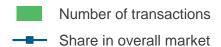
# Section III: Service provider activity and deal information

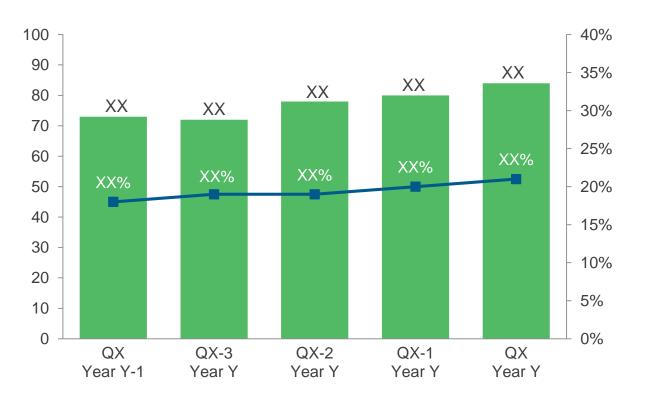
- Share of service providers in total transaction activity
- Notable deals signed by service providers
- Major outsourcing-related developments across leading companies



# Industry A accounted for XX% of total reported outsourcing transactions in QX Year Y with volumes increasing compared to XX

Number of outsourcing transactions<sup>1</sup> in Industry A and share in overall market Number/percentage





- The overall outsourcing market saw similar activity in QX Year Y, as in the previous quarters
- A total of XX transactions were reported in the industry vertical A in QX Year Y, accounting for XX% share of the total outsourcing market, similar to QX-1 Year Y

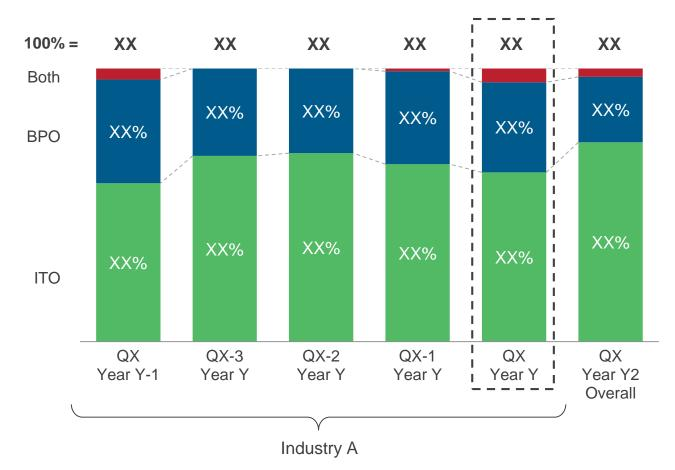
1 Only includes data that has been publicly disclosed Source: Everest Group Transaction Intelligence Database



# Transaction volumes XXXX across both ITO and BPO functions

#### Breakdown of Industry vertical A transactions by function

Number of transactions

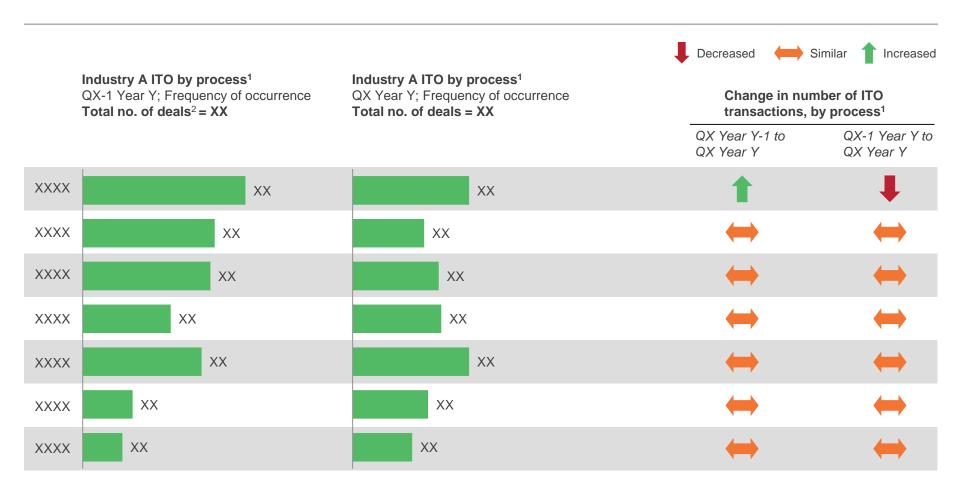


- A total of XX ITO transactions were reported in QX Year Y in the Industry vertical A, same as in QX-1 Year Y
- A total of XX BPO transactions were signed in QX Year Y, as compared to XX in QX-1 Year Y
- Increase was seen in transactions having both BPO and ITO components in QX Year Y

Source: Everest Group Transaction Intelligence Database



# Higher outsourcing adoption in XXXX, XXXX, and XXXX



<sup>2</sup> Frequency of occurrences of individual processes may not add up to the total, as the scope of an outsourcing transaction often involves multiple processes Source: Everest Group Transaction Intelligence Database



<sup>1</sup> Includes ITO transactions that have a BPO component

# Share of new transactions signed in QX Year Y was XX%

# ITO AND BPO TRANSACTIONS

Share of renewals / restructured¹ deals Percentage



Major Industry A transactions nearing the end of their contract duration over the next few months

Buyer	Service provider	Function scope
Buyer 1	Service provider 1	XX
Buyer 2	Service provider 2	XX
Buyer 3	Service provider 3	XX
Buyer 4	Service provider 4	XX
Buyer 5	Service provider 5	XX

<sup>1</sup> Refers to contracts where the scope was extended or expanded Source: Everest Group Transaction Intelligence Database

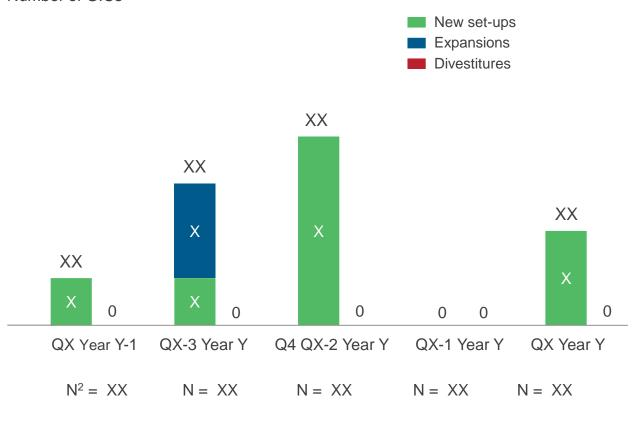


# **Section II: GIC market analysis**

# Overall number of GIC announcements in QX Year Y witnessed an XXXX compared to the previous quarter



Number of GICs



- There were XX new GIC announcements in the quarter
- Some well-known companies that made GIC announcements included XX, YY, and ZZ
- XX GIC divestures were announced in this quarter

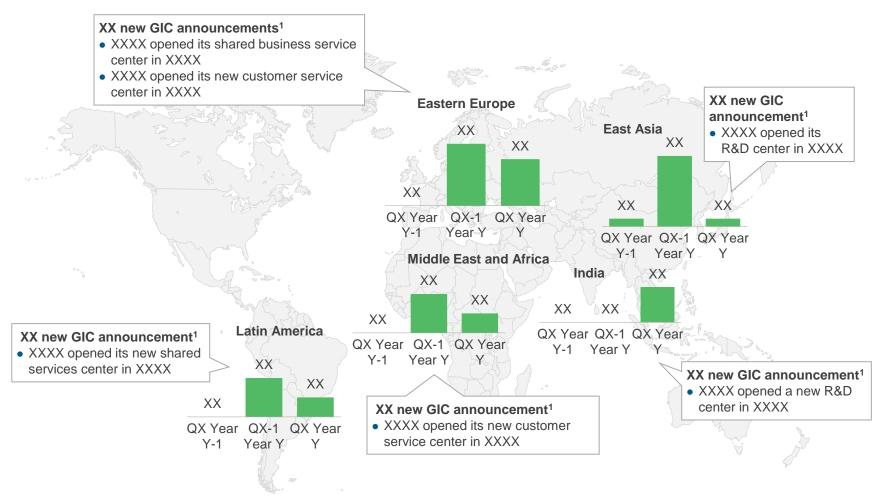
<sup>2</sup> N = Number of GIC announcements in the quarter, across all industries Source: Everest Group (2017)



Only includes data that has been publicly disclosed

# GIC set-ups<sup>1</sup> | By region

# GIC activity was concentrated in XXXX and XXXX



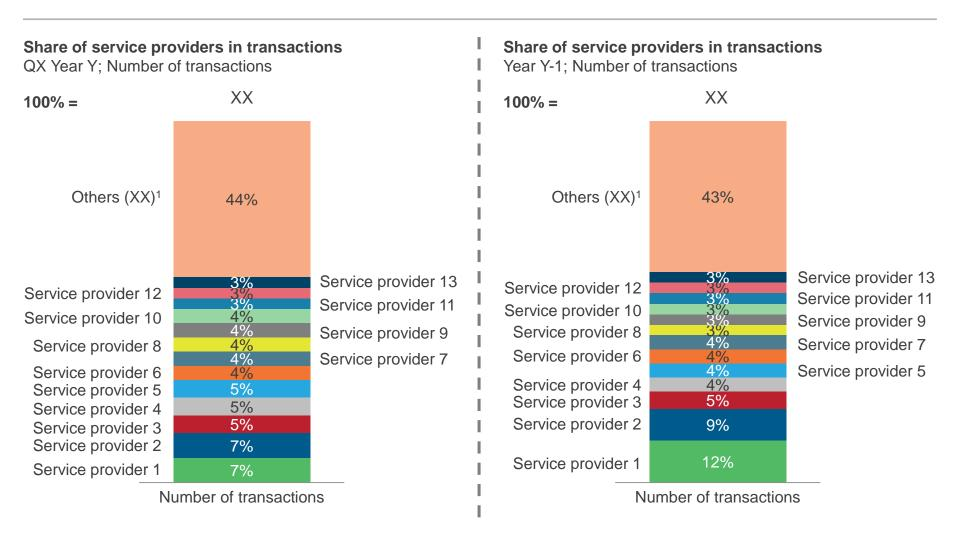
1 Indicates announcements related to actual GICs set-ups and expansions

Note: All references to GICs include only offshore GICs

Source: Everest Group analysis

# Section III: Service provider activity and deal information

# Share of service providers in transaction activity



<sup>1</sup> Figure in parenthesis indicate number of service providers Source: Everest Group Transaction Intelligence Database



# Section III: Service provider activity and deal information

Notable deals signed in the XX industry in QX Year Y

Buyer	Subvertical	Service provider	Deal value (US\$ million)	Contract duration (years)	Services
Buyer 1	XXXX	XXXX	XXXX	XXXX	XXXX
Buyer 2	XXXX	XXXX	XXXX	XXXX	XXXX
Buyer 3	XXXX	XXXX	XXXX	XXXX	XXXX
Buyer 4	XXXX	XXXX	XXXX	XXXX	XXXX
Buyer 5	XXXX	XXXX	XXXX	XXXX	XXXX
Buyer 6	XXXX	XXXX	XXXX	XXXX	XXXX
Buyer 7	XXXX	XXXX	XXXX	XXXX	XXXX

Source: Everest Group Transaction Intelligence Database



# Section III: Service provider activity and deal information

Key developments in major companies

## **XXXX**

**Increased offshore adoption:** XXXX announced plans to set up its back-office operations in XX by the end of Year Y. The center will support its XXXX expansion and will hire about XX employees

### **XXXX**

**BPO** agreement: XXXX

# XXXX

ITO agreement: XXXX

### XXXX

ITO agreement: XXXX



# **Market Vista encompasses a suite of offerings**

Multiple delivery formats allow global sourcing managers to access information in a way that supports the decision-making process

Market Vista offering	Description	Standard subscription access (annual)	Premium subscription access (annual)
Quarterly Report	Quarterly report with in-depth coverage of transaction, location, and service provider trends	✓	✓
Primer	Quarterly brief of expert perspectives on emerging market trends (e.g., new pricing models)	✓	✓
Location database	Annually updated database of location stats (e.g., cost, attrition, inflation rates) for 23 major cities	✓	✓
Breaking viewpoint	Flash reports highlighting breaking industry news and expert perspectives on key implications	✓	✓
Locations insights e-newsletter	Bi-monthly Global Location Insights e-newsletter containing detailed country and region info	✓	✓
Exclusive webinars	Exclusive quarterly webinars with stakeholders in the subscriber organization on key market trends and developments highlighted in Market Vista research		✓
Analyst consultation	10 hours of analyst access per year for personalized insights and additional perspectives		<b>✓</b>



# **Additional research references**

The following documents are recommended for additional insight into the topic covered in this report. The recommended documents either provide additional details or complementary content that may be of interest

- 1. Market Vista™: Q3 2017 (<u>EGR-2017-8-R-2415</u>); 2017. This report includes data, analysis, and insights on transaction trends, information on major deals, GIC market dynamics, and fact-based insights for offshoring destinations in Asia. Also included is the Standard Locations Database that tracks 23 leading offshore locations
- 2. BFSI: Global Services Trends in Q2 2017 (EGR-2017-8-R-2322); 2017. This report provides BFSI industry-specific data, developments, and insights that enable Global Sourcing Managers to navigate through the complexity and make clear, effective decisions, which are contextualized and suited to their specific industry. These reports provide deep-dive into transaction activity, GIC developments, service provider market share, and key outsourcing transactions specific to the BFSI industry
- 3. Market Vista™: 2016 Year in Review Global Services Industry Facing "Winds of Change" (EGR-2017-8-R-2138); 2017. This report gives an overview of the developments that took place in the global services industry in 2016. The report highlights key trends and drivers pertaining to GICs, offshore/ nearshore locations, select service providers, and outsourcing transactions

For more information on this and other research published by Everest Group, please contact us:

H. Karthik, Partner, Global Sourcing:

Salil Dani, Vice President, Global Sourcing:

Gargi Verma, Research Manager Locations:

Shrotima Wadhwa, Senior Information Specialist:

h.karthik@everestgrp.com
salil.dani@everestgrp.com
gargi.verma@everestgrp.com
shrotima.wadhwa@everestgrp.com

Website: <a href="mailto:www.everestgrp.com">www.everestgrp.com</a> | Phone: +1-214-451-3000 | Email: <a href="mailto:info@everestgrp.com">info@everestgrp.com</a>





From insight to action.



#### **About Everest Group**

Everest Group is a consulting and research firm focused on strategic IT, business services, and sourcing. We are trusted advisors to senior executives of leading enterprises, providers, and investors. Our firm helps clients improve operational and financial performance through a hands-on process that supports them in making well-informed decisions that deliver high-impact results and achieve sustained value. Our insight and guidance empower clients to improve organizational efficiency, effectiveness, agility, and responsiveness. What sets Everest Group apart is the integration of deep sourcing knowledge, problem-solving skills and original research. Details and in-depth content are available at <a href="https://www.everestgrp.com">www.everestgrp.com</a>.

#### **Dallas (Headquarters)**

info@everestgrp.com +1-214-451-3000

### **Bangalore**

india@everestgrp.com +91-804-276-4533

#### Delhi

india@everestgrp.com +91-124-496-1000

#### London

unitedkingdom@everestgrp.com +44-207-129-1318

#### **New York**

info@everestgrp.com +1-646-805-4000

#### **Toronto**

canada@everestgrp.com +1-416-388-6765

#### Stay connected

#### Website



www.everestgrp.com

#### **Social Media**



@EverestGroup



@Everest Group

#### **Blog**

Sherpas In Blue Shirts

www.sherpasinblueshirts.com