



Digital Effectiveness in European Retail Banking – APEX Matrix™ Assessment to Identify the Digital Banking Leaders

BFSI ITO and Application & Digital Services

Market Report: September 2016 – Preview Deck

Our research offerings for global services

Market Vista™
Global services tracking across functions, sourcing models, locations, and service providers – industry tracking reports also available

▶ BFSI¹ Information Technology

▶ PricePoint™

▶ BFSI¹ Business Process

► Finance & Accounting

► Healthcare & Life Sciences ITS

Procurement

▶ Healthcare & Life Sciences BPS

▶ Human Resources

► Application & Digital

► Recruitment & Talent Acquisition

Cloud & Infrastructure

▶ Contact Center

Global Sourcing

Service Optimization Technologies

▶ Locations Insider™

► Transaction Intelligence

Custom research capabilities

- Benchmarking | Pricing, delivery model, skill portfolio
- Peer analysis | Scope, sourcing models, locations
- Locations | Cost, skills, sustainability, portfolio – plus a tracking tool
- Tracking services | Service providers, locations, risk
- Other | Market intelligence, service provider capabilities, technologies, contract assessment

Subscription information

- The full report is included in the following subscription(s)
 BFSI ITO, ADS
- In addition to published research, a subscription may include analyst inquiry, data cuts, and other services
- If you want to learn whether your organization has a subscription agreement or request information on pricing and subscription options, please contact us



Corporate Headquarters Office: +1-214-451-3000

info@everestgrp.com



European Headquarters Office: +44-207-129-1318

unitedkingdom@everestgrp.com

Banking, financial services, and insurance



Background and scope of the research

Background of the research

Since the financial crisis, European banks have not made returns in excess of their cost of equity, and the trend seems unlikely to change in the coming years. Low interest rates and intensifying regulatory scrutiny have further increased the pressure on the traditional banking business model. At the same time, digital disruption combined with the influx of investments into FinTechs is forcing the banks to consistently fund their innovation agenda in order to stay relevant to their customers.

European banks are, thereby, aggressively investing in digital channels to serve the growing demand for cutting-edge digital banking experiences. At the same time, the focus is also on maintaining an optimized physical network equipped with multiple self-service technologies and customer-friendly branch formats to optimize the operational costs as well as enhance their appeal to the millennial customers. Banks are also trying to mobilize the power of social media for more cost-effective customer service.

In this research, we have analysed 18 large European retail banks and mapped them on Everest Group's **Ability | Performance | Experience (APEX) Matrix**, which is a composite index of a range of distinct metrics related to each bank's customer-facing digital investments and their associated business impact. In this report, we focus on:

- Assessment of the bank's digital functionality on multiple capability-related dimensions
- Characteristics of the leading banks on individual themes assessed on Everest Group's APEX Matrix for digital effectiveness in retail banking

Scope of this report

- Industry: Retail banking
- Geography: Europe
- Enterprises: Includes 18 leading European banks, short-listed on the basis of asset size as well as their focus on retail banking

Sources leveraged: Only **publicly-available information** (i.e., information from a consumers' lens) has been used for the entire analysis in this report. Key sources include:

- Google Play and App Store
- Demos / consumer access for mobile apps and online platforms of the banks that are assessed
- Social media platforms Twitter, Facebook, LinkedIn, and YouTube
- Aggregators/tools Alexa, App Anie, Likealyzer, SEMRush, SocialBlade, and Twitonomy
- Company filings and press releases (annual reports, investor presentations, SEC filings, etc.)



Table of contents (page 1 of 2)

Topic	Page no.
Introduction and overview	5
Retail banking in Europe – Overview	8
Declining customer satisfaction levels	9
Declining profitability	
Rationalization of branch network	11
Growing threat from FinTech	13
Evolving regulatory landscape	14
• Summary	
Digital APEX Matrix for European Banks	16
Digital services framework / definition	
APEX Matrix – overview and methodology	18
Snapshot of the collected data across individual themes	
Digital APEX Matrix for European Banks	
Characteristic of the APEX Matrix	40
Country-level analysis	41
Key attributes of Leaders	42
Mobile banking	43
Social media	44
Online banking	45
Branch / ATM features	46
Adoption score	47
Experience score	48
Brand perception	49
Financial score	50



Table of contents (page 2 of 2)

Topic	Page no.
Snapshot of digital functionality of European retail banks	51
Barclays	
• BBVA	
Credit Agricole	
Credit Mutuel	
Commerzbank	
Danske Bank	57
Deutsche Bank	58
HSBC Holdings	59
ING Group	60
KBC Group	61
• Lloyds	62
Nationwide	
Nordea Bank	64
• RBS	
Santander	
Societe Generale	67
Swedbank	
UniCredit	69
Appendix	70
Glossary of terms	
BFSI ITO and application & digital services research calendar	
References	74



This report is a part of the Everest Group's series of reports focused on IT services in BFSI in 2016

IT Outsourcing in BFSI - Annual Report



Each report provides:

- An overview of the application services market for the BFSI verticals, capturing key trends in market size, growth, drivers & inhibitors, adoption trends, regional/functional break-outs of the market, emerging themes, key areas of investment, and implications
- Key movements in volumes/values of AO transactions, evolving trends, market dynamics, and emerging priorities of buyers in the last 12 months
- Global Banking
- Global Capital Markets
- Global Insurance

IT Outsourcing in BFSI - Service Provider Landscape



Each report provides:

- Assessment of service provider landscape in AO services and mapping of providers on Everest Group's PEAK Matrix – as Leaders, Major Contenders, and Aspirants
- Benchmarking scale, scope, domain investments, and delivery footprint of each provider's BFSI-AO practice along with comparative evaluation of their BFSI-AO capabilities
- The 2016 BFSI-AO PEAK analyses focus on identifying the "Star Performers", i.e., providers
 with the strongest forward movement over time both in terms of market success and capability
 advancements

- Global Banking
- Global Capital Markets
- Global Insurance
- Mobility in Banking
- Mobility in Insurance
- Analytics in Banking
- Analytics in Insurance

Enterprise Digital Effectiveness with APEX Matrix



Two reports as part of an "open source" evaluation of the digital effectiveness of the largest retail banks in Europe and the United States and mapping them on Everest Group's APEX Matrix – as Leaders, Optimizers, Innovators, and Aspirants

- APEX Matrix for Digital effectiveness of U.S. retail banks
- APEX Matrix for digital effectiveness of European retail banks



Summary | In order to counter the industry headwinds, banks are aggressively investing in digital technologies to drive both efficiency and growth imperatives

Observations Business imperatives Consistently innovate to add value-added features across digital and physical banking Declining customer satisfaction levels touch points to maintain customers' loyalty Rationalize the current branch network as well as look to automate the back-office and Declining profitability mid-office functions to achieve cost efficiencies Create an open banking ecosystem and partner with relevant start-ups to offer an Growing threat from FinTech enhanced value-proposition to customers Use it as an opportunity to create newer business models and revenue streams, to cross-Evolving regulatory landscape sell products to customers of competitor banks How are the banks responding? Banks are focusing on executing transformational programs to embrace digital technologies across back-, mid-, and front-office **Back-office** Core mid-office Market-facing front-office (e.g., procurement, F&A, and HR) (e.g., operations & production) (e.g., sales and marketing) Digital for Efficiency (DfE) Digital for Growth (DfG) Reduce costs Product/service development **senefits** Digital Improve productivity Scaled market penetration Improve quality Faster time-to-market • Streamline & integrate supply chains Enhanced customer engagement Enhance engagement of internal and external stakeholders and experience

Source: Everest Group (2016)



APEX Matrix is a composite index of a range of distinct metrics related to each bank's customer-facing digital investments and business impact

Mobile banking - Snapshot of the collected data

	Features of mobile banking				
Bank	Mobile P2P transfers	Virtual support	Smartwatch support	Biometric security features	Scheduling appointment with bankers
Bank 1	✓	✓	✓	✓	*
Bank 2	×	✓	×	×	✓
Bank 3	✓	×	✓	×	*
Bank 4	✓	✓	✓	✓	*
Bank 5	×	✓	✓	✓	✓

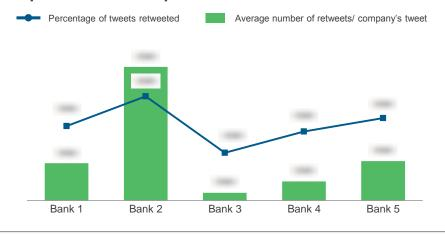
Online banking - Snapshot of the collected data

	Features of online banking			
Bank	Financial tools	Online chat / video conferencing support	Customized credit cards	Investment in robo-advisory
Bank 1	æ	✓	✓	✓
Bank 2	✓	✓	×	se .
Bank 3	×	✓	×	✓
Bank 4	✓	×	×	×
Bank 5	×	✓	×	×

Branch/ATM features – Snapshot of the collected data

	Features of online banking			
Bank	Interactive touch enabled devices	Interactive video teller machine	Deposit image ATM	Cardless cash
Bank 1	×	✓	✓	✓
Bank 2	✓	×	✓	*
Bank 3	×	×	sc	✓
Bank 4	✓	×	se .	✓
Bank 5	✓	✓	×	✓

Adoption score - Snapshot of collected data




Source: Everest Group (2016)



APEX Matrix for digital effectiveness of European retail banks

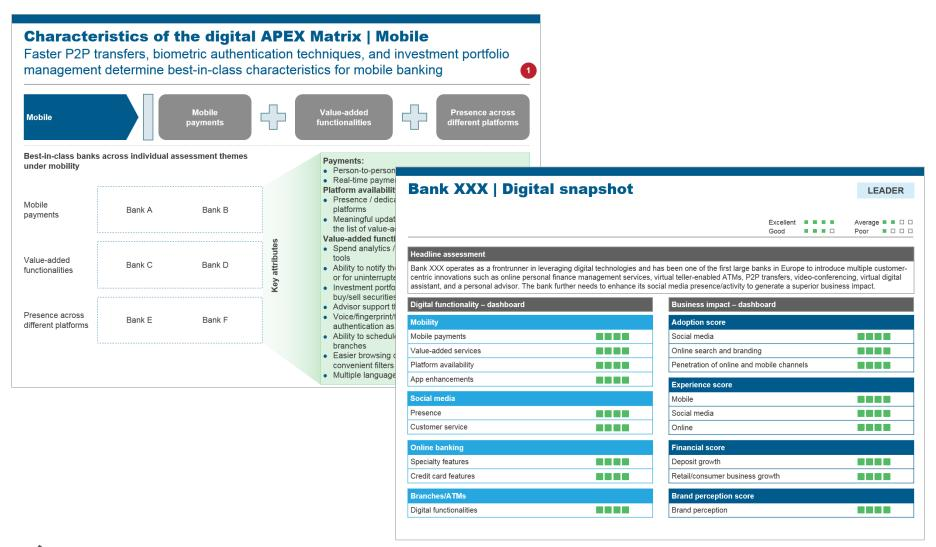
Everest Group's Ability | Performance | Experience (APEX) Matrix for digital effectiveness in European retail banking¹



1 Only publicly-available information (i.e., information from a consumers' lens) has been used for the entire analysis Source: Everest Group (2016)



This report also delves into differentiating attributes of bestin-class banks as well as their relative standings across each of the selected digital technology themes





BFSI ITS research calendar

Published Current

Topic	Release date

IT Applications Outsourcing in Insurance – Service Provider Profiles Compendium – 2015	January 2016
Blockchain in BFSI – Looking Beyond the Hype	March 2016
IT Outsourcing in Banking – Annual Report 2016	June 2016
Digital Effectiveness in U.S. Retail Banking – APEX Matrix™ to Identify the Digital Banking Leaders 2016	June 2016
IT Outsourcing in Banking – Service Provider Landscape with PEAK Matrix™ Assessment 2016	August 2016
IT Outsourcing in Global Capital Markets – Service Provider Landscape with PEAK Matrix™ Assessment 2016	September 2016
Digital Effectiveness in Europe Retail Banking – APEX Matrix™ to Identify the Digital Banking Leaders 2016	September 2016
IT Outsourcing in Capital Markets – Annual Report 2016	Q3 2016
IT Outsourcing in Insurance – Service Provider Landscape with PEAK Matrix™ Assessment 2016	Q3 2016
IT Outsourcing in Insurance – Annual Report 2016	Q3 2016
Analytics in Banking– Service Provider Landscape with PEAK Matrix [™] Assessment 2016	Q4 2016
Mobility in Banking– Service Provider Landscape with PEAK Matrix [™] Assessment 2016	Q4 2016
Mobility in Insurance – Service Provider Landscape with PEAK Matrix [™] Assessment 2016	Q4 2016
Analytics in Insurance – Service Provider Landscape with PEAK Matrix [™] Assessment 2016	Q4 2016



Application & Digital Services research calendar

Topic Release date Application Services – Annual Report 2015: "Agile to DevOps? Not so Fast" July 2015 North America Digital Adoption Survey – How Pervasive is your Digital strategy? August 2015 Digital Services – PEAK Matrix™ Assessment and Profile Compendium 2015 ______ November 2015 European Digital Adoption Survey – Is Your Digital Strategy Plateauing? December 2015 BFSI Digital Adoption Trends – The Investment Enigma for BFSI Enterprises: Where to Invest? March 2016 SaaS Implementation Services – Market Trends and PEAK Matrix™ Assessment & Profiles Compendium March 2016 Healthcare & Life Sciences Digital Adoption Trends – Digital Adoption Driven by Consumerization of Healthcare **April 2016** Application Services – Annual Report 2016: "No DevOps No Digital" May 2016 Independent Testing Services – Market update and PEAK Matrix™ Assessment & Profile Compendium 2016 June 2016 IoT Services – Market update and PEAK Matrix™ Assessment & Profile Compendium 2016 Q3 2016 Digital Services – Market update and PEAK Matrix™ Assessment & Profile Compendium 2016 Q3 2016



Published

Current

Additional research references

The following documents are recommended for additional insight into the topic covered in this report. The recommended documents either provide additional details on the topic or complementary content that may be of interest.

- 1. IT Outsourcing in Global Banking Service Provider Landscape with PEAK Matrix™ Assessment 2016 and Profiles Compendium (EGR-2016-11-R-1848); 2016. This report provides a comprehensive assessment of the service provider landscape in AO services for banking and maps the providers on Everest Group's PEAK Matrix. It also benchmarks the scale, scope, domain investments, buyer satisfaction, and delivery footprint of each provider's banking AO practice. Finally, the 2016 banking AO PEAK Matrix analysis focuses on identifying the "Star Performers," providers with the strongest forward movement over time in terms of market success and capability advancements
- 2. Digital Effectiveness in U.S. Retail Banking APEX Matrix™ to Identify the Digital Banking Leaders 2016 (EGR-2016-11-R-1810); 2016. In this report, 26 large U.S. retail banks are mapped on Everest Group's Ability | Performance | Experience (APEX) Matrix, which is a composite index of a range of distinct metrics related to each bank's customer-facing digital investments and the associated business impact. The analysis helps to identify characteristics of leading banks on individual themes assessed on Everest Group's APEX Matrix for digital effectiveness in retail banking
- 3. Blockchain in BFSI Looking Beyond the Hype (<u>EGR-2016-11-R-1725</u>); 2016. This report attempts to cut through all the hype surrounding the Blockchain technology and present a fact-based assessment of the state of the market, detailing investments made by participants such as financial services companies, technology companies, and FinTech startups. The report helps to identify the opportunities, challenges, and key success factors for BFSI enterprises looking to leverage the Blockchain technology and the implications for service providers

For more information on this and other research published by Everest Group, please contact us:

Jimit Arora, Partner: Sarah Burnett, Vice President: Ankur Seth, Practice Director: Aaditya Jain, Senior Analyst: Archit Mishra, Senior Analyst: Ronak Doshi, Senior Analyst: jimit.arora@everestgrp.com sarah.burnett@everestgrp.com ankur.seth@everestgrp.com aaditya.jain@everestgrp.com archit.mishra@everestgrp.com ronak.doshi@everestgrp.com



Website: www.everestgrp.com | Phone: +1-214-451-3000 | Email: info@everestgrp.com





About Everest Group

Everest Group is a consulting and research firm focused on strategic IT, business services, and sourcing. We are trusted advisors to senior executives of leading enterprises, providers, and investors. Our firm helps clients improve operational and financial performance through a hands-on process that supports them in making well-informed decisions that deliver high-impact results and achieve sustained value. Our insight and guidance empowers clients to improve organizational efficiency, effectiveness, agility, and responsiveness. What sets Everest Group apart is the integration of deep sourcing knowledge, problemsolving skills and original research. Details and in-depth content are available at www.everestgrp.com and research.everestgrp.com.

Dallas (Headquarters)

info@everestgrp.com +1-214-451-3000

New York

info@everestgrp.com +1-646-805-4000

Toronto

canada@everestgrp.com +1-647-557-3475

London

unitedkingdom@everestgrp.com +44-207-129-1318

Delhi

india@everestgrp.com +91-124-284-1000

Stay connected

Websites



www.everestgrp.com research.everestgrp.com

Twitter



@EverestGroup

Blog

www.sherpasinblueshirts.com