

IT Outsourcing in European Banking and Capital Markets – Service Provider Landscape with PEAK Matrix[™] Assessment 2015

Banking, Financial Services, and Insurance (BFSI) IT Outsourcing Market Report: November 2015 – Preview Deck

Copyright © 2015, Everest Global, Inc. EGR-2015-11-PD-1606

Our research offerings for global services

► Market Vista[™]

Global services tracking across functions, sourcing models, locations, and service providers – industry tracking reports also available

▶ BFSI¹ Information Technology
 ▶ PricePoint[™]
 ▶ BFSI¹ Business Process
 ▶ Finance & Accounting
 ▶ Healthcare & Life Sciences
 ▶ Procurement
 ▶ Application & Digital
 ▶ Human Resources
 ▶ Cloud & Infrastructure
 ▶ Recruitment Process
 ▶ Global Sourcing
 ▶ Contact Center
 ▶ Transaction Intelligence

Custom research capabilities

- Benchmarking | Pricing, delivery model, skill portfolio
- Peer analysis | Scope, sourcing models, locations
- Locations | Cost, skills, sustainability, portfolio
 plus a tracking tool
- Tracking services | Service providers, locations, risk
- Other | Market intelligence, service provider capabilities, technologies, contract assessment

Subscription information

- The full report is included in the following subscription(s)
 BFSI ITO
- In addition to published research, a subscription may include analyst inquiry, data cuts, and other services
- If you want to learn whether your organization has a subscription agreement or request information on pricing and subscription options, please contact us



Corporate Headquarters Office: +1-214-451-3000 info@everestgrp.com



European Headquarters Office: +44-207-129-1318 unitedkingdom@everestgrp.com

1 Banking, financial services, and insurance



Background and scope of the research (page 1 of 2)

Background of the research

Globally, BFSI is the largest vertical constituting 22-26% of the total share in ITO spending. Europe remained the largest source geography in terms of number of BFSI IT outsourcing transactions in 2014 with 54% of transactions sourced from this region

The European banking and capital markets industry is undergoing an evolution. Despite positive outlook in Europe, BFS firms are still holding onto a recession mentality as they continue to operate in an uncertain regulatory environment. Firms have cost reduction and efficiency improvement on top of their agenda. Demand for AO services is the highest in UK and is on the rise in Nordics and few parts of Continental Europe. Firms are moving towards digitization which constitutes majority of their IT investments. Service provider landscape in Europe has been dominated by large-sized providers and is witnessing an emergence of mid-sized regional players with expertise in niche segments. Service providers in Europe are investing in increasing their delivery footprint in the region and building portfolio of offerings in areas such as risk & regulatory compliance, payments, mobility, big data, social media, and cloud. In order to succeed in the market, it is essential for service providers to understand specific challenges in the market environment as well as buyers' preferences and devise an effective approach

In this research:

- We analyzed current trends and the future outlook for large, multi-year application outsourcing relationships for the European banking and capital markets sector. We focus on:
 - Banking and capital markets ITO market overview (focus on Europe); market trends and activity for large AO relationships in European banks and capital markets firms
- We assessed 20 banking AO service providers and 18 capital markets AO providers in Europe for their capabilities in
 providing these services in the region. The focus is on:
 - European banking and capital markets AO service provider landscape
 - European banking and capital markets AO PEAK Matrix characteristics



Background and scope of the research (page 2 of 2)

Scope of the research

- Industry
 - Banking: Retail banking, wholesale banking, credit cards, loans, and mortgages
 - Capital markets: Investment banking, asset management, custody and funds administration, and brokerage services
- Services: Large (TCV > US\$25 million), multi-year (>3 years), and annuity-based application outsourcing
- Geography: Europe
- Sourcing model: Third-party AO transactions; excludes shared services or Global In-house Centers (GICs)
- Service providers assessed







Copyright © 2015, Everest Global, Inc. EGR-2015-11-PD-1606

Table of contents (page 1 of 2)

Торіс	P	Page no.
Background and methodology		
Summary of key messages		
Summary of key messages		
Implications for key stakeholders		
Section I: Banking and capital market	s ITO Overview	
Global IT outsourcing market size and vertical split		
BFSI markets transactions split by geography		
Banking and capital markets IT market split		
AO transaction trends in Europe for b	anking and capital markets	
Section II: Europe banking and capita	I markets AO service provider landscape	28
• Summary dashboard: Delivery capab	ility assessment of providers for large banking AO relationships	s in
Europe		33
• Summary dashboard: Delivery capab	ility assessment of providers for large capital markets AO	
relationships in Europe		
Everest Group PEAK Matrix for large banking AO relationships in Europe		
Everest Group PEAK Matrix for large capital markets AO relationships in Europe		
Star Performers		
Everest Group	Copyright © 2015, Everest Global, Inc. EGR-2015-11-PD-1606	5

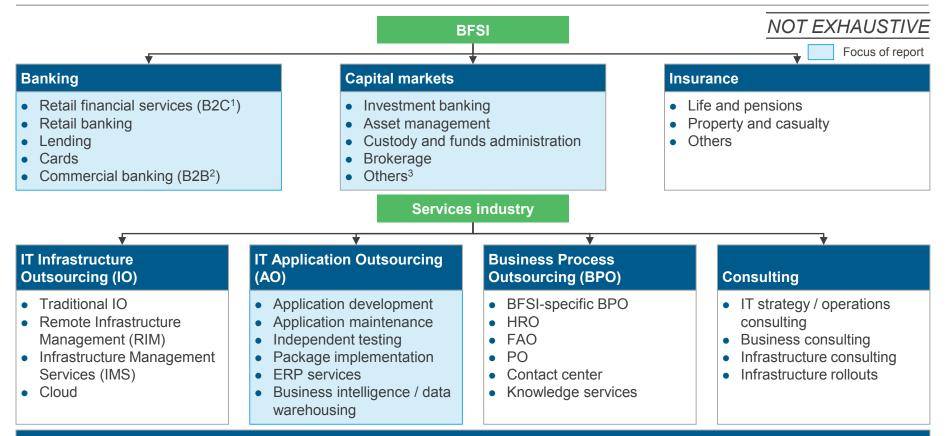


Table of contents (page 2 of 2)

Торіс	Page no.
Section III: Europe banking and capital markets AO PEAK Matrix characteristics	42
Key domain investments by service providers	
Delivery footprint	
Key characteristics of service providers on the PEAK Matrix	
Market share and scope characteristics of service providers on the PEAK Matrix	
Emerging themes	
Appendix	
Glossary of terms	
BFSI ITO research calendar	
References	



This Everest Group report examines the service provider landscape for large annuity contracts in banking and capital markets industry in Europe



Digital Services

Services in next-generation technologies leveraged by enterprises to enable transformation including social, mobility, analytics, cloud, and others (artificial intelligence, robotics process automation, internet of things, machine-to-machine, etc.)

1 Business-to-consumer relationships

2 Business-to-business relationships

3 Includes other capital markets functions such as structured finance, treasury, FX, and horizontal functions including risk management



Copyright © 2015, Everest Global, Inc. EGR-2015-11-PD-1606

This report is a part of the Everest Group's series of reports focused on ITO in BFSI in 2015


IT Outsourcing in BFSI – Annual Report



Each report provides:

- An overview of the application services market for the BFSI verticals, capturing key trends in market size, growth, drivers and inhibitors, adoption trends, regional/functional break-outs of the market, emerging themes, key areas of investment, and implications
- Key movements in volumes/values of AO transactions, evolving trends, market dynamics, and emerging priorities of buyers in the last 12 months

IT Outsourcing in BFSI – Service Provider Landscape



Each report provides:

- Assessment of service provider landscape in AO services and mapping of providers on Everest Group's PEAK Matrix – as Leaders, Major Contenders, and Aspirants
- Benchmarking scale, scope, domain investments, and delivery footprint of each provider's BFSI-AO practice along with comparative evaluation of their BFSI-AO capabilities
- The 2015 BFSI-AO PEAK analyses focus on identifying the "Star Performers", i.e., providers with strongest forward movement over time – both in terms of market success and capability advancements

BFSI ITO – Service Provider Profile Compendium



- Capability profiles of service providers capturing their AO services experience in specific subverticals. Each service provider profile includes:
- Service provider overview details of AO services capabilities, key investments, proprietary solutions, and technological expertise
- Functional / Line of Business (LoB) focus
- Transactions overview for application services offerings and delivery footprint

Enterprise Digital Effectiveness with APEX Matrix



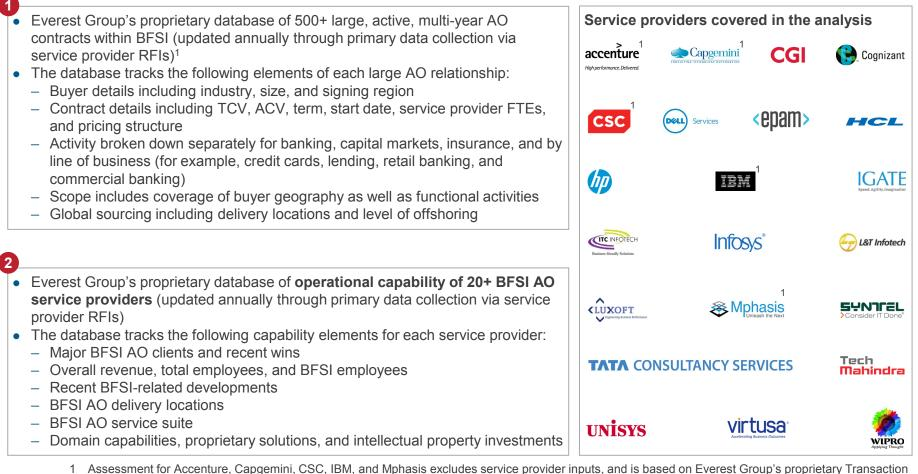
Everest Group

Two reports as part of an "open source" evaluation of the digital effectiveness of the largest retail banks in UK and the U.S. and mapping them on Everest Group's APEX Matrix – as Leaders, Optimizers, Innovators, and Aspirants

- Global Banking
- Global Capital Markets
- Global Insurance
- Global Banking
- Global Capital Markets
- Global Insurance
- Banking and Capital Markets (BCM) in Europe
- Insurance in Europe
- Mobility in BCM
- Mobility in Insurance
- Analytics in BCM
- Analytics in Insurance
- Risk and regulatory compliance in BCM
- Global Banking
- Global Capital Markets
- Global Insurance

APEX Matrix for Digital in the U.S. retail banks
APEX Matrix for Digital in UK retail banks

Everest Group's BFSI research is based on two key sources of proprietary information



Intelligence (TI) database, service provider public disclosures, and Everest Group's interactions with banking buyers

Note: We continuously monitor market developments and track additional service providers beyond those included in the analysis

Confidentiality: Everest Group takes its confidentiality pledge very seriously. Any information, that is contract-specific, will be presented back to the industry only in an aggregated fashion



Overview and abbreviated summary of key messages

This report provides an analysis of the capabilities of 20 leading banking AO service providers and 18 leading capital markets AO service providers, specific to European market. These providers are mapped on Everest Group Performance | Experience | Ability | Knowledge (PEAK) Matrix, which is a composite index of a range of distinct metrics related to each provider's capability and market success. The report provides landscape of service providers for banking and capital markets AO in Europe and assesses service providers on a number of capability-related dimensions

Some of the findings in this report, among others, are:

European banking and capital markets AO service provider landscape

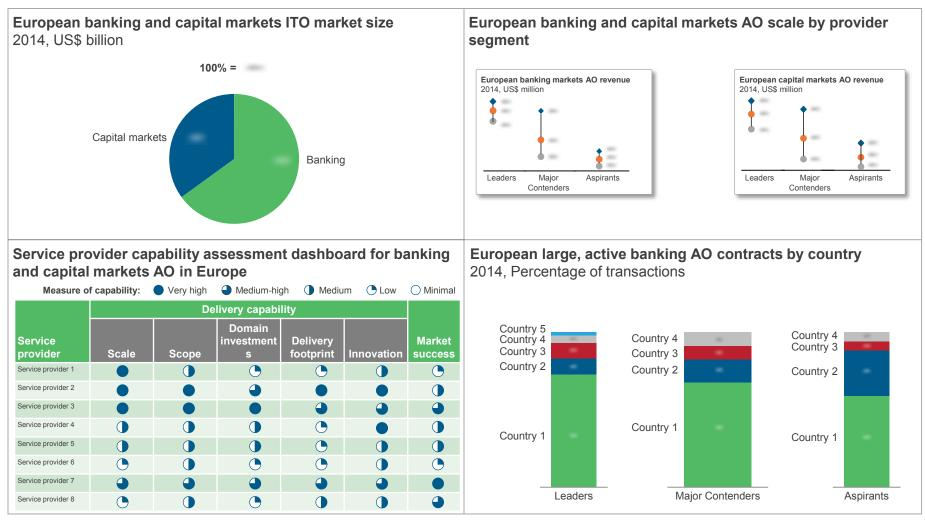
- Europe is a major geography for BFS IT outsourcing services after North America, with about 37% of the overall global IT services demand (in USD terms) coming from this region
- Home to some of the largest global banks and capital markets institutions, Europe is burdened with changing regulations and weak macroeconomic situations especially in the Eurozone countries
- Diverse culture (United Kingdom, Nordics, Benelux, Continental Europe, Eastern Europe, and Russia) makes it a unique market with high demand for IT resources with language proficiency
- UK and Nordics (Denmark, Finland, Norway, and Sweden) accounted for a significant share of all BFS AO deals announced in the European region
- Capital markets buyers dominated between 2010-2014 with high TCV deals in Europe as compared to their banking counterparts

PEAK Matrix characteristics

- Analysis of the service provider landscape for banking and capital markets AO leveraging the Everest Group's PEAK Matrix reveals three distinct categories of service providers: Leaders, Major Contenders, and Aspirants
- Leaders account for 68% of the overall European banking AO market and 58% of the overall European capital markets AO market in terms of active ACV
- Banking Leaders and Major Contenders have high focus on UK and Continental Europe while Aspirants have a more balanced regional focus with more than one-third of their transactions originating from Russia and Nordics
- Capital markets Leaders and Major Contenders source more than two-third of their transactions from UK
- Fixed price remains the primary pricing model in all categories; Output-based pricing is most common among the Major Contenders



This study offers a deep dive into key aspects of the banking and capital markets AO service provider landscape in Europe; below are three charts to illustrate the depth of the report



Source: Everest Group (2015)



BFSI ITO research calendar (page 1 of 2)

Topic

RESEARCH

Published

Current

Release date

IT Outsourcing in Capital Markets – Service Provider Profile Compendium 2014		January 2015
IT Outsourcing (ITO) in Insurance – Service Provider Profile Compendium 2014		February 2015
Demand Trends in Mid-Tier and Super-regional Banks in the United States		April 2015
IT Outsourcing in Banking – Service Provider Landscape with PEAK Matrix [™] Assessment 2015		June 2015
IT Outsourcing in Banking – Annual Report 2015: Riding the Digital Wave		June 2015
Enterprise digital effectiveness – APEX Matrix for digital in U.S. retail banks 2015		July 2015
Enterprise digital effectiveness – APEX Matrix for digital in UK retail banks 2015		July 2015
IT Outsourcing in Global Capital Markets – Annual Report 2015		August 2015
IT Outsourcing in Global Capital Markets – Service	e Provider Landscape with PEAK Matrix [™] Assessment 2015	September 2015
IT Outsourcing in Global Banking – Service Provider Profile Compendium 2015		September 2015
IT Applications Outsourcing in Capital Markets - Se	ervice Provider Profiles Compendium – 2015	September 2015
IT Outsourcing in Banking and Capital Markets in I	Europe – SPL with PEAK Matrix [™] Assessment 2015	November 2015
IT Outsourcing in Global Insurance – Annual Report 2015		Q4 2015
IT Outsourcing in Global Insurance – Service Provider Landscape with PEAK Matrix [™] Assessment 2015		Q4 2015
IT Applications Outsourcing in Insurance - Service Provider Profiles Compendium – 2015		Q4 2015
Everest Group	Copyright © 2015, Everest Global, Inc. EGR-2015-11-PD-1606	12

BFSI ITO research calendar (page 2 of 2)

 Published
 Current

 Topic
 Release date

 IT Outsourcing in Insurance in Europe – Service Provider Landscape with PEAK Matrix™ Assessment 2015
 Q4 2015

 Mobility in Global Banking and Capital Markets – Service Provider Landscape with PEAK Matrix™ Assessment 2015
 Q4 2015

 Analytics in Global Banking and Capital Markets – Service Provider Landscape with PEAK Matrix™ Assessment 2015
 Q4 2015

 Social media adoption trends in insurance sector
 Q4 2015

 Mobility in Global Insurance – Service Provider Landscape with PEAK Matrix™ Assessment 2015
 Q4 2015

 Analytics in Global Insurance – Service Provider Landscape with PEAK Matrix™ Assessment 2015
 Q4 2015

 Analytics in Global Insurance - Service Provider Landscape with PEAK Matrix™ Assessment 2015
 Q4 2015

 Analytics in Global Insurance - Service Provider Landscape with PEAK Matrix™ Assessment 2015
 Q4 2015

 Analytics in Global Insurance - Service Provider Landscape with PEAK Matrix™ Assessment 2015
 Q4 2015

 Payments trends in Global banking, capital markets, and insurance sector
 Q4 2015



Additional research references

The following documents are recommended for additional insight into the topic covered in this report. The recommended documents either provide additional details on the topic or complementary content that may be of interest.

- IT Outsourcing in Global Banking Service Provider Landscape with PEAK Matrix Assessment 2015: Rise of the Challengers (<u>EGR-2015-11-R-1479</u>); 2015. This report provides a comprehensive assessment of the service provider landscape in AO services for banking and maps the providers on Everest Group's PEAK Matrix. It also benchmarks the scale, scope, domain investments, buyer satisfaction, and delivery footprint of each provider's banking AO practice. Finally, the 2015 banking AO PEAK analysis focuses on identifying the "Star Performers," providers with the strongest forward movement over time in terms of market success and capability advancements
- 2. IT Outsourcing in Global Capital Markets Service Provider Landscape with PEAK Matrix Assessment 2015: A Crowded Marketplace (EGR-2015-11-R-1521); 2015. This report provides a comprehensive assessment of the service provider landscape in AO services for capital markets and maps the providers on Everest Group's PEAK Matrix. It also benchmarks the scale, scope, domain investments, buyer satisfaction, and delivery footprint of each provider's banking AO practice. Finally, the 2015 banking AO PEAK analysis focuses on identifying the "Star Performers," providers with the strongest forward movement over time in terms of market success and capability advancements
- 3. IT Outsourcing in Banking Annual Report 2015: Riding the Digital Wave (EGR-2015-11-R-1496); 2015. This report provides an overview of the Application Outsourcing (AO) market for the banking industry, through an in-depth analysis of large-sized AO contracts (i.e., contracts over US\$25 million in TCV and over three years in duration). The report analyzes key trends in market size & growth, demand drivers, adoption & scope trends, emerging priorities of buyers, key investment themes, and future outlook for 2015 with regards to such large banking AO deals

For more information on this and other research published by Everest Group, please contact us:

Sarah Burnett, Vice President: Jimit Arora, Vice President: Ankur Seth, Practice Director Aaditya Jain, Senior Analyst: Archit Mishra, Senior Analyst Ronak Doshi, Senior Analyst sarah.burnett@everestgrp.com jimit.arora@everestgrp.com ankur.seth@everestgrp.com aaditya.jain@everestgrp.com archit.mishra@everestgrp.com ronak.doshi@everestgrp.com

Website: www.everestgrp.com | Phone: +1-214-451-3000 | Email: info@everestgrp.com



Copyright © 2015, Everest Global, Inc. EGR-2015-11-PD-1606



From **insight** to *action*.



Everest Group is a consulting and research firm focused on strategic IT, business services, and sourcing. We are trusted advisors to senior executives of leading enterprises, providers, and investors. Our firm helps clients improve operational and financial performance through a hands-on process that supports them in making well-informed decisions that deliver high-impact results and achieve sustained value. Our insight and guidance empowers clients to improve organizational efficiency, effectiveness, agility, and responsiveness. What sets Everest Group apart is the integration of deep sourcing knowledge, problem-solving skills and original research. Details and in-depth content are available at www.everestgrp.com and research.everestgrp.com.

Dallas (Headquarters) info@everestgrp.com +1-214-451-3000

New York info@everestgrp.com +1-646-805-4000

Toronto canada@everestgrp.com +1-647-557-3475

London unitedkingdom@everestgrp.com +44-207-129-1318

Delhi india@everestgrp.com +91-124-284-1000

Stay connected

Websites

www.everestgrp.com research.everestgrp.com



Blog

SHERPAS IN BLUE SHIRTS

www.sherpasinblueshirts.com