

Insurance BPO – Annual Report 2015: RPA and Analytics Powering the Next Wave of BPO Expansion

Banking, Financial Services, and Insurance (BFSI) Outsourcing Annual Report: October 2015 – Preview Deck

Our research offerings for global services

▶ Market Vista[™]

Global services tracking across functions, sourcing models, locations, and service providers – industry tracking reports also available

▶ BFSI¹ Information Technology

▶ PricePoint™

▶ BFSI¹ Business Process

► Finance & Accounting

Healthcare & Life Sciences

Procurement

► Application & Digital

▶ Human Resources

Cloud & Infrastructure

▶ Recruitment Process

Global Sourcing

▶ Contact Center

▶ Locations Insider[™]

► Transaction Intelligence

Custom research capabilities

Benchmarking | Pricing, delivery model, skill portfolio

Peer analysis | Scope, sourcing models, locations

Locations | Cost, skills, sustainability, portfolio
 plus a tracking tool

• Tracking services | Service providers, locations, risk

 Other | Market intelligence, service provider capabilities, technologies, contract assessment

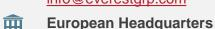
Subscription information

- The full report is included in the following subscription(s)
 - BFSI BPO
- In addition to published research, a subscription may include analyst inquiry, data cuts, and other services
- If you want to learn whether your organization has a subscription agreement or request information on pricing and subscription options, please contact us



Corporate Headquarters
Office: +1-214-451-3000

info@everestgrp.com





Office: +44-207-129-1318

unitedkingdom@everestgrp.com

1 Banking, financial services, and insurance



Table of contents (page 1 of 2)

Topic	Page no.
Introduction and methodology	6
Executive summary of the report	
Section I: State of the market	
Summary	
Size of insurance BPO	
Insurance BPO contracts signed	
BPO adoption by geography	
BPO adoption by size of insurance companies	
Key growth drivers of insurance BPO market in future	
Section II: L&P insurance BPO trends	35
Summary	
Size and term of contracts	
Adoption by processes within L&P insurance BPO	
Inclusion of judgment-intensive work	40
Technology solutions	41
Shoring mix	
Pricing structure	44
Section III: P&C insurance BPO trends	45
• Summary	
Size and term of contracts	
Adoption by processes within L&P insurance BPO	49



Table of contents (page 2 of 2)

Topic	Page no.
Section III: P&C insurance BPO trends (continued)	
Inclusion of judgement-intensive work	50
Technology solutions	51
Shoring mix	52
Pricing structure	54
Commercial lines of business	55
Section IV: Reinsurance BPO market	58
BPO adoption in reinsurance	59
Adoption across reinsurance methods	60
Adoption across processes	61
Section V: Service provider landscape	62
• Summary	
Market shares over time	
Market shares by L&P and P&C	68
Everest Group PEAK Matrix – 2015 L&P insurance BPO market positions	69
Everest Group PEAK Matrix – 2015 P&C insurance BPO market positions	
Appendix	72
Industry definitions	
Glossary of key terms	
BFSI BPO research calendar	
References	78



Overview and abbreviated summary of key messages (page 1 of 2)

The global insurance BPO market has grown steadily over the last three years to reach ~US\$2.9 billion. While L&P segment accounts for the larger share of the market, P&C segment is growing at a faster pace, with more new signings over the last two years. Growth in the next two years is expected to be driven by increasing adoption within the small- and mid-sized buyer segments and higher inclusion of judgment-intensive processes.

With commoditization of labor arbitrage, two key value levers have emerged – automation and analytics. Increasing adoption of automation, along with higher adoption of platform-based solutions, within insurance contracts is reducing the FTE-intensive play in transaction-based processes such as claims processing. With increasing inclusion of judgment-intensive processes, expertise in analytics is the key differentiator. Traditional pricing models, such as FTE-based and fixed-fee, are increasingly being replaced by outcome-based pricing models.

With increasing adoption, impact of technology, and evolving pricing models, insurance BPO is expected to evolve rapidly in terms of scale, scope, and cost efficiency.

Some of the findings in this report, among others, are:

State of the market

- The insurance BPO market has grown at a healthy CAGR of ~12% over last two years. Property and Casualty (P&C) insurance BPO has registered a CAGR of ~22%, which is more than three times that of Life and Pensions (L&P) insurance BPO at ~7%
- United Kingdom continues to dominate the L&P insurance BPO, while North America dominates the P&C
 market and continues to lead the insurance BPO adoption. Under-penetrated markets such as Asia Pacific
 and Continental Europe are expected to witness increased adoption and catalyze the growth in mid- to
 long-term future
- With commoditization of labor arbitrage, two key value levers have emerged automation and analytics
 - Increasing adoption of automation, along with higher adoption of platform-based solutions, within insurance contracts is reducing the FTE-intensive play in transaction-based processes such as claims processing
 - With increasing inclusion of judgment-intensive processes, expertise in analytics (beyond just operational one) is the key differentiator



Overview and abbreviated summary of key messages (page 2 of 2)

L&P insurance BPO trends

- While average size of contracts increased in 2014, average term remained almost constant. Increase in average size is due to higher inclusion of judgment-intensive work such as analytics support in the contracts
- Due to prominent presence of closed books, platform-based solutions, and leverage of Robotics Process Automation (RPA) will have increasing role to play in United Kingdom

P&C insurance BPO trends

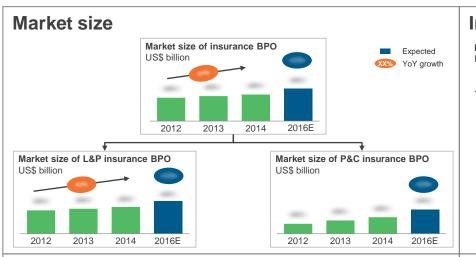
- Offshoring is very high in P&C insurance BPO, as compared to the L&P segment. Almost 90% of the total FTEs are based out of offshore and nearshore locations
- Outsourcing of PDBA¹ and new business management processes, in P&C insurance BPO, is gaining traction. Together, these processes accounted for 25% FTEs in contracts signed in 2014

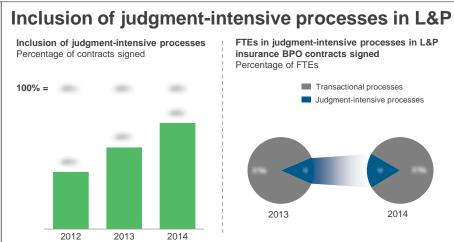
Service provider landscape

- Top three service providers in insurance BPO continue to have more than 50% of market share by revenue
- The L&P insurance BPO market continues to be dominated by two service providers Capita and TCS. Together, they have a market share of 58%
- Led by Xchanging and EXL, the P&C insurance BPO market is relatively more competitive

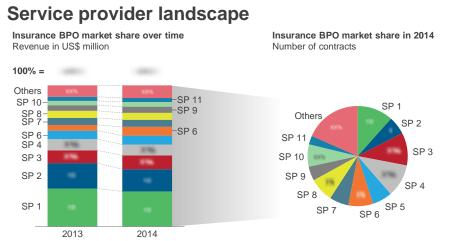


This study offers four distinct chapters providing a deep dive into key aspects of the capital markets BPO service provider landscape; below are four charts to illustrate the depth of the report





Technology solutions in P&C insurance BPO Technology solutions across P&C Technology solutions across buyer size insurance BPO for P&C BPO Percentage of contracts signed Percentage of total active contracts 100% = Solution 1 Solution 2 Solution 3 Large Solution 3 Medium Solution 2 Small Solution 1 2012 2013 2014



Note: SP – Service Provider Source: Everest Group (2015)



BFSI BPO research calendar

	Published Current
Торіс	Release date
Mortgage BPO State of Market Report 2015 – Curve of Time to Meet Mortgage Again?	May 2015
Commercial Insurance BPO - Rise of Specialty Lines	May 2015
Home Equity Loans - The Next Frontier in Mortgage BPO?	May 2015
Mortgage BPO – Service Provider Landscape with PEAK™ Matrix Assessment 2015	May 2015
Banking Business Process Outsourcing in Europe - Poised for Primetime	May 2015
Banking BPO Annual Report 2015 – Heavy on Technology, Low on People – Future of Banking BPO	June 2015
Technology in BPS – Service Provider Profile Compendium 2015	June 2015
Capital Markets BPO – Service Provider Landscape with PEAK Matrix™ Assessment 2015	July 2015
Technology in Business Process Services (BPS) – The Pecking Order	August 2015
Capital Markets BPO Annual Report 2015 – Technology and analytics helping banks manage risk and compliance	e August 2015
Banking BPO – Service Provider Landscape with PEAK Matrix TM Assessment 2015	August 2015
P&C Insurance BPO – Service Provider Landscape with PEAK Matrix Assessment 2015	September 2015
L&P Insurance BPO – Service Provider Landscape with PEAK Matrix Assessment 2015	September 2015
Practitioner Perspectives - Simen Munter and Pankajam Sridevi, ANZ Global Hubs Leadership Interview	September 2015
Insurance BPO – Annual Report 2015: RPA and Analytics Powering the Next Wave of BPO Expansion	October 2015
Banking BPO – Service Provider Profile Compendium 2015	Q4 2015
Capital Markets BPO – Service Provider Profile Compendium 2015	Q4 2015
L&P Insurance BPO – Service Provider Profile Compendium 2015	Q4 2015
P&C Insurance BPO – Service Provider Profile Compendium 2015	Q4 2015



Additional BFSI BPO research references

The following documents are recommended for additional insight on the topic covered in this report. The recommended documents either provide additional details on the topic or complementary content that may be of interest:

- 1. Life and Pensions Insurance BPO Service Provider Landscape with PEAK Matrix™ Assessment 2015 (<u>EGR-2015-11-R-1585</u>); 2015. This report uses Everest Group's proprietary PEAK Matrix to assess and rate service providers for life and pensions insurance BPO on their market success and various dimensions of their delivery capabilities. It also highlights the key emerging trends in the L&P insurance BPO market and the key implications for buyers and service providers
- 2. Property and Casualty Insurance BPO Service Provider Landscape with PEAK MatrixTM Assessment 2015 (<u>EGR-2015-11-R-1543</u>); 2015. This report uses Everest Group's proprietary PEAK Matrix to assess and rate service providers for property and casualty insurance BPO on their market success and various dimensions of their delivery capabilities. It also highlights the key emerging trends in the P&C insurance BPO market and the key implications for buyers and service providers
- 3. Commercial Insurance BPO Rise of specialty Lines (EGR-2015-11-R-1443); 2015. This report assists key stakeholders (buyers, service providers, and technology providers) in understanding the changing dynamics of the Insurance BPO market and emergence of specialty lines. It also helps them identify the recent trends and future outlook. This report covers trend of BPO adoption in commercial insurance, drivers for the growth of adoption, variation of adoption across various models, key characteristics of specialty insurance buyer and contracts along with role of automation in commercial insurance BPO
- **4.** Insurance BPO Service Provider Profile Compendium (<u>EGR-2015-11-R-1375</u>); 2015. This report provides accurate, comprehensive, and fact-based snapshots of 20 service providers in the market. Each five page service provider profile provides a comprehensive picture of that provider's service suite, scale of operations, technology solutions, and delivery locations; along with Everest Group's assessment of the provider

For more information on this and other research published by Everest Group, please contact us:

Rajesh Ranjan, Partner: Anupam Jain, Practice Director: Saurabh Verma, Senior Analyst: FS BPO Team: rajesh.ranjan@everestgrp.com anupam.jain@everestgrp.com saurabh.verma@everestgrp.com FSBPOresearch@everestgrp.com

Website: www.everestgrp.com | Phone: +1-214-451-3000 | Email: info@everestgrp.com







About Everest Group

Everest Group is a consulting and research firm focused on strategic IT, business services, and sourcing. We are trusted advisors to senior executives of leading enterprises, providers, and investors. Our firm helps clients improve operational and financial performance through a hands-on process that supports them in making well-informed decisions that deliver high-impact results and achieve sustained value. Our insight and guidance empowers clients to improve organizational efficiency, effectiveness, agility, and responsiveness. What sets Everest Group apart is the integration of deep sourcing knowledge, problemsolving skills and original research. Details and in-depth content are available at www.everestgrp.com and research.everestgrp.com.

Dallas (Headquarters)

info@everestgrp.com +1-214-451-3000

New York

info@everestgrp.com +1-646-805-4000

Toronto

canada@everestgrp.com +1-647-557-3475

London

unitedkingdom@everestgrp.com +44-207-129-1318

Delhi

india@everestgrp.com +91-124-284-1000

Stay connected

Websites



Twitter



@EverestGroup

Blog

www.sherpasinblueshirts.com