

Digital Effectiveness in U.S. Retail Banking – Introducing the APEX Matrix™ to Identify the Digital Banking Leaders

BFSI ITO and Application & Digital Services
Market Report: July 2015 – Preview Deck

Our research offerings for global services

Market Vista™

Global services tracking across functions, sourcing models, locations, and service providers – industry tracking reports also available

- **▶** BFSI¹ Information Technology
- ► BFSI¹ Business Process
- ► Healthcare & Life Sciences
- ► Application & Digital
- ► Cloud & Infrastructure
- **▶** Global Sourcing
- ► Locations InsiderTM

- **▶** PricePoint™
- ► Finance & Accounting
- Procurement
- ► Human Resources
- Recruitment Process
- Contact Center
- ► Transaction Intelligence

Custom research capabilities

- Benchmarking | Pricing, delivery model, skill portfolio
- Peer analysis | Scope, sourcing models, locations
- Locations | Cost, skills, sustainability, portfolio
 plus a tracking tool
- Tracking services | Service providers, locations, risk
- Other | Market intelligence, service provider capabilities, technologies, contract assessment

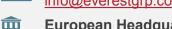
Subscription information

- The full report is included in the following subscription(s)
 - BFSI ITO and Application & Digital Services
- In addition to published research, a subscription may include analyst inquiry, data cuts, and other services
- If you want to learn whether your organization has a subscription agreement or request information on pricing and subscription options, please contact us



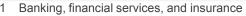
Corporate Headquarters

Office: +1-214-451-3000 info@everestgrp.com





unitedkingdom@everestgrp.com





Background and scope of the research

Background of the research

The rise of the digital consumers, need for cost containment and efficiency, multi-channel integration, and rising threat from non-banking competitors were some of the key challenges faced by banks in 2014. Banks are specifically aligning their technology priorities around digital transformation and are heavily focusing on formulating their go-to-market strategy with customer-centric offerings. Direct channels, such as mobile and internet, have become increasingly important for retail banking. At the same time, there is a growing focus on mobilizing the power of social media networks to engage with next-generation customers, while promoting their brands.

In a highly mature and competitive market that is characterized by low differentiation for products and prices, banks are leveraging digital technology themes in order to keep up with the next-generation consumer base, which prefers to perform daily banking activities on an anytime/anywhere basis.

In this research, we analyze consumer-facing digital functionalities as well as the associated business impact for 14 U.S. retail banks. These banks have been mapped on the Everest Group <u>Ability | Performance | Experience (APEX) Matrix</u>, which is a composite index of a range of distinct metrics related to each bank's customer-facing digital investments and business impact. In this report, we focus on:

- Assessment of the bank's digital functionality on multiple capability-related dimensions
- Characteristics of leading banks on individual themes assessed on the Everest Group APEX Matrix for digital effectiveness in banking

Scope of this report

- Industry: Retail banking
- Geography: United States
- Enterprises: Includes 14 leading U.S. banks, short-listed on the basis of size as well as their focus on retail banking

Sources leveraged: Only **publicly-available information** (i.e., information from a consumers' lens) has been used for the entire analysis in this report

- Google Play and App Store
- Demos / consumer access for mobile apps and online platforms of different retail banks
- Social media platforms Twitter, Facebook, LinkedIn, YouTube, and Google+
- Aggregators/tools Alexa, Likealyzer, SEMRush, SocialBlade, Twitonomy, and XYO
- Company filings and press releases (annual reports, investor presentations, SEC filings, etc.)



Table of contents (page 1 of 2)

| Topic | Page no. |
|--|----------|
| Introduction and Overview | 5 |
| APEX Matrix – Assessing digital effectiveness of U.S. retail banks | 10 |
| Digital framework | 11 |
| Methodology | 12 |
| Snapshot of the collected data | 17 |
| APEX Matrix for digital effectiveness of U.S. retail banks | 27 |
| Characteristics of the APEX Matrix | 28 |
| Key attributes of Leaders | 29 |
| • Outliers | |
| Mobility | 31 |
| Social Media | |
| Online | |
| Branch / ATM features | |
| Adoption score | |
| Experience score | |
| Buyer perception score | |
| Financial score | |



Table of contents (page 2 of 2)

| Topic | Page no. |
|---|----------|
| Snapshot of digital functionality of U.S. retail banks | 39 |
| Bank of America | 40 |
| • BB&T | 41 |
| Capital One | 42 |
| Citibank | 43 |
| Citizens Bank | 44 |
| Fifth Third Bank | 45 |
| • HSBC | |
| JPMorgan Chase & Co. | 47 |
| • PNC | 48 |
| Regions Bank | 49 |
| SunTrust | 50 |
| TD Bank | 51 |
| U.S. Bank | 52 |
| Wells Fargo | 53 |
| Appendix | 54 |
| Glossary of terms | 55 |
| BFSI ITO and Application & Digital Services research calendar | 56 |
| References | 59 |



This report is a part of Everest Group's series of reports focused on ITO in BFSI in 2015


IT Outsourcing in BFSI - Annual Report



Each report provides:

- An overview of the application services market for the BFSI verticals, capturing key trends in market size, growth, drivers & inhibitors, adoption trends, regional/functional break-outs of the market, emerging themes, key areas of investment, and implications
- Key movements in volumes/values of AO transactions, evolving trends, market dynamics, and emerging priorities of buyers in the last 12 months
- Global Banking
- Global Capital Markets
- Global Insurance

IT Outsourcing in BFSI - Service Provider Landscape



Each report provides:

- Assessment of service provider landscape in AO services and mapping of providers on Everest Group's PEAK Matrix – as Leaders, Major Contenders, and Aspirants
- Benchmarking scale, scope, domain investments, and delivery footprint of each provider's BFSI-AO practice along with comparative evaluation of their BFSI-AO capabilities
- The 2015 BFSI-AO PEAK Matrix analyses focus on identifying the "Star Performers", i.e., providers with strongest forward movement over time – both in terms of market success and capability advancements

- Global Banking
- Global Capital Markets
- Global Insurance
- Banking and Capital Markets (BCM) in Europe
- Insurance in Europe
- Mobility in BCM
- Mobility in Insurance
- Analytics in BCM
- Analytics in Insurance
- Risk and regulatory compliance in BCM

BFSI ITO – Service Provider Profile Compendium



Capability profiles of service providers capturing their AO services experience in specific subverticals. Each service provider profile includes:

- Service provider overview details of AO services capabilities, key investments, proprietary solutions, and technological expertise
- Functional / Line of Business (LoB) focus
- Transactions overview for application services offerings and delivery footprint

- Global Banking
- Global Capital Markets
- Global Insurance

Enterprise Digital Effectiveness with APEX Matrix



Two reports as part of an "open source" evaluation of the digital effectiveness of the largest retail banks in United Kingdom and the United States and mapping them on Everest Group's APEX Matrix – as Leaders, Optimizers, Innovators, and Aspirants

- APEX Matrix for Digital in the U.S. retail banks
- APEX Matrix for Digital in UK retail banks



The rise of digital consumers is disrupting existing business models, forcing banks to build innovative distribution infrastructure

Traditional channels Customer engagement model Redefined channels Multichannel Omnichannel Call center Relationship manager

- The advent of seamless multichannel experience and the need to engage with customers at their convenience and through their preferred channels is leading to:
 - Investments in data and analytics across the banking and capital markets value chain to gain unique customer insights and provide differentiated customer experience

Customer analytics and the developing right distribution channels

- Innovation in mobile services and applications to increase customer convenience and engagement
- Social media integration to get useful insights into customers and address their unique needs



Internet

APEX Matrix is a composite index of a range of distinct metrics related to each bank's customer-facing digital investments and business impact

| Mobile b | oanking – Sna | pshot of the c | ollected data | | Online ban | ıking – Snapsh | ot of the collected d | lata |
|--|-------------------------|--------------------------|------------------------|------------------------------|-------------|------------------------|----------------------------------|--|
| | Mobility | | | | Online | | | |
| Bank | Mobile P2P transfers | Biometric identification | Remote deposit capture | Loan/ mortgage support | Bank | Recharge for utilities | Remote expert advisor support | Depth of analytical tools / spend dashboards |
| Bank 1 | ✓ | ✓ | ✓ | ✓ | Bank 1 | ✓ | ✓ | • |
| Bank 2 | × | ✓ | ✓ | ✓ | Bank 2 | ✓ | × | |
| Bank 3 | ✓ | * | ✓ | * | Bank 3 | ✓ | * | • |
| Bank 4 | ✓ | ✓ | ✓ | ✓ | Bank 4 | ✓ | ✓ | |
| Adoptio | n score – Sna | pshot of the c | ollected data | | Financial s | score – Snapsh | ot of collected data | |
| Engagement rate of Facebook Average number of retweets/ company's tweet | | | | - | 1 | Deposit growth | | |
| | | | t | | | Retail banking growth | | |
| | | | - | _ | | | | |
| | | | | | | - | - | |
| | • | | | | - | - | | |
| Ba | ınk 1 Bank | 2 Bank 3 | Bank 4 E | Bank 5 | Bank 1 | Bank 2 | Bank 3 Ba | ank 4 Bank 5 |

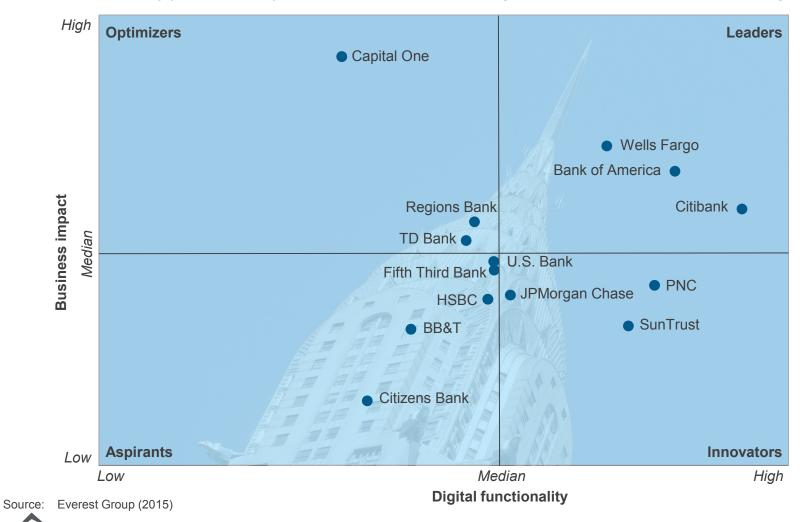
Source: Everest Group (2015)



APEX Matrix for digital effectiveness of U.S. retail banks

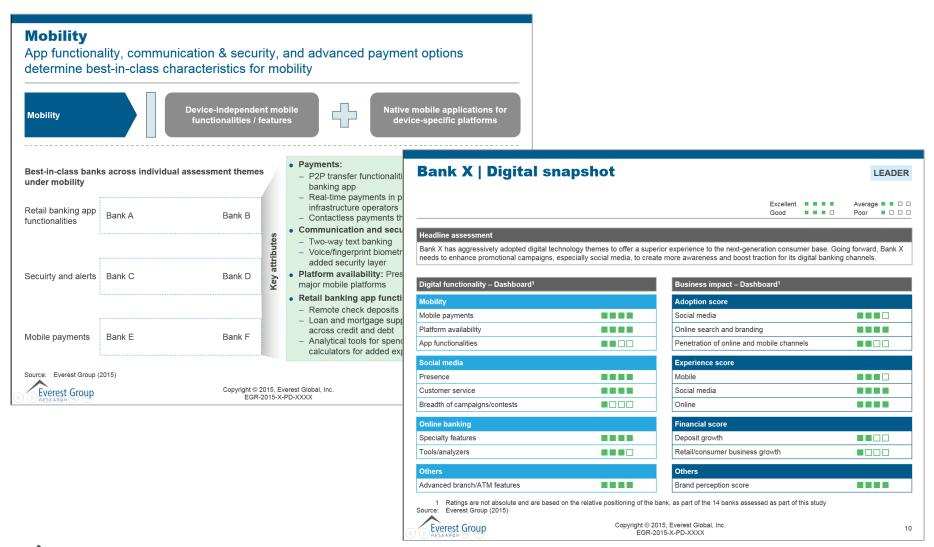
Majority of U.S. banks exhibit a strong correlation in their digital investments and business impact

Everest Group's Ability | Performance | Experience (APEX) Matrix for Digital Effectiveness in U.S. Retail Banking



Everest Group

This report also delves into differentiating attributes of bestin-class banks as well as their relative standings across each of the selected digital technology themes





BFSI ITO research calendar (page 1 of 2)

Published Current Release date Topic IT Outsourcing in Capital Markets – Service Provider Profile Compendium 2014 ______ January 2015 IT Outsourcing (ITO) in Insurance – Service Provider Profile Compendium 2014 — February 2015 Demand Trends in Mid-Tier and Super-regional Banks in the United States ______ April 2015 IT Outsourcing in Banking – Service Provider Landscape with PEAK Matrix Assessment 2015: Rise of the Challengers June 2015 IT Outsourcing in Banking – Annual Report 2015 ______June 2015 Digital Effectiveness in U.S. Retail Banking – Introducing the APEX Matrix™ to Identify the Digital Banking LeadersJuly 2015 Analytics in Banking and Capital Markets - Service Provider Landscape with PEAK Matrix Assessment 2015 Q3 2015 IT Applications Outsourcing in Capital Markets - Service Provider Profiles Compendium – 2015 Q3 2015 IT Outsourcing in Banking and Capital Markets in Europe – Service Provider Landscape with PEAK Matrix Assessment 2015. Q3 2015 IT Outsourcing in Banking – Service Provider Profile Compendium 2015 Q3 2015 IT Outsourcing in Capital Markets – Annual Report 2015 Q3 2015 IT Outsourcing in Capital Markets – Service Provider Landscape with PEAK Matrix Assessment 2015. Q3 2015 IT Outsourcing in Insurance – Annual Report 2015 Q3 2015 Q3 2015 Mobility in Banking and Capital Markets – Service Provider Landscape with PEAK Matrix Assessment 2015...



BFSI ITO research calendar (page 2 of 2)

| | Published Current | | |
|---|-------------------|--|--|
| Topic | Release date | | |
| Mobility in Insurance – Service Provider Landscape with PEAK Matrix Assessment 2015 | Q3 2015 | | |
| Payments trends in Global banking, capital markets, and insurance sector | Q3 2015 | | |
| Social media adoption trends in insurance sector | Q3 2015 | | |
| Analytics in Insurance – Service Provider Landscape with PEAK Matrix Assessment 2015 | Q4 2015 | | |
| Cloud Adoption in Banking and Capital Markets Sector | Q4 2015 | | |
| IT Applications Outsourcing in Insurance – Service Provider Profiles Compendium – 2015 | Q4 2015 | | |
| IT Outsourcing in Insurance – Service Provider Landscape with PEAK Matrix Assessment 2015 | Q4 2015 | | |
| IT Outsourcing in Insurance in Europe – Service Provider Landscape with PEAK Matrix Assessment 2015 | Q4 2015 | | |
| Pricing strategy for IT Service Providers in Banking, Capital Markets, and Insurance Sectors | Q4 2015 | | |
| Risk and regulatory compliance in Banking and Capital Markets - Service Provider Landscape with PEAK Matrix Assessment 2015 | Q4 2015 | | |



Application & Digital Services research calendar

| Topic | Published Current Release date |
|---|--------------------------------|
| Optimizing IT Service Delivery: Technology is the Answer | February 2015 |
| Practitioner Perspectives – Wayne Butterfield Interview | March 2015 |
| Upcoming Contract Renewals – Application Services | March 2015 |
| The Agile Journey: Following Agile to Being Agile | May 2015 |
| Application Services – Annual Report 2015: "Agile to DevOps? Not so Fast" | July 2015 |
| Digital Effectiveness in U.S. Retail Banking – Introducing the APEX Matrix™ to Identify the Digital | al Banking Leaders July 2015 |
| Digital Effectiveness in UK Retail Banking – Introducing the APEX Matrix™ to Identify the Digital | Banking Leaders Q3 2015 |
| Independent Testing Services – PEAK Matrix™ Assessment and Profile Compendium 2015 | Q3 2015 |
| Digital adoption market update | Q3 2015 |
| Digital adoption market update – Europe focused | Q3 2015 |
| Independent testing services market update | Q3 2015 |
| PEAK Matrix – Digital Services | Q3 2015 |
| PEAK Matrix – Independent testing services | Q3 2015 |
| PEAK Matrix – Independent testing services – Europe focused | Q3 2015 |
| PEAK Matrix – SaaS implementation | Q4 2015 |
| SaaS Market Update | Q4 2015 |
| What's Your Mobility Strategy? | Q4 2015 |



Additional research references

The following documents are recommended for additional insight into the topic covered in this report. The recommended documents either provide additional details on the topic or complementary content that may be of interest.

- 1. Demand Trends in Mid-Tier and Super-regional Banks in the United States (EGR-2015-11-R-1436); 2015. This report provides an overview of the varying business priorities of banks in the United States, with a focus on mid-tier and super-regional banks. The report analyses the challenges confronting the U.S. banking sector, business priorities for mid-tier and super-regional banks, unaddressed technology needs of banks in this segment, and key account activities depicting the current service provider relationships and scope
- 2. Regulatory Compliance in Banking and Capital Markets All About Good Data Governance (EGR-2014-11-R-1134); 2014. This report provides an overview of regulatory compliance related IT outsourcing in banking and capital markets. It captures key regulations in this space along with their business, technology, and sourcing implications. The report captures key adoption trends and growth in value/volume of regulatory compliance related transactions, and key regulatory compliance-related investments by service providers. Finally, the report provides insights into evolving trends in the market and implications for buyers and service providers
- 3. Mobile banking Adoption Trends (EGR-2014-11-R-1109); 2014. This report provides an overview of the global mobile banking and payments market, including mobile payment transaction volume, number of users, and degree of investments in mobility. It also includes region-wise adoption trends in mobile banking and payments across North America, Europe, Middle East & Africa, Asia Pacific, and Latin America along with an in-depth analysis of the mobile banking apps launched by the top American, European, and APAC banks

For more information on this and other research published by Everest Group, please contact us:

Jimit Arora, Vice President: Archit Mishra, Senior Analyst: Ronak Doshi, Senior Analyst: Aaditya Jain, Senior Analyst: jimit.arora@everestgrp.com archit.mishra@everestgrp.com ronak.doshi@everestgrp.com aaditya.jain@everestgrp.com



Website: www.everestgrp.com | Phone: +1-214-451-3000 | Email: info@everestgrp.com





About Everest Group

Everest Group is a consulting and research firm focused on strategic IT, business services, and sourcing. We are trusted advisors to senior executives of leading enterprises, providers, and investors. Our firm helps clients improve operational and financial performance through a hands-on process that supports them in making well-informed decisions that deliver high-impact results and achieve sustained value. Our insight and guidance empowers clients to improve organizational efficiency, effectiveness, agility and responsiveness. What sets Everest Group apart is the integration of deep sourcing knowledge, problemsolving skills and original research. Details and in-depth content are available at www.everestgrp.com and research.everestgrp.com.

Dallas (Headquarters)

info@everestgrp.com +1-214-451-3000

New York

info@everestgrp.com +1-646-805-4000

Toronto

canada@everestgrp.com +1-647-557-3475

London


unitedkingdom@everestgrp.com +44-207-129-1318

Delhi

india@everestgrp.com +91-124-284-1000

Stay connected

Websites



Twitter



@EverestGroup

Blog

www.sherpasinblueshirts.com