

Global Services Trends in Q4 2013

October-December 2013 Market VistaTM: Industry Trends – Preview Deck

MARKET VISTATM

Our research offerings for global services

Subscription information

- The full report is included in the following subscription(s)
 - Market VistaTM
- In addition to published research, a subscription may include analyst inquiry, data cuts, and other services
- If you want to learn whether your organization has a subscription agreement or request information on pricing and subscription options, please contact us:

Corporate Headquarters

Office: +1-214-451-3000 info@everestgrp.com

European Headquarters

Office: +44-207-129-1318 unitedkingdom@everestgrp.com

Market Vista™

Global services tracking across functions, sourcing models, locations, and service providers – industry tracking reports also available

BFSI ¹ information technology	PricePoint™		
BFSI¹ business process	Finance & accounting		
Healthcare information technology	Procurement		
Information technology	Human resources		
Cloud Vista™	Recruitment process		
Global sourcing	Contact center		
Locations Insider™	Transaction Intelligence		

Custom research capabilities

- Benchmarking | Pricing, delivery model, skill portfolio
- Peer analysis | Scope, sourcing models, locations
- Locations | Cost, skills, sustainability, portfolio plus a tracking tool
- Tracking services | Service providers, locations, risk
- Other | Market intelligence, service provider capabilities, technologies, contract assessment

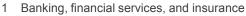




Table of contents

Product overview

Illustrative contents



Market Vista enables effective decision-making

Global Sourcing Managers need research, analysis, and insight to demystify the market and direct clear, impactful decisions

Overall sourcing market

- Detailed analysis of trends by industry vertical and geography
- Report of transaction volume, size, and momentum
- Perspective on events with significant industry impact (e.g., M&A)
- Implications of regulatory changes



Service provider landscape

- Updates on service provider market share, capabilities, and performance
- Service provider profiles, including data on:
 - Transactions
 - Location footprint
 - M&A activity



Everest Group

MARKET VISTATM

Location data and dynamics

- Data on market activity in key offshore geographies
 - Political
 - Macroeconomic
 - Promotion incentives
- Trends in wage inflation, attrition, and arbitrage



Processes and models

- Process-level trends
- Global In-house Center (GIC) set-ups, divestures, and overall trends
- Fact-based insights on adoption of emerging pricing models
- Data and perspectives on new opportunity areas



Quarterly report

Primer

Location database

Breaking viewpoint

Location insights e-newsletter

Service provider capability profiles

Industry trends



Trends reports complement Market Vista quarterly reports by providing in-depth coverage of global sourcing across industry verticals and regions



Market Vista Buyer Geography Trends reports

Regions tracked

- United States and Canada
- Europe
- Rest of the World (RoW), including Asia Pacific (APAC),
 Latin America (LATAM), and Middle East & Africa (MEA)

Market Vista Industry Trends reports

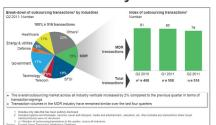
Industries tracked

- Banking, Financial Services, & Insurance (BFSI)
- Manufacturing, Distribution, and Retail (MDR)
- Energy & Utilities (E&U)

- Healthcare
- Technology
- Telecom
- Public Sector
- Travel & Hospitality


30+ pages of analysis on each industry vertical/region every quarter

Outsourcing transaction activity



- Trends in transaction volumes, contract values, and momentum
- Events with industry impact

GIC set-up and expansion activity




- GIC set-ups, expansions, and divestures
- Analysis of buyers, locations, and scope of work offshored

Processes and models



- Process-level and subprocess-level transaction trends
- Emerging opportunity areas

Service provider trends and developments



- Service provider performance (transactions, market shares)
- Significant deals signed by leading enterprises



Industry trends comprise of four quarterly reports for each of the eight key industries comprising majority of the global sourcing industry

ILLUSTRATIVE

Key subverticals covered

- Banking, Financial Services, and Insurance (BFSI)
- Banking
- Insurance
- Other financial services

- Technology
- Key subverticals covered
- Software products and R&D
- Semiconductors
- Computer hardware and peripherals

- Manufacturing,
 Distribution, and
 Retail (MDR)
- Automotives and auto-components
- · Consumer packaged goods
- Heavy and light manufacturing
- Retail, distribution, and logistics
- Telecom
- Telecom service providers and manufacturers
- Telecom networks

- Energy and Utilities (E&U)
- Oil and gas
- Petro-chemicals
- Utilities

- Public Sector
- Government sector
- Defence sector

Healthcare

- Pharmaceutical and Life sciences
- Healthcare payers
- Healthcare providers

Travel and Hospitality

- Travel
- Hospitality

20+ pages in each industry trends report Quarterly industry trends reports for each industry

32 industry trends reports across eight industries in a year



Table of contents

- Product overview
- Illustrative contents



Each Industry Trends quarterly report comprises 20+ pages of insight and data

Illustrative Table of Contents

Topic

Section I: Outsourcing transaction trends

- Outsourcing transactions overview
- Break-up of industry specific transactions by function
- Break-up of industry specific transactions by processes and subprocesses
- Transaction renewal/restructuring activity

Section II: GIC analysis

- GIC market analysis overview
- GIC market analysis by geography

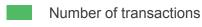
Section III: Service provider activity and deal information

- Share of service providers in total transaction activity
- Notable deals signed by service providers
- Major outsourcing-related developments across leading companies

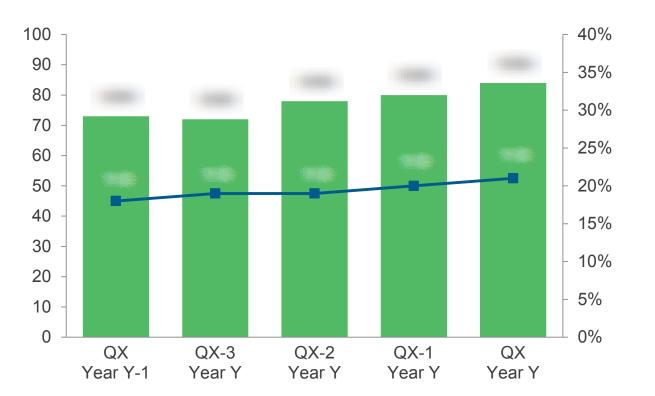


Industry A accounted for XX% of total reported outsourcing transactions in QX Year Y with volumes increasing compared to XX

Number of outsourcing transactions¹ in Industry A and share in overall market Number/percentage







- The overall outsourcing market saw similar activity in QX Year Y as in the previous quarters
- A total of XX transactions were reported in the industry vertical A in QX Year Y, accounting for XX% share of the total outsourcing market, similar to QX-1 Year Y

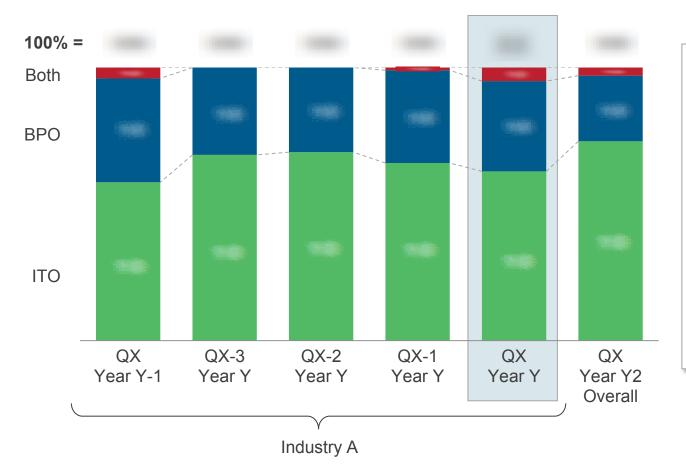
1 Includes only data that has been publicly disclosed Source: Everest Group Transaction Intelligence Database



Transaction volumes XXXX across both ITO and BPO functions

Break-down of Industry vertical A transactions by function

Number of transactions

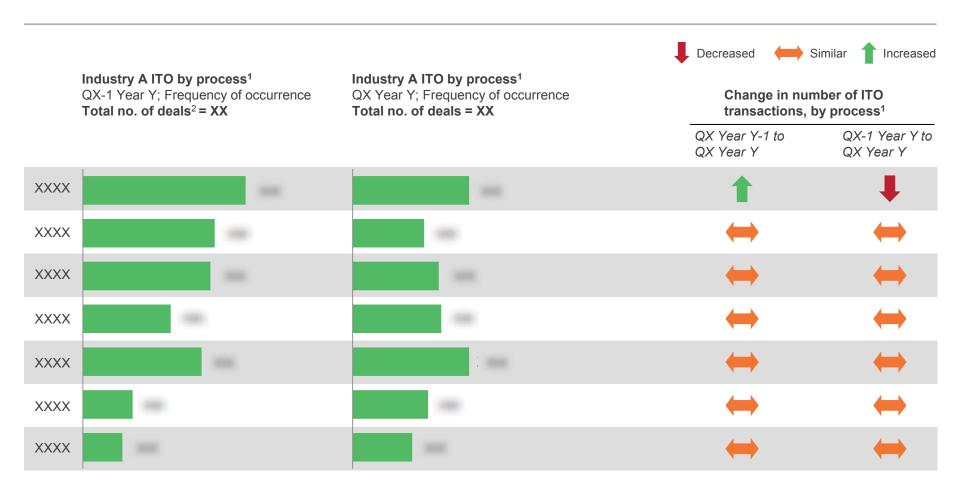


- A total of XX ITO transactions were reported in QX Year Y in the Industry vertical A, same as in QX-1 Year Y
- A total of XX BPO transactions were signed in QX Year Y, as compared to XX in QX-1 Year Y
- Increase was seen in transactions having both BPO and ITO components in QX Year Y

Source: Everest Group Transaction Intelligence Database



Higher outsourcing adoption in XXXX, XXXX, and XXXX



² Frequency of occurrences of individual processes may not add up to the total as the scope of an outsourcing transaction often involves multiple processes Source: Everest Group Transaction Intelligence Database



¹ Includes ITO transactions having a BPO component

Share of new transactions signed in QX Year Y was XX%

ITO AND BPO TRANSACTIONS

Share of renewals / restructured¹ deals Percentage



Major Industry A transactions nearing the end of their contract duration over the next few months

Buyer	Service provider	Function scope
Buyer 1	Service provider 1	XX
Buyer 2	Service provider 2	XX
Buyer 3	Service provider 3	XX
Buyer 4	Service provider 4	XX
Buyer 5	Service provider 5	XX

¹ Refers to contracts where the scope of existing contract was extended or expanded Source: Everest Group Transaction Intelligence Database

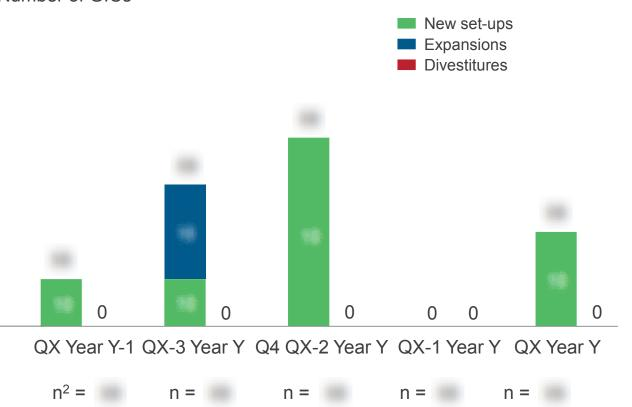


Section II: GIC market analysis

Overall number of GIC announcements in QX Year Y witnessed an XXXX compared to the previous quarter

Index of offshore GIC health¹

Number of GICs



- There were XX new GIC announcements in the quarter
- Some well-known companies that made GIC announcements included XX, YY, and ZZ
- XX GIC divestures were announced in this quarter

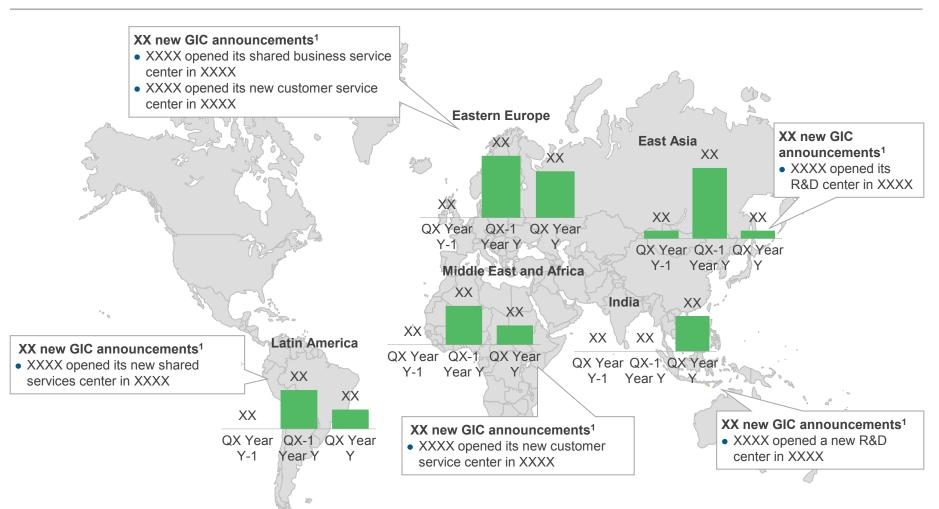
² n = Number of GIC announcements in the quarter, across all industries Source: Everest Group (2013)



¹ Includes only data that has been publicly disclosed

GIC set-ups¹ | By region

GIC activity was concentrated in XXXX and XXXX



1 Indicates announcements related to actual GICs set-ups and expansion

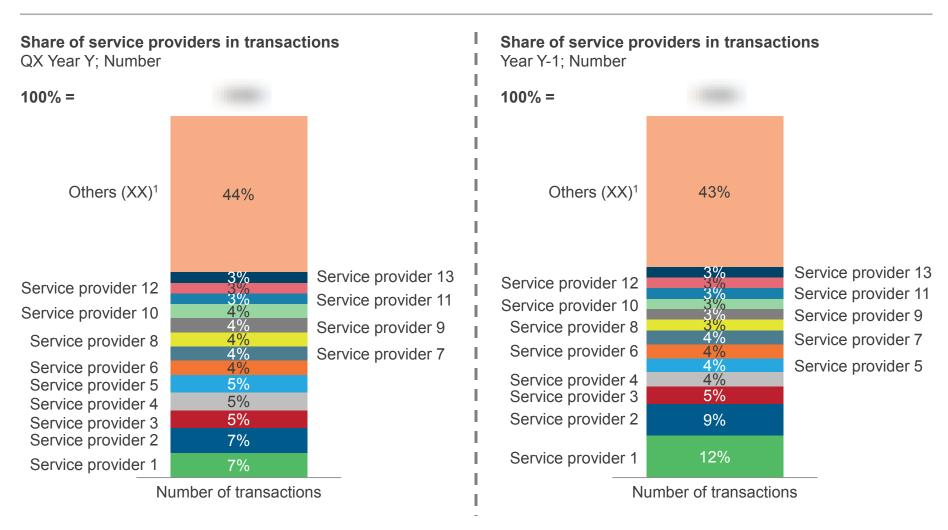
Note: All references to GICs include only offshore GICs

Source: Everest Group analysis



Section III: Service provider activity and deal information

Share of service providers in transaction activity



¹ Figure in parenthesis indicate number of service providers Source: Everest Group Transaction Intelligence Database



Section III: Service provider activity and deal information

Notable deals signed in the XX industry in QX Year Y

Buyer	Subvertical	Service provider	Deal value (US\$ million)	Contract duration (years)	Services
Buyer 1	XXXX	XXXX	XXXX	XXXX	XXXX
Buyer 2	XXXX	XXXX	XXXX	XXXX	XXXX
Buyer 3	XXXX	XXXX	XXXX	XXXX	XXXX
Buyer 4	XXXX	XXXX	XXXX	XXXX	XXXX
Buyer 5	XXXX	XXXX	XXXX	XXXX	XXXX
Buyer 6	XXXX	XXXX	XXXX	XXXX	XXXX
Buyer 7	XXXX	XXXX	XXXX	XXXX	XXXX

Source: Everest Group Transaction Intelligence Database



Section III: Service provider activity and deal information

Key developments in major companies

XXXX

Increased offshore adoption: XXXX announced plans to set up its back-office operations in XX by the end of Year Y. The center will support its XXXX expansion and will hire about XX employees

XXXX

BPO agreement: XXXX

XXXX

ITO agreement: XXXX

XXXX

ITO agreement: XXXX



Market Vista encompasses a suite of offerings

Multiple delivery formats allow Global Sourcing Managers to access information in a way that supports the decision-making process

Market Vista offering	Description	Standard subscription access (annual)	Premium subscription access (annual)
Quarterly Report	Quarterly report with in-depth coverage of transaction, location, and service provider trends	✓	✓
Primer	Quarterly brief of expert perspectives on emerging market trends (e.g., new pricing models)	✓	✓
Location database	Annually updated database of location stats (e.g., cost, attrition, inflation rates) for 23 major cities	✓	✓
Breaking viewpoint	Flash reports highlighting breaking industry news and expert perspectives on key implications	✓	✓
Locations insights e-newsletter	Bi-monthly Global Location Insights e-newsletter containing detailed country and region info	✓	✓
Exclusive webinars	Exclusive quarterly webinars with stakeholders in the subscriber organization on key market trends and developments highlighted in Market Vista research		✓
Analyst consultation	10 hours of analyst access per year for personalized insights and additional perspectives		✓



Appendix: Additional research references

The following documents are recommended for additional insight on the topic covered in this Research Report. The recommended documents either provide additional details on the topic or complementary content that may be of interest

- 1. Market Vista: Q4 2013 (EGR-2014-8-R-1063); 2013. This report includes data, analysis and insights on transaction trends, information on major deals, GIC market dynamics, and fact-base for offshoring destinations in Asia. Also included is the Standard Locations Database that tracks 23 leading offshore locations
- 2. Industry Trends reports: Trends for Q3 2013. These reports provide industry-specific data, developments, and insights that enable global sourcing managers to navigate through the complexity, and make clear, effective decisions, contextualized and suited to their specific industry. These reports provides a deep-dive into the transaction activity, GIC developments, service provider market share, and key outsourcing transactions specific to the industry. Industries covered include: Banking, Financial Services, and Insurance (BFSI); Manufacturing, Distribution, and Retail (MDR); Energy and Utilities (E&U); Healthcare; Technology; Telecom; Public Sector; and Travel and Hospitality
- 3. Buyer Geography Trends reports: Trends for Q3 2013. These reports provide data, developments, and insights on outsourcing and offshoring trends for a particular buyer geography/region. These reports provide the research and analysis that enable users to navigate through complexity and make clear, effective decisions suited to their focus region. These reports provide detailed information on transaction activities, Global In-house Center (GIC) developments, service providers' market shares, and key outsourcing transactions specific to particular regions. Regions covered include: U.S. and Canada; Europe; and Rest of the World

For more information on this and other research published by the Everest Group, please contact us:

H. Karthik, Vice President – Global Sourcing:

Salil Dani, Practice Director:

Anurag Srivastava, Practice Director:

Shyam Sundar Amara, Knowledge Associate:

h.karthik@everestgrp.com
salil.dani@everestgrp.com
anurag.srivastava@everestgrp.com
shyam.amara@everestgrp.com

Everest Group Two Galleria Tower 13455 Noel Road, Suite 2100 Dallas, TX 75240



+1-214-451-3110

info@everestarp.com

Phone:

E-mail:





At a glance

- With a fact-based approach driving outcomes, Everest Group counsels organizations with complex challenges related to the use and delivery of the next generation of global services
- Through its practical consulting, original research, and industry resource services, Everest Group helps clients maximize value from delivery strategies, talent and sourcing models, technologies, and management approaches
- Established in 1991, Everest Group serves users of global services, providers of services, country organizations, and private equity firms in six continents across all industry categories

Dallas (Headquarters)

info@everestgrp.com +1-214-451-3000

New York

info@everestgrp.com +1-646-805-4000

Toronto

canada@everestgrp.com +1-647-557-3475

London

unitedkingdom@everestgrp.com +44-207-129-1318

Delhi

india@everestgrp.com +91-124-284-1000

Stay connected

Websites



www.everestgrp.com research.everestgrp.com

Twitter



@EverestGroup @Everest Cloud

Blogs

SHERPAS

www.sherpasinblueshirts.com www.gainingaltitudeinthecloud.com