

Market Vista[™]: Q4 2013 – Preview Deck

October-December 2013

Everest Group

Copyright © 2014, Everest Global, Inc. EGR-2014-8-PD-1063

Our research offerings for global services


Market Vista[™]

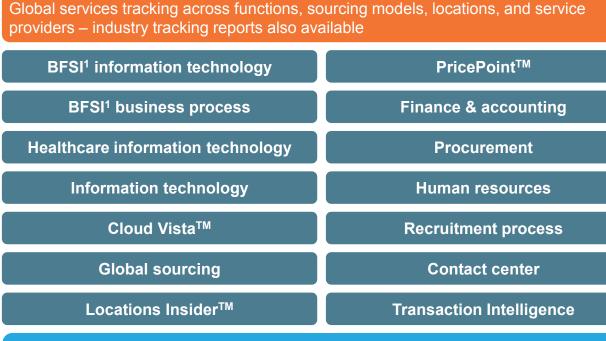
Subscription information

- The full report is included in the following subscription(s)
 Market VistaTM
- In addition to published research, a subscription may include analyst inquiry, data cuts, and other services
- If you want to learn whether your organization has a subscription agreement or request information on pricing and subscription options, please contact us:

Corporate Headquarters Office: +1-214-451-3000 info@everestgrp.com

European Headquarters Office: +44-207-129-1318 unitedkingdom@everestgrp.com





Custom research capabilities

- Benchmarking | Pricing, delivery model, skill portfolio
- Peer analysis | Scope, sourcing models, locations
- Locations | Cost, skills, sustainability, portfolio plus a tracking tool
- Tracking services | Service providers, locations, risk
- Other | Market intelligence, service provider capabilities, technologies, contract assessment

1 Banking, financial services, and insurance



Table of contents

- Product overview
- Illustrative contents



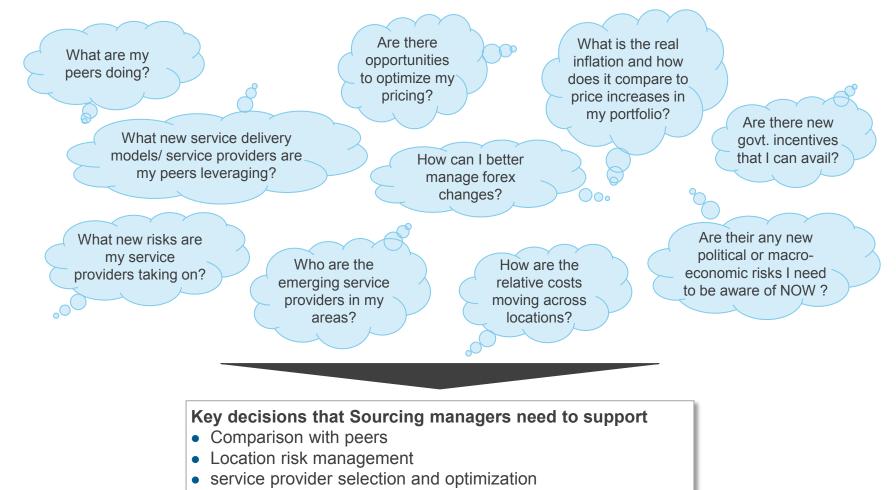
The increasing complexity of the outsourcing market has amplified the risk exposure for companies

Factors driving increased risk	Examples of risks
Vendor and model proliferation Multiple service providers and business models	Regulatory risk Ensuring compliance with regulatory guidelines in source and destination countries across service providers
Large span of functions Typically combination of many IT, BPO and some KPO services	Business case risk Managing wage inflation withoutPerformance risk Managing quality of service delivery, attrition, knowledge retention
Increasing scope Significant proportion of operations now in low cost locations	affecting quality of service Data security and intellectual property risk
Global delivery chain Services often delivered from multiple locations with diverse risk footprint	Implementing measures to safeguard data and intellectual property
Dynamic economies Most delivery locations are emerging economies going through rapid change	Business continuity risk Currency risk

Most large companies have capabilities in global risk management. However, the level and type of risk exposure that is emerging from the globalization of services is unprecedented



Sourcing leaders are being asked to manage risks associated with global sourcing and support the delivery of transformational results



- Design of new deals
- Price benchmarking and contract renewals



Market Vista provides continuously updated facts and analysis <u>every quarter</u> to enable effective management of global services portfolios

Each quarterly Market Vista report captures developments across three key areas

1

Market overview

- Outsourcing transactions trends
 - Transaction analysis By function, geography, deal size and duration, etc.
 - Transaction analysis by industry verticals (more details in Industry Trends reports)
 - Listing of major IT/BPO outsourcing deals
 - Large offshore deals
- Analysis of GICs
 - New GIC set-ups, divestures
 - Plans for GIC set-ups and expansion

Location trends and risks

2

- Key location developments
 - Establishment of new offshore centers, expansion of existing centers, plans of establishment and expansion of centers
- Risk dashboard capturing key current and emerging risks
 - Geo-political / economic changes
 - Government initiatives
- Quarterly focus Fact-base on Emerging locations
 - Sustainability of arbitrage
 - Operating costs, inflation rates, and currency trends across key cities

Service provider developments

3

- Key developments among 20 leading global service providers
 - Financial performance
 - Transaction activity
 - Changes in delivery footprint
 - M&A and alliance activity
- Detailed profiles for each player capturing key developments across dimensions



Additional Market Vista deliverables

Global Location Insights newsletter

Market Publici		Annuary 2012 The Annuary 2012 The Annuary 2012 The Annuary 2013 The Annuar
Survey 2012 Ma Participa understa ethistore I Take the Participa understa ethistore I Take the Participa understa ethistore I Participa understa ethistore I Take the Participa Understa ethistore I Take the Participa Understa ethistore I Take the Market Publici		Opposite the large grade strategy for a strategy which is friend as the problem of the strategy and the str
2012 Me Participa understa ethanore I Take the Praticipa Fratiene Overed. Take the Market Publici	Contraction and	Opposite the large grade strategy for a strategy which is friend as the problem of the strategy and the str
2012 Me Participa understa ethanore I Take the Praticipa Fratiene Overed. Take the Market Publici	Contraction and	Opportunities of large pairs are used, the same test for large pairs of the same pai
Participa understa distante i Take the Jeint Ex First-eve extraor covered. Take the Market Publici	Contraction and	The network sequences is the high quarket is used on a loss of the sequences of the sequenc
offshore I Jake the Joint Ex- Frat-ove outsourd covered. Take the Publics	Contraction and	An an experiment in a set by performed large inspection as the ways, and admitted for our publics for finders in which expect for some property and the PL User provide Typerands for allow and defining large public public public and an Use Advice must be in protein to obtained a wirking size on the pathway somewing the trade proteins to obtained a wirking size on the pathway somewing the inspection of public public and an advice program and advice public public public and advice public public public public public public public public public publ
Take the Joint Ex First-eve outsourc covered. Take the Market Publici	Contraction and	andahihi N. User standard Toponauch to duffice duffic defines beyongs former schollenger for a somet data. The definition model is due orderers to indesting die fordering water somet die due to more graam of its conversion durfield with an antivelogenations. The Conversion European Toponaut of Advisors to itage apage (ETML disordand for
Pasterno covered. Take the Market Publici	Contraction and	Defining language having schullenging lair science and, The Administration is antising to colorated a Nethranes are use the gathering-singleneous from inter- grams and its annihilation with an attending sense that is. The General Decement Architecture is the attending sense (2016), including hit
Pasterno covered. Take the Market Publici	Contraction and	entines is industed a harizani se na his pateny ngonesek her nter praza entin somereska distak et atomingenetics. Ta Genne Longae hersest distance in impaga GIP6, keskaat is
Market Publici	Contraction and	The General Locase Forward of Moneys for long-upp (20%, Reshard In- Locase Force 1: subdivision on a schedul model for macroment of long-up lanes. The OFE schedules are load integrated and long-up at most had compare server langue of antion for language forces (so distance 1). These loss methods are load in the schedules of the schedules and integrated antiperiod induces of the schedules of the schedules and the schedules of the schedules of the schedules of the schedule of the schedules of
Take the Market Publici	Contraction and	Karry To OPI Adva a last d'argone antenny all out hadornaged arter listes d'anter frying flame (or fielde () fonde la selecter antenne ()
Market Publici	Contraction and	
Publici 2		
Auge of the	- have been been	-
		B Concernante - Directional estate and a linear sector of the sector of
 Mat 		/ \
		125500000000000000000000000000000000000
		The prime's also import any file (17% is the "provide in contrast advances post- addition, seemid attractions having point without in the Treastardie defined in the (17%) providing stream is reasoned having
		1. And order shifting a new chilling regularisets
		A converted of the grant of the second state o
	Toront Terroris Toronto	And a second sec
	-	
I C I I	TAT	
TAP		
1-1-		
		isheo /ear

- E-newsletter published every two months
- Recent topics included
 - Nearshore value proposition
 - Healthcare BPO in Philippines
 - Service providers' locationrelated plans
 - China's offshore maturity
 - Buyer's offshoring plans

Location Database



- Annually updated location database
- Key location stats (operating cost, attrition, market activity, wage inflation) for 23 major cities across IT and BP services

Market Vista Primers



- Published every quarter
- Recent topics included
 - GIC landscape in Costa Rica
 - Global Locations Compass Brazil
 - Global sourcing trends in U.S. Mortgage industry
 - Contact center service providers in Latin America



Table of contents

- Product overview
- Illustrative contents



Each section of the quarterly report comprises 30+ pages of insight and data

Illustrative Table of Contents (page 1 of 2)

Торіс

Section I A: Trend analysis - Outsourcing, offshoring, and GICs

- Outsourcing transactions analysis
- Outsourcing transaction trends by time period
- Offshore transactions analysis
- GIC developments

Section I B: Data snapshots

- Major deals signed in the quarter
- List of mega deals signed in the quarter
- Examples of very large deals signed in the quarter
- Examples of large deals signed in the quarter
- Analysis of outsourcing transactions by buyer revenue
- List of new GIC announcements in the quarter
- · List of GICs with announcements for expansion in the quarter
- List of GIC divestures in the quarter

Section II A: Trend analysis

- Risk and opportunity dashboard
- Risk and opportunity analysis

Section II B: Focus geography

- Arbitrage sustainability
- Operating costs
- Operating cost inflation
- Currency trends



Each section of the quarterly report comprises 30+ pages of insight and data

Illustrative Table of Contents (page 2 of 2)

Topic

Section II C: Data snapshots

- · Market activity: Delivery centers established in the quarter
- Market activity: Delivery centers planned in the quarter
- Market activity: Expansion announcements in the quarter
- Regional developments: Geopolitical, macroeconomic environment
- Regional developments: Leading economic indicators
- Regional developments: Investment environment

Section III A: Trend analysis – Key developments across service providers

- Service provider developments overview
- Analysis of service provider developments

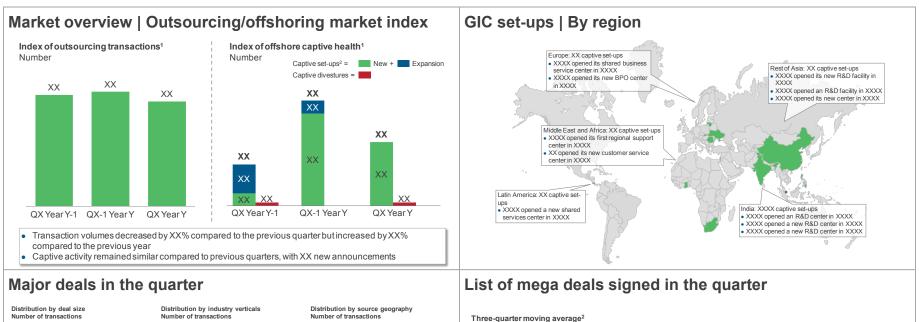
Section III B: Data snapshots – Details of key developments and profiles by service providers

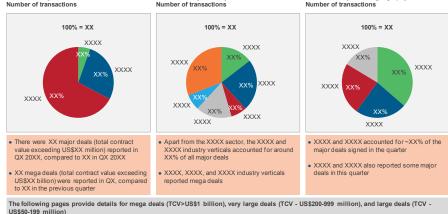
- Recent M&A activity by service providers
- Recent alliances and partnerships forged by service providers
- Locations
- Key market developments



Section I – Market section | Overview

Captures outsourcing transactions trends, GIC developments with an emphasis on large size contracts







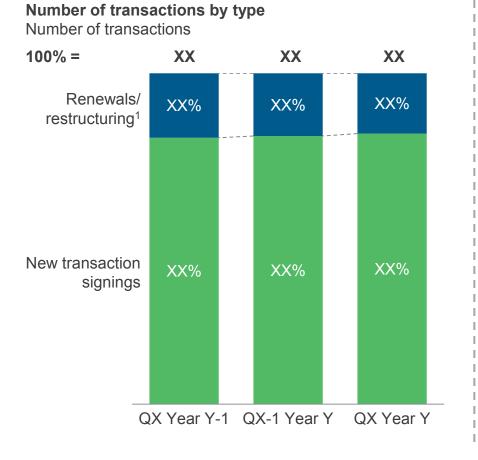
List of mega deals signed

Buyer	Industry vertical	Service provider	Deal value (US\$ million)	Contrac t duration	Functiona
Buyer 1	XXXX	XXXX	XXXX	XXXX	
Buyer 2	XXXX	XXXX	XXXX	XX	Includes over 15 pages of data tables across
Buyer 3	XXXX	XXXX	XXXX	2	transactions, GICs and
					financial services



Outsourcing transactions analysis | By deal type

Profiles the share of renewed/restructured deals compared to the previous quarter and the same quarter of the previous year



Major outsourcing transactions reaching the end of their contract duration over the next few months

Buyer	Service provider	Function scope
Buyer 1	XXXX	XXXX
Buyer 2	XXXX	XXXX
Buyer 3	XXXX	XXXX
Buyer 4	XXXX	XXXX
Buyer 5	XXXX	XXXX

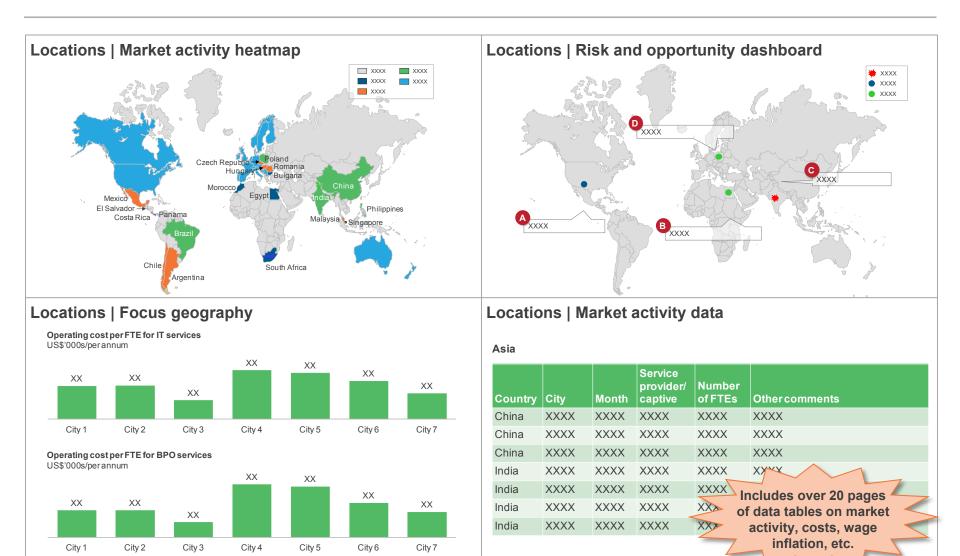
1 Instances where the scope of existing contract was extended or expanded Source: Everest Group Transaction Intelligence Database



Copyright © 2014, Everest Global, Inc. EGR-2014-8-PD-1063

Section II – Locations section | Overview

Key developments and emerging risks and opportunities across locations

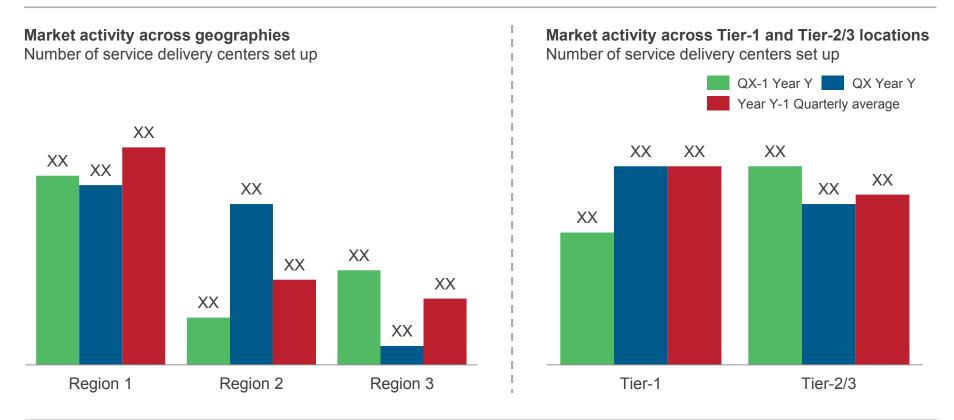


Everest Group

Copyright © 2014, Everest Global, Inc. EGR-2014-8-PD-1063

Locations | Market activity index

Analyzes trends in activity across regions; also compares activity in tier-1 cities and tier-2/3 cities



- XX delivery centers were set up during the quarter, XXXX than previous quarter
- Although location activity increased significantly in XXXX and XXXX, the number of delivery centers established in XXXX decreased to a XX-month low
- Though players set up centers in both tier-1 and tier-2/3 locations, there was XXXX activity in tier-XX locations





Section II – Locations section | Illustrative output

Each quarterly report will cover a deep-dive on a specific geography/ theme

Projected sustainability of labor arbitrage ITO SERVICE					
Source/destination countries	Base scenario – Most probable operating cost inflation and currency appreciation	Pessimistic scenario – higher operating cost inflation and currency appreciation	Optimistic scenario – Lower operating cost inflation and currency appreciation		
U.SXXXX	XX	XX	XX		
U.SXXXX	XX	XX	XX		
U.SXXXX	XX	XX	XX		
			BPO SERVICE		
Source/destination countries	Base scenario – Most probable operating cost inflation and currency appreciation	Pessimistic scenario – higher operating cost inflation and currency appreciation	Optimistic scenario – Lower operating cost inflation and currency appreciation		
U.SXXXX	XX	XX	XX		
U.SXXXX	XX	XX	XX		

Locations | Regional developments

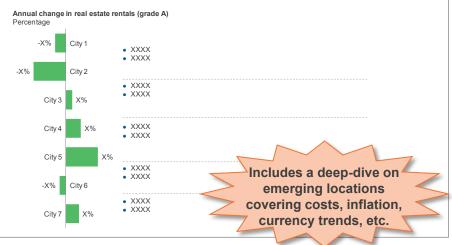
1.10

Region	Key developments
Asia	 Sri Lanka – XXXX XXXX India – XXXX India – XXXX
Africa	• Egypt- - XXXX - XXXX - XXXX - XXXX

Locations | Regional developments



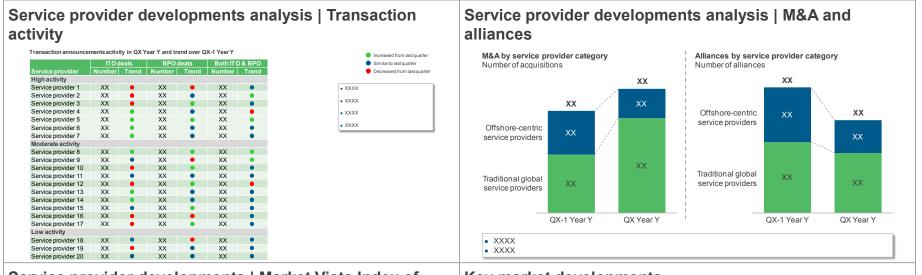
Locations | Focus geography





Section III – Service provider developments | Overview

Profiles developments across 20 leading service providers, highlighting key implications for sourcing managers



Service provider developments | Market Vista Index of service providers

raditional glot	bal service pro	viders	Offshore-centr	ric service prov	iders
accenture igh performance. Delivered.	Atos	AON Hewitt ³	🕞 Cognizant) (EXL	GENPACT
Capgemini	i R	CONVERGYS Outthinking Outdoing	HCL		Infosys
CSC	Deell Services		Tech Mahindra	TATA CONSU	LTANCY SERVICES
2 2	unisys	xerox 🌒	WPRO Appleter Transfe		WNS Extending Your Enterprise

Key market developments

Buyer name		Announ date	cement	TCV estimate (US\$ million)	Duration (year	s) Services	
Buyer 1		XXXX		XXXX	XXXX	AO, FAO, and HRO	
Buyer 2		XXXX		XXXX	XXXX	AO	
Buyer 3		XXXX		XXXX	XXXX	AO	
Buyer 4		XXXX		XXXX	XXXX	AO	
Buyer 5		XXXX		XXXX	XXXX	AO	
Buyer 6		XXXX		XXXX	XXXX	AO	
Buyer 7		XXXX		XXXX	XXXX	AO and FAO	
Buyer 8		XXXX		XXXX	XXXX	IO	
Buyer 9		XXXX		XXXX	XXXX	AO	
Buyer 10		XXXX		XXXX	XXXX	CC and industry-	
Buyer 11		XXXX		XXXX	Include	es over	7
Location for	otprint			40	nages of	data tables	
Location	Status	Employees	Descrip	tion			<
XXXX	New center (Planned)	XXXX	• XXXX		on M&A, new delivery		
XXXX	New center (Planned)	XXXX	• /0000	centers, management changes, etc.			



Copyright © 2014, Everest Global, Inc. EGR-2014-8-PD-1063

Service provider developments analysis | Ratings summary

Service provider	New deals	Location changes	M&A and alliance activity	Overall rating
Traditional gl	obal service p	oroviders		
Service provider 1	\bigcirc	\bigcirc		\bigcirc
Service provider 2				
Service provider 3	\bigcirc	\bigcirc		
Service provider 4		\bigcirc		
Service provider 5				
Service provider 6	\bigcirc		\bigcirc	
Service provider 7		\bigcirc		
Service provider 8				
Service provider 9				
Service provider 10				
Service provider 11		\bigcirc		

Limited activity Moderate activity High activity

Service provider	New deals	Location changes	M&A and alliance activity	Overall rating					
Offshore-cent	Offshore-centric service providers								
Service provider 12		\bigcirc							
Service provider 13	\bigcirc	\bigcirc	\bigcirc	\bigcirc					
Service provider 14									
Service provider 15									
Service provider 16		\bigcirc	\bigcirc						
Service provider 17									
Service provider 18									
Service provider 19									
Service provider 20		\bigcirc	\bigcirc	\bigcirc					

Source: Everest Group (2014)



Market Vista encompasses a suite of offerings


Multiple delivery formats allow Global Sourcing Managers to access information in a way that supports the decision-making process

Market Vista offering	Description	Standard subscription access (annual)	Premium subscription access (annual)
Quarterly Report	Quarterly report with in-depth coverage of transaction, location, and service provider trends	\checkmark	\checkmark
Primer	Quarterly brief of expert perspectives on emerging market trends (e.g., new pricing models)	\checkmark	\checkmark
Location database	Annually updated database of location stats (e.g., cost, attrition, inflation rates) for 23 major cities	\checkmark	✓
Locations insights e-newsletter	Bi-monthly Global Location Insights e-newsletter containing detailed country and region info	\checkmark	✓
Exclusive webinars	Exclusive quarterly webinars with stakeholders in the subscriber organization on key market trends and developments highlighted in Market Vista research		\checkmark
Analyst consultation	10 hours of analyst access per year for personalized insights and additional perspectives		\checkmark



Trends reports complement Market Vista quarterly reports by providing in-depth coverage of global sourcing across industry verticals and regions





EGR-2014-8-PD-1063

Additional research recommendations

The following documents are recommended for additional insight into the topic covered in this report. The recommended documents either provide additional details on the topic or complementary content that may be of interest:

- 1. Market Vista: Q3 2013 (EGR-2013-8-R-0984); 2013. This report summarizes the key trends and developments for Q3 2013 in the global offshoring and outsourcing market
- 2. Industry Trends reports: Trends for Q3 2013. These reports provide industry-specific data, developments, and insights that enable global sourcing managers to navigate through the complexity, and make clear, effective decisions, contextualized and suited to their specific industry. These reports provides a deep-dive into the transaction activity, GIC developments, service provider market share, and key outsourcing transactions specific to the industry. Industries covered include: Banking, Financial Services, and Insurance (BFSI); Manufacturing, Distribution, and Retail (MDR); Energy & Utilities (E&U); Healthcare; Technology; Telecom; Public Sector; and Travel and Hospitality
- 3. Buyer Geography Trends reports: Trends for Q3 2013. These reports provide data, developments, and insights on outsourcing and offshoring trends for a particular buyer geography/region. These reports provide the research and analysis that enable users to navigate through complexity and make clear, effective decisions suited to their focus region. These reports provide detailed information on transaction activities, Global In-house Center (GIC) developments, service providers' market shares, and key outsourcing transactions specific to particular regions. Regions covered include: U.S. and Canada; Europe; and Rest of the World

For more information on this and other research published by Everest Group, please contact us:

H Karthik, Vice President – Global Sourcing: Salil Dani, Practice Director: Anurag Srivastava, Practice Director: h.karthik@everestgrp.com salil.dani@everestgrp.com anurag.srivastava@everestgrp.com

Everest Group Two Galleria Tower 13455 Noel Road, Suite 2100 Dallas, TX 75240

Phone: +1-214-451-3110 E-mail: info@everestgrp.com



Copyright © 2014, Everest Global, Inc. EGR-2014-8-PD-1063



From **insight** to **action**.



- With a fact-based approach driving outcomes, Everest Group counsels organizations with complex challenges related to the use and delivery of the next generation of global services
- Through its practical consulting, original research, and industry resource services, Everest Group helps clients maximize value from delivery strategies, talent and sourcing models, technologies, and management approaches
- Established in 1991, Everest Group serves users of global services, providers of services, country organizations, and private equity firms in six continents across all industry categories

Dallas (Headquarters) info@everestgrp.com +1-214-451-3000

New York info@everestgrp.com +1-646-805-4000

Toronto canada@everestgrp.com +1-647-557-3475

London unitedkingdom@everestgrp.com +44-207-129-1318

Delhi india@everestgrp.com +91-124-284-1000

Stay connected

Websites



www.everestgrp.com research.everestgrp.com



Blogs



www.sherpasinblueshirts.com www.gainingaltitudeinthecloud.com