

Market Vista: Q1 2013 - Preview Deck

January-March 2013



Our research offerings for global services

Subscription information

- The full report is included in the following subscription(s)
 - Market Vista
- In addition to published research, a subscription may include analyst inquiry, data cuts, and other services
- If you want to learn whether your organization has a subscription agreement or request information on pricing and subscription options, please contact us:
 - info@everestgrp.com
 - +1-214-451-3110

Market Vista

Global services tracking across functions, sourcing models, locations, and service providers – industry tracking reports also available

Banking, financial services, insurance

Healthcare

Finance & accounting

Procurement

Information technology

Cloud Vista

Human resources

Recruitment process

Global sourcing

PricePoint

Service provider Intelligence

Transaction Intelligence

Custom research capabilities

- Benchmarking | Pricing, delivery model, skill portfolio
- Peer analysis | Scope, sourcing models, locations
- · Locations | Cost, skills, sustainability, portfolio
- Tracking services | Service providers, locations, risk
- Other | Market intelligence, service provider capabilities, technologies



Table of contents

- Product overview
- Illustrative contents



The increasing complexity of the outsourcing market has amplified the risk exposure for companies

Factors driving increased risk

Vendor and model proliferation Multiple service providers and business models

Large span of functions

Typically combination of many IT, BPO and some KPO services

Increasing scope

Significant proportion of operations now in low cost locations

Global delivery chain

Services often delivered from multiple locations with diverse risk footprint

Dynamic economies

Most delivery locations are emerging economies going through rapid change

Examples of risks

Regulatory risk

Ensuring compliance with regulatory guidelines in source and destination countries across service providers

Business case risk

Managing wage inflation without affecting quality of service

Performance risk

Managing quality of service delivery, attrition, knowledge retention

Data security and

intellectual property risk Implementing measures to safeguard data and intellectual property

Concentration risk

Business continuity risk

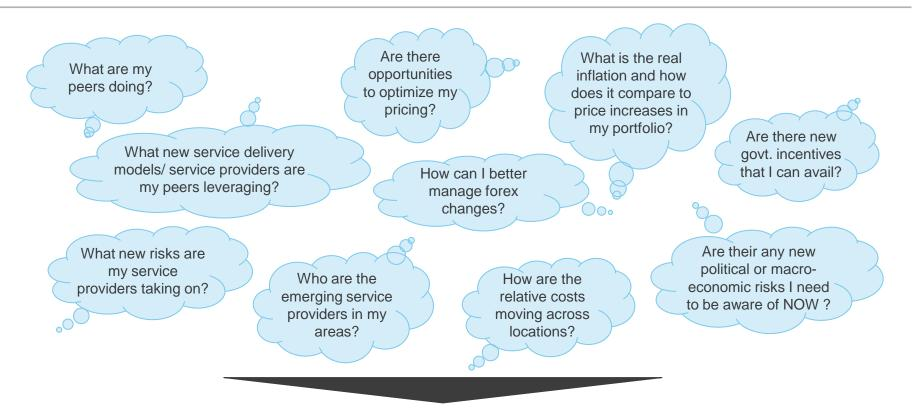
Currency risk

...

Most large companies have capabilities in global risk management. However, the level and type of risk exposure that is emerging from the globalization of services is unprecedented



Sourcing leaders are being asked to manage risks associated with global sourcing and support the delivery of transformational results



Key decisions that Sourcing managers need to support

- · Comparison with peers
- Location risk management
- service provider selection and optimization
- Design of new deals
- Price benchmarking and contract renewals



Market Vista provides continuously updated facts and analysis <u>every quarter</u> to enable effective management of global services portfolios

Each quarterly Market Vista report captures developments across three key areas













Market overview

- Outsourcing transactions trends
 - Transaction analysis By function, geography, deal size and duration, etc.
 - Transaction analysis by industry verticals (more details in Industry Trends reports)
 - Listing of major IT/BPO outsourcing deals
 - Large offshore deals
- Analysis of GICs
 - New GIC set-ups, divestures
 - Plans for GIC set-ups and expansion

Location trends and risks

- Key location developments
- Establishment of new offshore centers, expansion of existing centers, plans of establishment and expansion of centers
- Risk dashboard capturing key current and emerging risks
 - Geo-political / economic changes
 - Government initiatives
- Quarterly focus Fact-base on European locations
 - Sustainability of arbitrage
 - Operating costs, inflation rates, and currency trends across key cities

Service provider developments

- Key developments among 20 leading global service providers
 - Financial performance
 - Transaction activity
 - Changes in delivery footprint
 - M&A and alliance activity
- Detailed profiles for each player capturing key developments across dimensions



Additional Market Vista deliverables

Global Location Insights newsletter



- E-newsletter published every two months
- Recent topics included
 - Nearshore value proposition
 - Healthcare BPO in Philippines
 - Service providers' locationrelated plans
 - China's offshore maturity
 - Buyer's offshoring plans

Breaking Viewpoints on key developments



- Event/theme based e-briefings
- Recent topics included
 - The Risky Side of Offshore Growth: Operational Challenges in the Top five Indian IT Majors
 - Perspective on M&A events (Atos-Siemens IT, iGate-Patni, Wipro-SAIC's Oil & Gas IT Business)

Market Vista Primers



- Published every quarter
- Recent topics included
 - Global Locations Compass –
 Brazil
 - Global sourcing trends in U.S.
 Mortgage industry
 - Contact center service providers in Latin America



Table of contents

- Product overview
- Illustrative contents



Each section of the quarterly report comprises 30+ pages of insight and data

Illustrative Table of Contents (page 1 of 2)

Topic

Section I A: Trend analysis – Outsourcing, offshoring, and GICs

- Outsourcing transactions analysis
- Outsourcing transaction trends by time period
- Offshore transactions analysis
- GIC developments

Section I B: Data snapshots

- Major deals signed in the quarter
- List of mega deals signed in the quarter
- Examples of very large deals signed in the quarter
- Examples of large deals signed in the quarter
- Analysis of outsourcing transactions by buyer revenue
- List of new GIC announcements in the quarter
- List of GICs with announcements for expansion in the quarter
- List of GIC divestures in the quarter

Section II A: Trend analysis – Risk and opportunity dashboard and analysis

- Risk and opportunity dashboard
- Risk and opportunity analysis

Section II B: Focus geography

- Arbitrage sustainability
- Operating costs
- Operating cost inflation
- Currency trends



Each section of the quarterly report comprises 30+ pages of insight and data

Illustrative Table of Contents (page 2 of 2)

Topic

Section II C: Data snapshots

- Market activity: Delivery centers established in the quarter
- Market activity: Delivery centers planned in the quarter
- Market activity: Expansion announcements in the quarter
- Regional developments: Geopolitical, macroeconomic environment
- Regional developments: Leading economic indicators
- Regional developments: Investment environment

Section III A: Trend analysis – Key developments across service providers

- Service provider developments overview
- Analysis of service provider developments

Section III B: Data snapshots – Details of key developments and profiles by service providers

- Recent M&A activity by service providers
- Recent alliances and partnerships forged by service providers
- Locations
- Key market developments

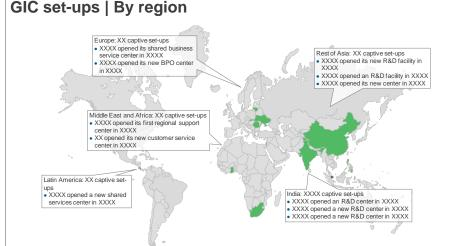


Section I - Market section | Overview

Captures outsourcing transactions trends, GIC developments with an emphasis on large size contracts

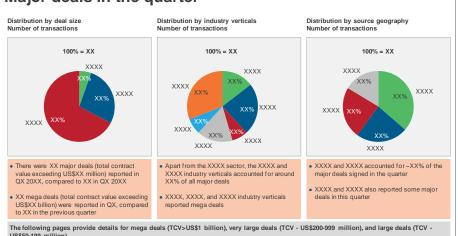
Market overview | Outsourcing/offshoring market index Index of offshore captive health1 Index of outsourcing transactions1 Number Number Captive set-ups² = New + Expansion Captive divestures = XX XX XX XX QX Year Y-1 QX-1 Year Y QX Year Y QX Year Y-1 QX-1 Year Y Transaction volumes decreased by XX% compared to the previous quarter but increased by XX%

Captive activity remained similar compared to previous quarters, with XX new announcements



Major deals in the quarter

compared to the previous year



List of mega deals signed in the quarter

l ega deals (TC) lumber	/ >= US\$1 billior	1)		
XX	XX	XX	xx	XX
QX Year Y-1	QX+1 Year Y-1	QX+2 Year Y-1	QX+3 Year Y-1	QX Year Y

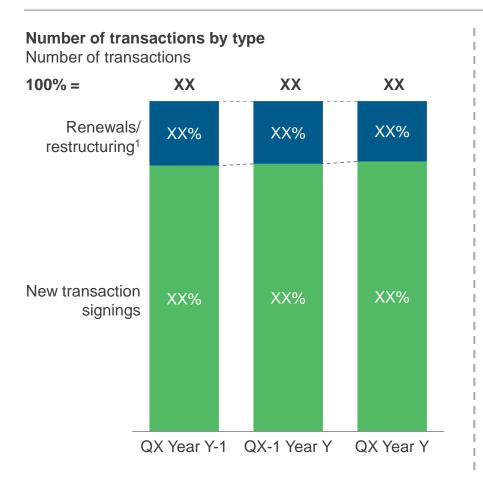
Buyer	Industry vertical	Service provider	Deal value (US\$ million)	Contrac t duration	F
Buyer 1	XXXX	XXXX	XXXX	XXXX	1
Buyer 2	XXXX	XXXX	XXXX	XX	
Buyer3	XXXX	XXXX	XXXX	***************************************	
					7

Includes over 15 pages of data tables across transactions, GICs and financial services



Outsourcing transactions analysis | By deal type

Profiles the share of renewed/restructured deals compared to the previous quarter and the same quarter of the previous year



Major outsourcing transactions reaching the end of their contract duration over the next few months

Buyer	Service provider	Function scope
Buyer 1	XXXX	XXXX
Buyer 2	XXXX	XXXX
Buyer 3	XXXX	XXXX
Buyer 4	XXXX	XXXX
Buyer 5	XXXX	XXXX

1 Instances where the scope of existing contract was extended or expanded Source: Everest Group Transaction Intelligence Database



Section II - Locations section | Overview

Key developments and emerging risks and opportunities across locations





Locations | Focus geography Operating cost per FTE for IT services US\$'000s/perannum XXXXXX XXXX City 1 City 2 City 3 City 4 City 5 City 6 City 7 Operating cost per FTE for BPO services US\$'000s/perannum XX XXXXXXXX City 1 City 2 City 3 City 4 City 5 City 6 City 7

Locations | Market activity data

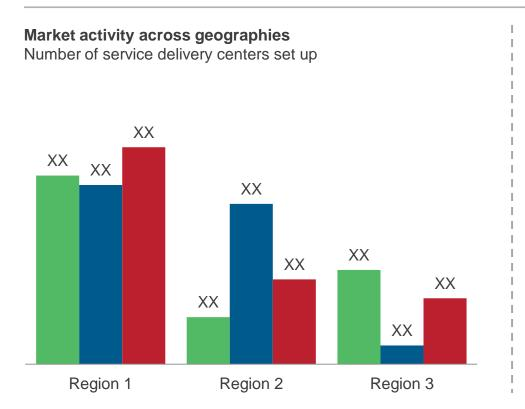
Asia

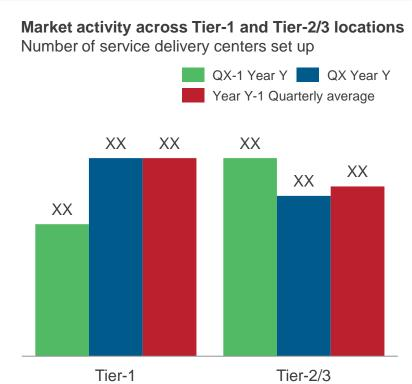
Country	City	Month	Service provider/ captive	Number of FTEs	Other comments
China	XXXX	XXXX	XXXX	XXXX	XXXX
China	XXXX	XXXX	XXXX	XXXX	XXXX
China	XXXX	XXXX	XXXX	XXXX	XXXX
India	XXXX	XXXX	XXXX	XXXX	XXXX
India	XXXX	XXXX	XXXX	XXXX	ncludes over 20 pages
India	XXXX	XXXX	XXXX	VVV	f data tables on market
India	XXXX	XXXX	XXXX	XXX	activity, costs, wage
					inflation, etc.



Locations | Market activity index

Analyzes trends in activity across regions; also compares activity in tier-1 cities and tier-2/3 cities





- XX delivery centers were set up during the quarter, XXXX than previous quarter
- Although location activity increased significantly in XXXX and XXXX, the number of delivery centers established in XXXX
 decreased to a XX-month low
- Though players set up centers in both tier-1 and tier-2/3 locations, there was XXXX activity in tier-XX locations



Source: Everest Group (2013)

Section II - Locations section | Illustrative output

Each quarterly report will cover a deep-dive on a specific geography/ theme

Locations | Focus geography **Locations | Regional developments** Key developments Projected sustainability of labor arbitrage ITO SERVICES Number of years Asia China – - XXXX Base scenario - Most Pessimistic scenario -Optimistic scenario -- XXXX higher operating cost probable operating cost Lower operating cost - XXXX Source/destination inflation and currency inflation and currency inflation and currency countries appreciation appreciation appreciation • India -U.S.-XXXX XX XX XX - XXXX - XXXX U.S.-XXXX XX XX XX - XXXX U.S.-XXXX XX XX XX Thailand -- XXXX **BPO SERVICES** - XXXX Eastern Estonia – Base scenario - Most Pessimistic scenario -Optimistic scenario -Europe - XXXX probable operating cost higher operating cost Lower operating cost Source/destination inflation and currency inflation and currency inflation and currency • Hungary -- XXXX U.S.-XXXX XX XX XX Poland – U.S.-XXXX XX XX XX - XXXX U.S.-XXXX XX XX XX- XXXX **Locations | Regional developments** Locations | Focus geography Annual change in real estate rentals (grade A) Key developments Percentage Asia Sri Lanka -- XXXX City 1 - XXXX XXXX XXXX India – City 2 - XXXX - XXXX XXXX XXXX Africa Egypt – City 3 X% - XXXX



XXXXXXXX

- XXXX

City 5

City 7

XXXX

XXXX

XXXX

XXXX

XXXX

Includes a deep-dive on

emerging locations

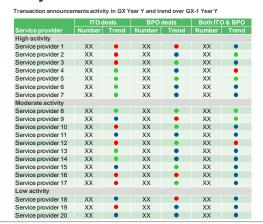
covering costs, inflation,

currency trends, etc.

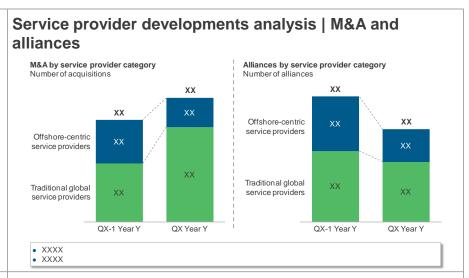
Section III - Service provider developments | Overview

Profiles developments across 20 leading service providers, highlighting key implications for sourcing managers

Service provider developments analysis | Transaction activity







Service provider developments | Market Vista Index of service providers





This section focuses on the key developments of the above service providers across financial performance, recent transactions, major developments in location footprint, mergers, acquisitions, and alliance activity

Key market developments

Buyer name		Announ date		CV estimate JS\$ million)	Duration (years	s) Services
Buyer 1		XXXX	Х	XXX	XXXX	AO, FAO, and HRO
Buyer 2		XXXX	X	XXX	XXXX	AO
Buyer 3		XXXX	X	XXX	XXXX	AO
Buyer 4		XXXX	X	XXX	XXXX	AO
Buyer 5		XXXX	X	XXX	XXXX	AO
Buyer 6		XXXX	X	XXX	XXXX	AO
Buyer 7		XXXX	X	XXX	XXXX	AO and FAO
Buyer 8		XXXX	X	XXX	XXXX	IO
Buyer 9		XXXX	X	XXX	XXXX	AO
Buyer 10		XXXX	Х	XXX	XXXX	CC and industry-
Buyer 11		XXXX	Х	XXX	Include	s over
Location for	otprint			40	pages of	data tables
Location	Status	Employees	Description			
XXXX	New center (Planned)	XXXX	• XXXX • XXXX		*	w delivery
XXXX	New center	XXXX	• XXXX	ce	nters, ma	nagement

changes, etc.

XXXX

(Planned)



Service provider developments analysis | Ratings summary

Service provider	New deals	Location changes	M&A and alliance activity	Overall rating			
Traditional global service providers							
Service provider 1							
Service provider 2							
Service provider 3							
Service provider 4							
Service provider 5							
Service provider 6							
Service provider 7							
Service provider 8							
Service provider 9							
Service provider 10							
Service provider 11							

	Limited	l activity Mo	oderate activity	High activity			
Service provider	New deals	Location changes	M&A and alliance activity	Overall rating			
Offshore-centric service providers							
Service provider 12							
Service provider 13							
Service provider 14							
Service provider 15							
Service provider 16							
Service provider 17							
Service provider 18							
Service provider 19							
Service provider 20							

Source: Everest Group (2013)



Market Vista encompasses a suite of offerings

Multiple delivery formats allow Global Sourcing Managers to access information in a way that supports the decision-making process

Market Vista offering	Description	Standard subscription access (annual)	Premium subscription access (annual)
Quarterly Report	Quarterly report with in-depth coverage of transaction, location, and service provider trends	✓	✓
Primer	Quarterly brief of expert perspectives on emerging market trends (e.g., new pricing models)	✓	✓
Location database	Annually updated database of location stats (e.g., cost, attrition, inflation rates) for 23 major cities	✓	✓
Breaking viewpoint	Flash reports highlighting breaking industry news and expert perspectives on key implications	✓	✓
Locations insights e-newsletter	Bi-monthly Global Location Insights e-newsletter containing detailed country and region info	✓	✓
Exclusive webinars	Exclusive quarterly webinars with stakeholders in the subscriber organization on key market trends and developments highlighted in Market Vista research		✓
Analyst consultation	10 hours of analyst access per year for personalized insights and additional perspectives		✓



Trends reports complement Market Vista quarterly reports by providing in-depth coverage of global sourcing across industry verticals and regions



Market Vista Buyer Geography Trends reports

Regions tracked

- United States and Canada
- Europe
- Rest of the World (RoW), including Asia Pacific (APAC), Latin America (LATAM), and Middle East & Africa (MEA)

Market Vista Industry Trends reports

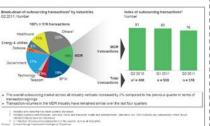
Industries tracked

- Banking, Financial Services, & Insurance (BFSI)
- Manufacturing, Distribution, and Retail (MDR)
- Energy & Utilities (E&U)

- Healthcare
- Technology
- Telecom
- Public Sector
- Travel & Hospitality


30+ pages of analysis on each industry vertical/region every quarter

Outsourcing transaction activity



- Trends in transaction volumes, contract values, and momentum
- Events with industry impact

GIC set-up and expansion activity




- GIC set-ups, expansions, and divestures
- Analysis of buyers, locations, and scope of work offshored

Processes and models



- Process-level and subprocesslevel transaction trends
- Emerging opportunity areas

Service provider trends and developments



- Service provider performance (transactions, market shares)
- Significant deals signed by leading enterprises



Appendix: Additional research recommendations

The following documents are recommended for additional insight into the topic covered in this report. The recommended documents either provide additional details on the topic or complementary content that may be of interest:

- 1. Market Vista: Q4 2012 (<u>EGR-2013-8-R-0824</u>); 2013. This report summarizes the key trends and developments for Q4 2012 in the global offshoring and outsourcing market
- 2. Industry Trends reports: Trends for Q4 2012. These reports provide industry-specific data, developments, and insights that enable global sourcing managers to navigate through the complexity, and make clear, effective decisions, contextualized and suited to their specific industry. These reports provides a deep-dive into the transaction activity, GIC developments, service provider market share, and key outsourcing transactions specific to the industry. Industries covered include: Banking, Financial Services, and Insurance (BFSI); Manufacturing, Distribution, and Retail (MDR); Energy & Utilities (E&U); Healthcare; Technology; Telecom; Public Sector; and Travel and Hospitality
- 3. Buyer Geography Trends reports: Trends for Q4 2012. These reports provide data, developments, and insights on outsourcing and offshoring trends for a particular buyer geography/region. These reports provide the research and analysis that enable users to navigate through complexity and make clear, effective decisions suited to their focus region. These reports provide detailed information on transaction activities, Global In-house Center (GIC) developments, service providers' market shares, and key outsourcing transactions specific to particular regions. Regions covered include: U.S. and Canada; Europe; and Rest of the World

For more information on this and other research published by Everest Group, please contact us:

H Karthik, Vice President – Global Sourcing: h.karthik@everestgrp.com **Salil Dani**, Practice Director: salil.dani@everestgrp.com

Anurag Srivastava, Practice Director: anurag.srivastava@everestgrp.com

Phone:

E-mail:

+1-214-451-3110

info@everestarp.com

Everest Group

Two Galleria Tower 13455 Noel Road, Suite 2100 Dallas, TX 75240



Everest Group

Leading clients from insight to action

Everest Group is an advisor to business leaders on the next generation of global services with a worldwide reputation for helping Global 1000 firms dramatically improve their performance by optimizing their back- and middle-office business services. With a fact-based approach driving outcomes, Everest Group counsels organizations with complex challenges related to the use and delivery of global services in their pursuits to balance short-term needs with long-term goals. Through its practical consulting, original research, and industry resource services, Everest Group helps clients maximize value from delivery strategies, talent and sourcing models, technologies, and management approaches. Established in 1991, Everest Group serves users of global services, providers of services, country organizations, and private equity firms in six continents across all industry categories. For more information, please visit www.everestgrp.com and research.everestgrp.com.

Dallas (Corporate Headquarters)

info@everestgrp.com

+1-214-451-3000

Toronto

canada@everestgrp.com

+1-416-865-2033

India / Middle East india@everestgrp.com

+91-124-496-1000

New York

info@everestgrp.com

+1-646-805-4000

London

unitedkingdom@everestgrp.com

+44-207-129-1318

Stay connected

Websites



www.everestgrp.com research.everestgrp.com



Twitter



@EverestGroup

@Everest_Cloud

Blogs



www.sherpasinblueshirts.com www.gainingaltitudeinthecloud.com