

# **Topic: Global Offshore Captive Landscape and Trends**Focus Geography – The Philippines

Global Sourcing Report: February 2012 – Preview Deck

### Our research offerings for global services

#### **Subscription information**

- The full report is included in the following subscription(s)
  - Global sourcing
- In addition to published research, a subscription may include analyst inquiry, data cuts, and other services
- If you want to learn whether your organization has a subscription agreement or request information on pricing and subscription options, please contact us:
  - info@everestgrp.com
  - +1-214-451-3110

#### **Market Vista**

Global services tracking across functions, sourcing models, locations, and service providers – industry tracking reports also available

Banking, financial services, insurance

Finance & accounting

**Procurement** 

Information technology

**Human resources** 

Recruitment process

**Global sourcing** 

Service provider Intelligence

**Transaction Intelligence** 

#### **Custom research capabilities**

- Benchmarking | Pricing, delivery model, skill portfolio
- Peer analysis | Scope, sourcing models, locations
- Locations | Cost, skills, sustainability, portfolio
- Tracking services | Service providers, locations, risk
- Other | Market intelligence, service provider capabilities, technologies

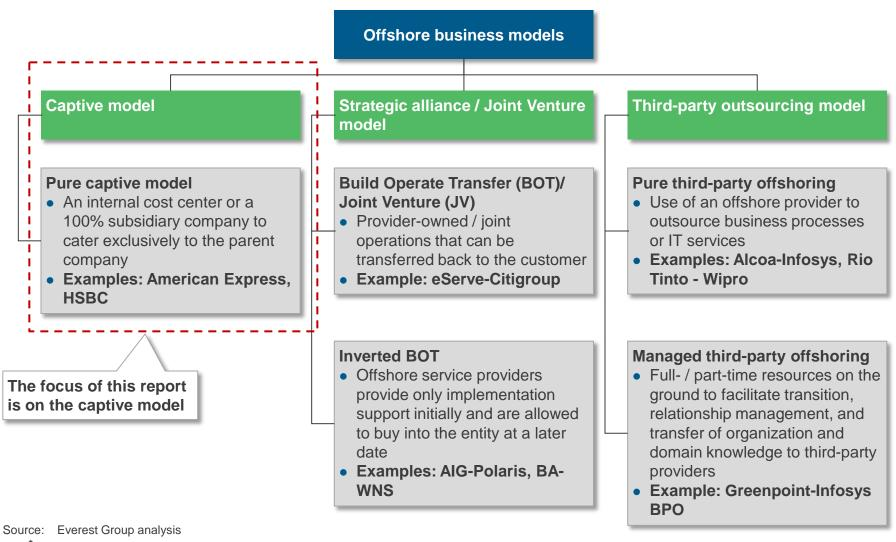


### **Background and scope of research**

- The global sourcing market evolved and grew rapidly to reach a size of ~US\$116 billion. Captives were a core
  component of this evolution with companies such as Texas Instruments and GE setting up offshore captive units in
  the late 1980s and early 1990s
- The last 15-20 years witnessed increased adoption of the captive model with a large number of companies setting
  up/expanding their captive centers. While India continues to remain a leading geography, companies also explored
  and successfully established captive operations in China, the Philippines, Central and Eastern Europe, and Latin
  America. Recently, Middle East and North Africa (MENA) has emerged as an attractive offshoring destination
- However, significant growth of third-party service providers and selective divestitures during the economic crisis led
  to the perception that the captive model is under threat. Stated reasons include captive not delivering value and
  being significantly more expensive than third-party service providers
- At the same time, mature users of captive articulate their commitment to the model and reinforce its importance in their sourcing strategy and portfolio. Additionally, our discussions with global sourcing offices of large companies and captive leadership reveal imperatives under way to expand the role of captive and its value proposition
- This research report provides an in-depth analysis of the global offshore captive landscape across leading locations.
  The report is based on Everest Group's proprietary captive database and is updated every six months. Besides
  providing details on global captive landscape trends and analysis, the report also contains a focus section that
  provides deep-dive into the captive landscape in a select geography. This edition features the Philippines as the
  focus geography



# Buyer organizations have a range of options for capturing value from offshoring, with captive and third-party outsourcing as the primary models



# This research report leverages Everest Group proprietary captive database that tracks offshore captives of leading companies

#### **Everest Group proprietary captive database**

### **Unique characteristics**

- Industry's most comprehensive database of global captives located across India, Rest of Asia, Europe, Latin America, and Africa
- Tracks captives of leading firms (e.g., Forbes 2000 and Fortune 500 companies)
- Database covers more than 1,200 captive centers
- Focus on captives providing offshore delivery of global services – excludes shared services centers serving the domestic market

### **Key dimensions tracked**

- Scale (FTE range)
- Industry verticals
- Functions offered (e.g., IT, BP, ES / R&D)
- Parent geographies
- Parent size (revenue range)
- Location of delivery centers



## Table of contents (page 1 of 2)

Topic	Page no.
Section I: Executive summary	8
Section II: Overview of the global captive landscape	12
Summary	
Global offshore services and captive market: Size and growth	14
<ul> <li>Distribution of the global offshore captive landscape by:</li> </ul>	
- Parent revenue	
Parent geography	
- Industry vertical	
- Functions supported	
Offshore delivery locations	22
Section III: Deep-dive into key industry verticals	25
• Summary	
Banking, Financial Services, and Insurance (BFSI)	27
Energy and Utilities (E&U)	30
Healthcare	33
Manufacturing, Distribution, and Retail (MDR)	
Technology	
• Telecom	42
Section IV: Recent trends in the global captive landscape (2009-2011)	45
Summary	46
Recent trends in captive set-ups and divestitures	47

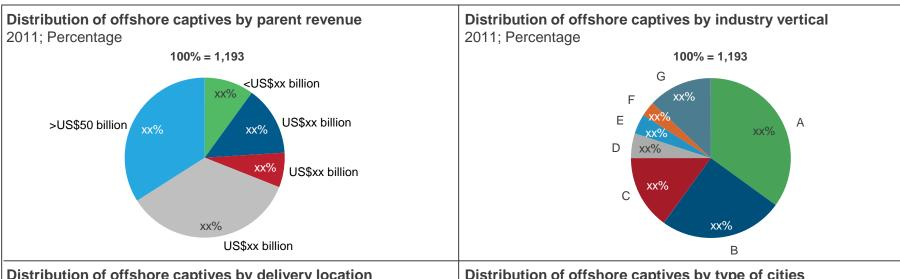


## Table of contents (page 2 of 2)

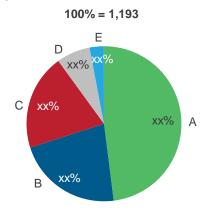
Торіс	Page no.
Section IV: Recent trends in the global captive landscape (2009-2011) (continued)	
Recent trends in offshore captive landscape (2009-2011) by:	
- Parent revenue	48
<ul><li>Parent geography</li></ul>	
- Industry verticals	
- Functions supported	
Key captive locations	
• List of offshore captive divestitures (2009-2011)	
Costion W. Forms we are about the landscape in the Philippines	0.4
Section V: Focus geography: Captive landscape in the Philippines	
• Summary	
The Philippines' offshore services and captive market: Size and growth	66
Distribution of offshore captives in the Philippines by:	70
- Headcount	
- Parent revenue	
- Parent geography	
<ul> <li>Industry vertical</li> </ul>	
Functions supported	
- Locations	
Deep-dive into key industry verticals	
Appendix	82
Recent offshore captive set-ups (2011)	
Glossary of key terms	400
Additional research recommendations	



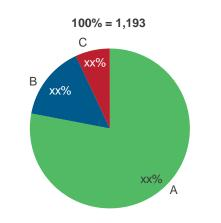
# This research report provides an in-depth analysis of the global captive landscape and trends







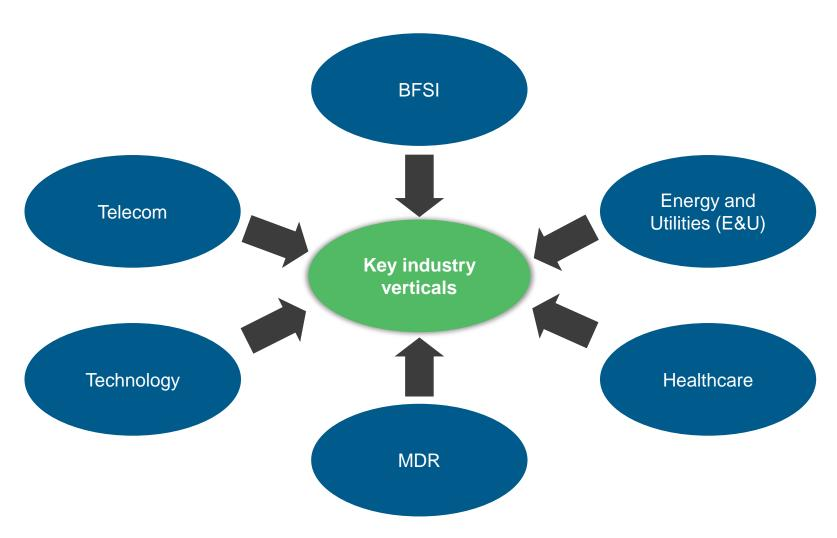
# **Distribution of offshore captives by type of cities** 2011; Percentage



Source: Everest Group (2012)

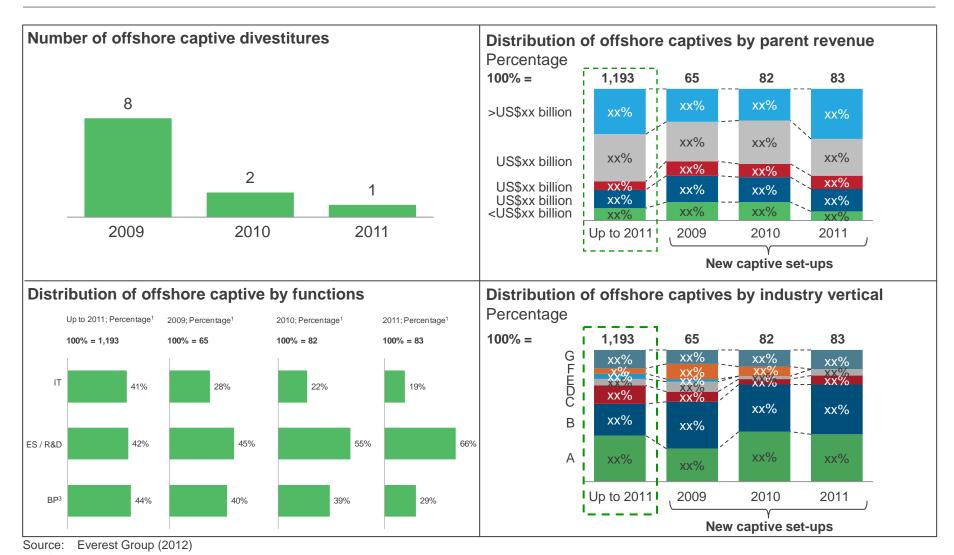


# The report analyzes the captive market across six key industry verticals



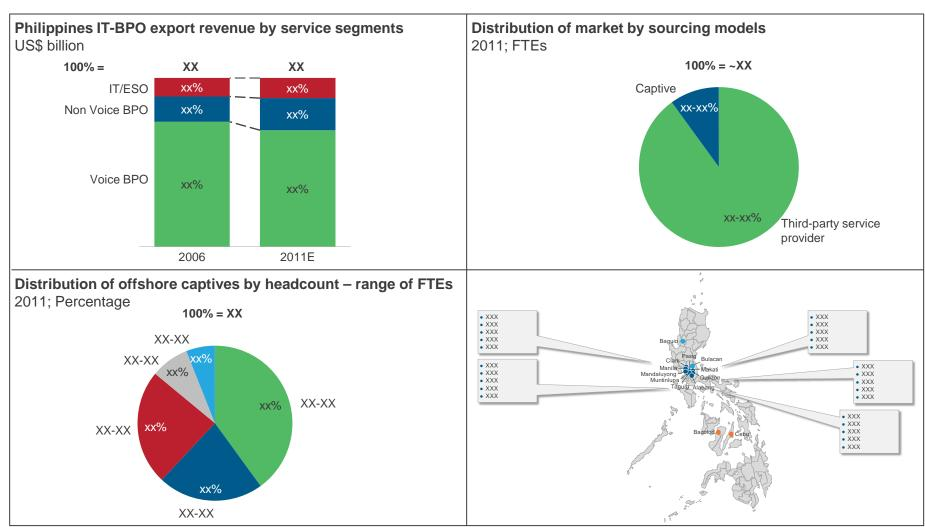


# This study also provides an analysis of the recent trend (2009-2011) within the global captive landscape





# The report also covers a detailed analysis of the focus geography – The Philippines



Source: Everest Group (2012)



### **Appendix: Additional research recommendtions**

The following documents are recommended for additional insight into the topic covered in this research report. The recommended documents either provide additional details on the topic or complementary content that may be of interest

- 1. Global Offshore Captive Landscape and Trends, Focus Geography China (<u>EGR-2011-2-R-0601</u>); 2011. This report analyzes the global offshore captive landscape and key trends for the last 30 months (2009 H1 2011). The report also provides a deep-dive analysis on the offshore captive landscape in China covering market size and growth, distribution of captive landscape, and deep-dives into industry verticals
- 2. Global Locations Compass China (<u>EGR-2011-2-R-0606</u>); 2011. The report provides detailed data and analysis on the global services landscape in China
- **3.** Global Locations Compass The Philippines (<u>EGR-2012-2-R-0637</u>); 2011. The report provides detailed data and analysis on the global services landscape in the Philippines

For more information on this and other research published by the Everest Group, please contact us:

Amneet Singh, Vice President - Global Sourcing:amneet.singh@everestgrp.comSalil Dani, Research Director:salil.dani@everestgrp.comRitika Dhingra, Knowledge Associate :ritika.dhingra@everestgrp.com

#### **Everest Group**

Two Galleria Tower

13455 Noel Road, Suite 2100

Dallas, TX 75240

Phone: +1-214-451-3110

E-mail: info@everestgrp.com



### **About Everest Group**

Everest Group is an advisor to business leaders on the next generation of global services with a worldwide reputation for helping Global 1000 firms dramatically improve their performance by optimizing their back- and middle-office business services. With a fact-based approach driving outcomes, Everest Group counsels organizations with complex challenges related to the use and delivery of global services in their pursuits to balance short-term needs with long-term goals. Through its practical consulting, original research and industry resource services, Everest Group helps clients maximize value from delivery strategies, talent and sourcing models, technologies and management approaches. Established in 1991, Everest Group serves users of global services, providers of services, country organizations and private equity firms, in six continents across all industry categories. For more information, please visit <a href="www.everestgrp.com">www.everestgrp.com</a> and <a href="mailto:research.everestgrp.com">research.everestgrp.com</a> and



### **Everest Group**

### Leading clients from insight to action

### **Everest Group locations**



<u>Dallas (Headquarters)</u>: <u>info@everestgrp.com</u>

+1-214-451-3000

New York: <a href="mailto:info@everestgrp.com">info@everestgrp.com</a>

+1-646-805-4000

Toronto: canada@everestgrp.com

+1-416-865-2033

**London:** unitedkingdom@everestgrp.com

+44-207-887-1483

Delhi: <a href="mailto:india@everestgrp.com">india@everestgrp.com</a>

+91-124-496-1000

www.everestgrp.com | research.everestgrp.com | www.sherpasinblueshirts.com

