

Market Vista: Q3 2011 – Preview Deck

Global Sourcing (GS)



Copyright © 2011, Everest Global, Inc. EGR-2011-8-PD-0607

Table of contents

Product overview

Illustrative contents



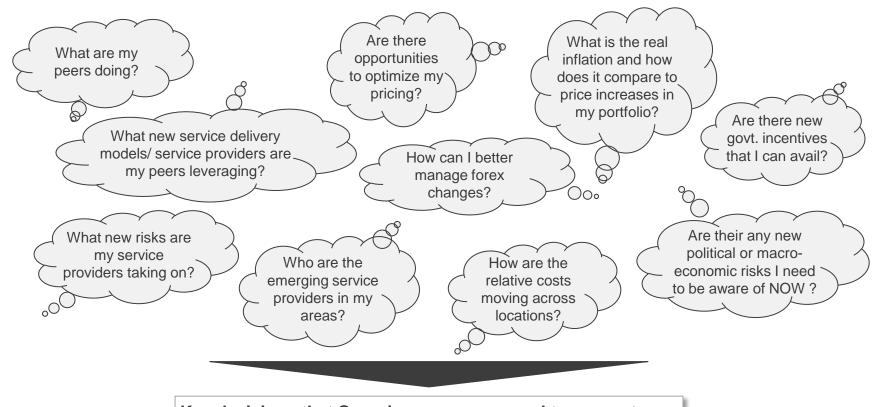
The increasing complexity of the outsourcing market has amplified the risk exposure for companies

Factors driving increased risk	Examples of risks
Vendor and model proliferation Multiple service providers and business models	Regulatory risk Ensuring compliance with regulatory guidelines in source and destination countries across service providers
Large span of functions Typically combination of many IT, BPO and some KPO services	Business case risk Managing wage inflation withoutPerformance risk Managing quality of service delivery, attrition knowledge retention
ncreasing scope Significant proportion of operations now in ow cost locations	affecting quality of service Data security and intellectual property risk
Global delivery chain Services often delivered from multiple locations with diverse risk footprint	Concentration risk Implementing measures to safeguard data and intellectual property
Dynamic economies Most delivery locations are emerging economies going through rapid change	Business continuity risk Currency risk

Most large companies have capabilities in global risk management. However, the level and type of risk exposure that is emerging from the globalization of services is unprecedented



Sourcing leaders are being asked to manage risks associated with global sourcing and support the delivery of transformational results



Key decisions that Sourcing managers need to support

- Comparison with peers
- Location risk management
- service provider selection and optimization
- Design of new deals
- Price benchmarking and contract renewals



Market Vista provides continuously updated facts and analysis <u>every quarter</u> to enable effective management of global services portfolios

Each quarterly Market Vista report captures developments across three key areas

1

Market overview

- Outsourcing transactions trends
 - Transaction analysis By function, geography, deal size and duration, etc.
 - Transaction analysis by industry verticals (more details in Industry Trends reports)
 - Listing of major IT/BPO outsourcing deals
 - Large offshore deals
- Captives analysis
 - New captive set-ups, divestures
 - Plans for captive set-ups and expansion

Location trends and risks

- Key location developments
 - Establishment of new offshore delivery centers
- Risk dashboard capturing key current and emerging risks
 - Geo-political / economic changes
 - Government initiatives
- Quarterly focus Fact-base on Asia
 - Sustainability of arbitrage
 - Operating costs across key cities, inflation rates, and currency trends

Service provider developments

- Key developments among 20 leading global service providers
 - Financial performance
 - Transaction activity
 - Changes in delivery footprint
 - M&A and alliance activity
- Detailed profiles for each player capturing key developments across dimensions



Additional Market Vista deliverables

Global Location Insights newsletter

GLOBAL LU	OCATION INSIGHTS
Destination Philipples: Rey Teels to Be Second Largest Diffusion BPD Location The Program an analytical birth in somither delater addition dis a Superstricture of Despital Affine BPD and Prove the South Data Second Second Second pet a new string to speca specific the specific second second second second Second Second second Secon	bullechip prove: a merupapara in disconary system moleculary Defendent are an anticid merupatary Defendent are an anticid merupatary
Poly: December 1000 Mills Marchell Valuetti video Chelo The both man prosterior marks and the Chelo The the many prosterior marks and the operation of the set of the operating sectors and sector The Sector and Relation places (ELEX effects) Programmer and the operation (ELEX effects)	Multist Virsa Coop or large on the transmission of the second second second second second second Multist Disk. 2021 Multist Disk. 2021 Multis
Teleformation and the set of Peligetest	Execution Control Cont
4-6 r	published
	ery year

- E-newsletter published every 2 months
- Recent topics included
 - Poland's offshore maturity
 - Service providers' plans
 - China's offshore maturity
 - Buyer's offshoring plans

Breaking Viewpoints on key developments



- Event/theme based e-briefings
- Recent topics included
 - The Risky Side of Offshore Growth: Operational Challenges in the Top 5 Indian IT Majors
 - Perspective on M&A events (Atos-Siemens IT, iGate-Patni, Wipro-SAIC's Oil & Gas IT Business)

Market Vista Primers



- Published every quarter
- Recent topics included
 - Indian IT service provider landscape
 - Contact center service providers in Latin America
 - French language service providers in EMEA



Table of contents

Product overview

Illustrative contents



Each section of the quarterly report comprises 30+ pages of insight and data

Illustrative Table of Contents (page 1 of 2)

Topic

Section I A: Trend analysis - Outsourcing, offshoring, and captives

- Outsourcing transactions analysis
- Outsourcing transaction trends by time period
- Offshore transactions analysis
- Captive developments

Section I B: Data snapshots

- Major deals signed in the quarter
- List of mega deals signed in the quarter
- Examples of very large deals signed in the quarter
- Examples of large deals signed in the quarter
- Analysis of outsourcing transactions by buyer revenue
- List of new captive announcements in the quarter
- List of captives with announcements for expansion in the quarter
- List of captive divestures in the quarter

Section II A: Trend analysis - Risk and opportunity dashboard and analysis

- Risk and opportunity dashboard
- Risk and opportunity analysis

Section II B: Focus geography

- Arbitrage sustainability
- Operating costs
- Operating cost inflation
- Currency trends



Each section of the quarterly report comprises 30+ pages of insight and data

Illustrative Table of Contents (page 2 of 2)

Topic

Section II C: Data snapshots

- Market activity: Delivery centers established in the quarter
- Market activity: Delivery centers planned in the quarter
- Market activity: Expansion announcements in the quarter
- Regional developments: Geopolitical, macroeconomic environment
- Regional developments: Leading economic indicators
- Regional developments: Investment environment

Section III A: Trend analysis - Key developments across service providers

- Service provider developments overview
- Analysis of service provider developments

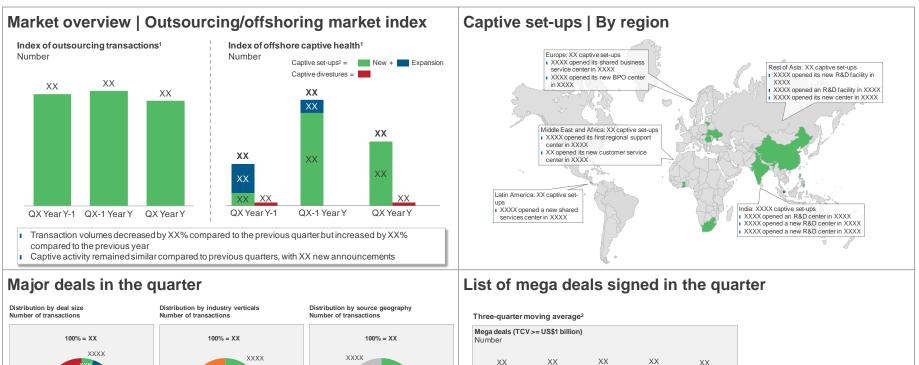
Section III B: Data snapshots – Details of key developments and profiles by service providers

- Recent M&A activity by service providers
- Recent alliances and partnerships forged by service providers
- Locations
- Key market developments



Section I – Market section | Overview

Captures outsourcing transactions trends, captive developments with an emphasis on large size contracts



XX% XXXX XXXX XXXX YY% XXXX XXXX XX% XX% XXXX XXXX XXXX XXXX XXXX There were XX major deals (total contract Apart from the XXXX sector, the XXXX and XXXX and XXXX accounted for ~XX% of the value exceeding US\$XX million) reported in XXXX industry verticals accounted for around major deals signed in the quarter QX 20XX, compared to XX in QX 20XX XX% of all major deals XXXX and XXXX also reported some major XX mega deals (total contract value exceeding XXXX, XXXX, and XXXX industry verticals deals in this quarter US\$XX billion) were reported in QX, compared reported mega deals to XX in the previous quarter

The following pages provide details for mega deals (TCV>US\$1 billion), very large deals (TCV - US\$200-999 million), and large deals (TCV - US\$50-199 million)

Everest Group

Copyright © 2011, Everest Global, Inc.

Buyer

Buyer 1

Buyer 2

Buyer 3

List of mega deals signed

Industry

vertica

XXXX

XXXX

XXXX

QX Year Y-1 QX+1 Year Y-1 QX+2 Year Y-1 QX+3 Year Y-1 QX Year Y

Service

provid

XXXX

XXXX

XXXX

Deal value

XXXX

XXXX

XXXX

Contrac

XXXX

XXXX

XXXX

Functiona

Includes over 15 pages

of data tables across

transactions, captives

and financial services

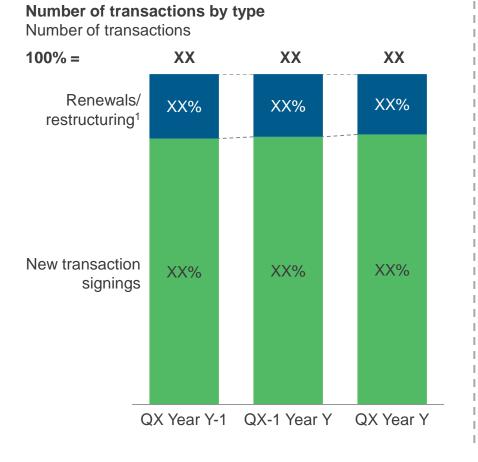
ITO

ITO

EGR-2011-8-PD-0607

Outsourcing transactions analysis | By deal type

Profiles the share of renewed/restructured deals compared to the previous quarter and the same quarter of the previous year



Major outsourcing transactions reaching the end of their contract duration over the next few months

Buyer	Service provider	Function scope
Buyer 1	XXXX	XXXX
Buyer 2	XXXX	XXXX
Buyer 3	XXXX	XXXX
Buyer 4	XXXX	XXXX
Buyer 5	XXXX	XXXX

1 Instances where the scope of existing contract was extended or expanded

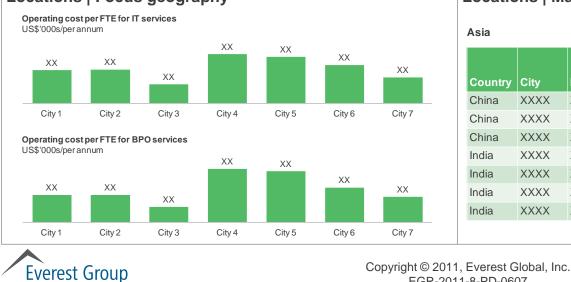
Source: Everest Group Transaction Intelligence Database



Section II – Locations section | Overview

Key developments and emerging risks and opportunities across locations





Locations | Market activity data

Asia

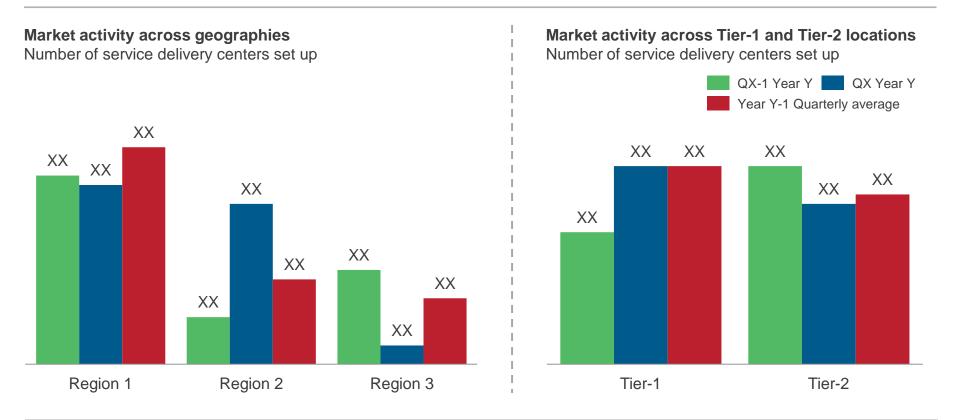
EGR-2011-8-PD-0607

Country	City	Month	Service provider/ captive	Number of FTEs	Other comments
China	XXXX	XXXX	XXXX	XXXX	XXXX
China	XXXX	XXXX	XXXX	XXXX	XXXX
China	XXXX	XXXX	XXXX	XXXX	XXXX
India	XXXX	XXXX	XXXX	XXXX	XXX
India	XXXX	XXXX	XXXX	XXXX	Includes over 20 pages
India	XXXX	XXXX	XXXX		of data tables on market
India	XXXX	XXXX	XXXX	XXXX	activity, costs, wage 🧹
				~	inflation, etc.



Locations | Market activity index

Analyzes trends in activity across regions; also compares activity in Tier cities and Tier-2 cities



- I XX delivery centers were set up during the quarter, XXXX than previous quarter
- Although location activity increased significantly in XXXX and XXXX, the number of delivery centers established in XXXX decreased to a XX-month low
- Though players set up centers in both Tier-1 and Tier-2 locations, there was XXXX activity in tier-XX locations





Section II - Locations section | Illustrative output

Each quarterly report will cover a deep-dive on a specific geography/ theme

Projected sustainability Number of years	of labor arbitrage		ITO SERVICI
Source/destination countries	Base scenario – Most probable operating cost inflation and currency appreciation	Pessimistic scenario – higher operating cost inflation and currency appreciation	Optimistic scenario – Lower operating cost inflation and currency appreciation
U.SXXXX	XX	XX	XX
U.SXXXX	XX	XX	XX
U.SXXXX	XX	XX	XX
			BPO SERVIC
Source/destination countries	Base scenario – Most probable operating cost inflation and currency appreciation	Pessimistic scenario – higher operating cost inflation and currency appreciation	Optimistic scenario – Lower operating cost inflation and currency appreciation
U.SXXXX	XX	XX	XX
U.SXXXX	XX	XX	XX


Locations | Regional developments

a I Sri Lanka – – XXXX – XXXX
- XXXX I India - - XXXX - XXXX
- XXXX ca Egypt- - XXXX - XXXX - XXXX - XXXX - XXXX

Locations | Regional developments

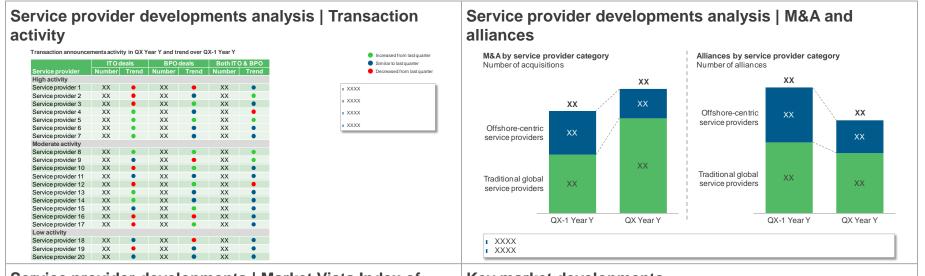
Region	Key developments
sia	China – - XXXX - XXXX - XXXX
astern Europe	Estonia – – XXXX Hungary – – XXXX Poland – – XXXX – XXXX

Locations | Focus geography





Section III – Service provider developments | Overview Profiles developments across 20 leading service providers, highlighting key implications for sourcing managers



Service provider developments | Market Vista Index of service providers

raditional global service providers	Offshore-centric service providers
	Cognizant CEXL GENPACT
	HCL Infosys'
	Mahindra Sotyom Tech Mahindra
	TATA CONSULTANCY SERVICES
bp IBM UNISYS	WNS

I his section focuses on the key developments of the above service providers across infancial performance, recent transactions, major developments in location footprint, mergers, acquisitions, and alliance activity

Key market developments

Buyer name		Announ date	cement	TCV estimate (US\$ million)	Duration (years)	Services
Buyer 1		XXXX		XXXX	XXXX	AO, FAO, and HRO
Buyer 2		XXXX		XXXX	XXXX	AO
Buyer 3		XXXX		XXXX	XXXX	AO
Buyer 4		XXXX		XXXX	XXXX	AO
Buyer 5		XXXX		XXXX	XXXX	AO
Buyer 6		XXXX		XXXX	XXXX	AO
Buyer 7		XXXX		XXXX	XXXX	AO and FAO
Buyer 8		XXXX		XXXX	XXXX	IO
Buyer 9		XXXX		XXXX	XXXX	AO
Buyer 10		XXXX		XXXX	XXXX	CC and industry-
Buyer 11		XXXX		XXXX	Include	es over 📩
Location for	otprint			4	0 pages of	data tables
Location	Status	Employees	Descrip	tion		
XXXX	New center (Planned)	XXXX	I XXXX I XXXX			ew delivery anagement
XXXX	New center (Planned)	XXXX	I XXXX I XXXX			es, etc. 🛌



Copyright © 2011, Everest Global, Inc. EGR-2011-8-PD-0607

Service provider developments analysis | Ratings summary

Service provider	New deals	Location changes	M&A and alliance activity	Overall rating		
Traditional global service providers						
Service provider 1	\bigcirc	\bigcirc		\bigcirc		
Service provider 2						
Service provider 3	\bigcirc	\bigcirc				
Service provider 4		\bigcirc				
Service provider 5						
Service provider 6	\bigcirc					
Service provider 7						
Service provider 8						
Service provider 9						
Service provider 10						
Service provider 11						

Limited activity Moderate activity High activity M&A and Service Location alliance Overall provider New deals changes activity rating Offshore-centric service providers Service provider 12 Service provider 13 Service provider 14 Service provider 15 Service provider 16 Service provider 17 Service provider 18 Service provider 19 Service provider 20

Source: Everest Group (2011)

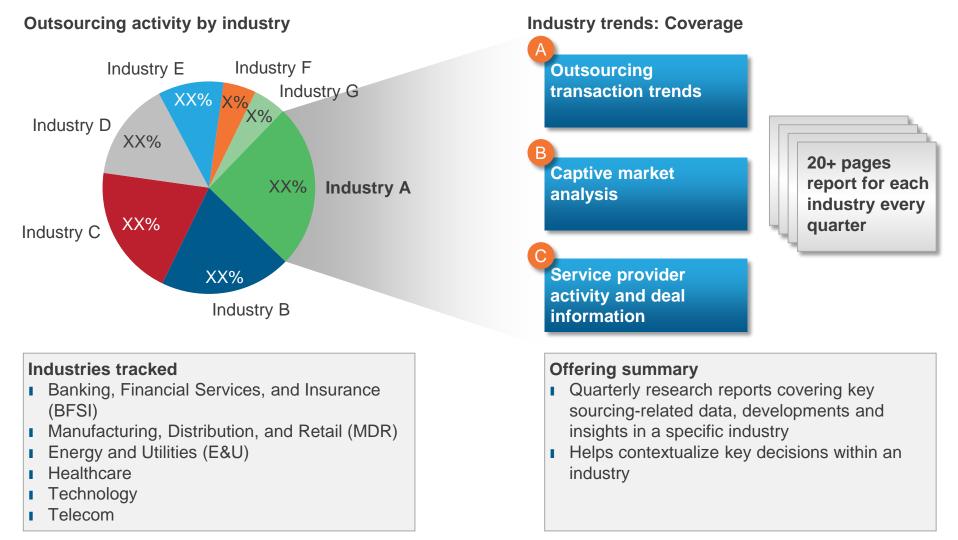


Market Vista encompasses a suite of offerings

Multiple delivery formats allow Global Sourcing Managers to access information in a way that supports the decision-making process

Market Vista offering	Description	Standard subscription access (annual)	Premium subscription access (annual)
Quarterly report	Quarterly report with in-depth coverage of transaction, location, and service provider trends	ü	ü
Primer	Primer Quarterly brief of expert perspectives on emerging market trends (e.g., new pricing models)		ü
Location database	Annually updated database of location stats (e.g., cost, attrition, inflation rates) for 23 major cities	ü	ü
Breaking viewpoint	Flash reports highlighting breaking industry news and expert perspectives on key implications	ü	ü
Locations insights e-newsletter	Bi-monthly Global Location Insights e-newsletter containing detailed country and region info	ü	ü
Service provider capability profiles	Annually updated library of 200+ service provider profiles, including functional views (e.g., FAO, HRO)		ü
Analyst consultation	10 hours of analyst access per year for personalized insights and additional perspectives		Ü
Everest Group	Copyright © 2011, Everest Global EGR-2011-8-PD-0607	, Inc.	

Industry trends complement the Market Vista suite through quarterly reports focused on industry specific global sourcing data, developments and insights





Appendix: Additional research recommendations

The following documents are recommended for additional insight on the topic covered in this Research Report. The recommended documents either provide additional details on the topic or complementary content that may be of interest

- 1. Market Vista: Q2 2011 (EGR-2011-8-R-0579a); 2011. This report summarizes the key trends and developments for Q2 2011 in the global offshoring and outsourcing market
- 2. Global Offshore Captive Landscape and Trends: Focus Geography China (EGR-2011-2-R-0601); 2011. This report provides an indepth analysis of the global offshore captive landscape and insights into key trends in the last 30 months (2009 H1 2011). The report also provides deep-dive of the captive landscape in six key industry verticals and a focus section on China
- 3. Banking, Financial Services, and Insurance (BFSI): Trends for Q2 2011 (EGR-2011-8-R-0586); 2011. This report provides BFSI industry specific data, developments, and insights that enable Global Sourcing Managers to navigate through the complexity and make clear, effective decisions contextualized and suited to their specific industry. This report provide deep-dive into transaction activity, captive developments, service provider market share, and key outsourcing transactions specific to the healthcare industry

For more information on this and other research published by the Everest Group, please contact us:

Amneet Singh, Vice President – Global Sourcing: Salil Dani, Research Director: Anurag Srivastava, Senior Research Analyst: amneet.singh@everestgrp.com salil.dani@everestgrp.com anurag.srivastava@everestgrp.com

Everest Group Two Galleria Tower 13455 Noel Road, Suite 2100 Dallas, TX 75240

Phone: +1-214-451-3110 E-mail: info@everestgrp.com



Copyright © 2011, Everest Global, Inc. EGR-2011-8-PD-0607

About Everest Group

Everest Group is an advisor to business leaders on the next generation of global services with a worldwide reputation for helping Global 1000 firms dramatically improve their performance by optimizing their back- and middle-office business services. With a fact-based approach driving outcomes, Everest Group counsels organizations with complex challenges related to the use and delivery of global services in their pursuits to balance short-term needs with long-term goals. Through its practical consulting, original research and industry resource services, Everest Group helps clients maximize value from delivery strategies, talent and sourcing models, technologies and management approaches. Established in 1991, Everest Group serves users of global services, providers of services, country organizations and private equity firms, in six continents across all industry categories. For more information, please visit <u>www.everestgrp.com</u> and <u>research.everestgrp.com</u>.



Everest Group Leading clients from insight to action

Everest Group locations



Dallas (Headquarters):	info@everestgrp.com +1-214-451-3000
New York:	<u>info@everestgrp.com</u> +1-646-805-4000
Toronto:	canada@everestgrp.com +1-416-865-2033
London:	unitedkingdom@everestgrp.com +44-207-887-1483
Delhi:	<u>india@everestgrp.com</u> +91-124-496-1000

www.everestgrp.com | research.everestgrp.com | www.sherpasinblueshirts.com

