



## **Robotic Process Automation (RPA): Technology Vendor State of the Market Report**

Service Optimization Technologies (SOT) Market Report – February 2017 – Preview Deck

## **Our research offerings for global services**

#### Market Vista™

Global services tracking across functions, sourcing models, locations, and service providers – industry tracking reports also available

► ITS | BFSI\*

► ITS | Healthcare & Life Sciences

Recruitment & Talent Acquisition

Service Optimization Technologies

► IT Services Forecaster™

Transaction Intelligence

► Locations Insider™

▶ PricePoint<sup>™</sup>

Procurement

- ► Application Services
- **BPS | Banking Financial Services**
- **BPS | Healthcare & Life Sciences**
- BPS | Insurance
- ► Catalyst<sup>™</sup>
- Cloud & Infrastructure
- **Contact Center**
- Digital Services
- Finance & Accounting
- Human Resources
- Subscription information
- The full report is included in the following subscription(s)
  - Service Optimization Technologies
- In addition to published research, a subscription may include analyst inquiry, data cuts, and other services
- If you want to learn whether your organization has a subscription agreement or request information on pricing and subscription options, please contact us

### **Custom research capabilities**

- Benchmarking | Pricing, delivery model, skill portfolio
- Peer analysis | Scope, sourcing models, locations
- Locations | Cost, skills, sustainability, portfolio – plus a tracking tool
- Tracking services | Service providers, locations, risk
- Other | Market intelligence, service provider capabilities, technologies, contract assessment



Corporate Headquarters Office: +1-214-451-3000 info@everestgrp.com



European Headquarters Office: +44-207-129-1318 unitedkingdom@everestgrp.com



Delhi Office Office: +91-124-284-1000 india@everestgrp.com

\* Banking, financial services, and insurance



## Table of contents (page 1 of 2)

Торіс	Page no.
Section I: Background, scope, and definitions	5
Background and scope of the research	
Sources of information	
Types of automation technologies	
Everest Group Service Delivery Automation (SDA) architecture	
Focus of the report	
Key definition 1: SDA	
Key definition 2: RPA	
Key definition 3: Cognitive automation	
Section II: Market size and buyer adoption	
Summary	
RPA technology market size and growth	
Adoption by buyer geography	
Adoption by buyer size	
Adoption by buyer process/function	
Adoption by buyer industry	
Geographic distribution of RPA product FTEs	
Section III: Business case for RPA	
Summary	
Advantages of RPA	
The business case for RPA in offshore Global In-House Centers (GIC), F&A example	
The business case for RPA in offshore GIC, insurance BPS example	
Adoption approach	
Barriers to RPA adoption	
Key learnings from early adopters	



## Table of contents (page 2 of 2)

Торіс	Page no.
Section V: RPA technology vendor market landscape	
Summary     Applying closes:	
Analysis along the following dimensions:	
<ul> <li>Data and process coverage of solutions</li> </ul>	
<ul> <li>Go-to-market approach</li> </ul>	
Commercial models	
<ul> <li>Productivity enhancing RPA technologies</li> </ul>	
Section VI: Future outlook	
Predictions for 2017-2019	
Free RPA	
Appendix	
Glossary of key terms	
Recent SOT research	
Additional SOT research references	



### Background of the research

Robotic Process Automation (RPA) has the potential to offer high value in terms of inorganic reduction in costs and quick implementation. Moreover, this value is realizable at low risk, as the integration is non-invasive and easily remediable. As a consequence, many enterprises and global service providers are investing in this arena. However, RPA is a burgeoning market with technologies that are still relatively unknown to many potential buyers in terms of solution features, deployment models, supporting frameworks, and commercial aspects. The technologies are also evolving with an expanding feature set and increasing richness of functionality.

### In this study we investigate the state of the RPA technology vendor market. We focus on:

- Market size and growth
- Buyer adoption by geography, size, industry, and business function/process
- Value propositions, key challenges, adoption approach, and key learnings from early adopters
- RPA technology vendor landscape

### Scope of study

Only robotic tools that are sold on license, and irrespective of any ongoing business or IT process
outsourcing services, were considered for this report. These include software that can be deployed and run
by the clients in-house or those that require professional services for deployment, as well as ongoing
services that are part of a hosted offering

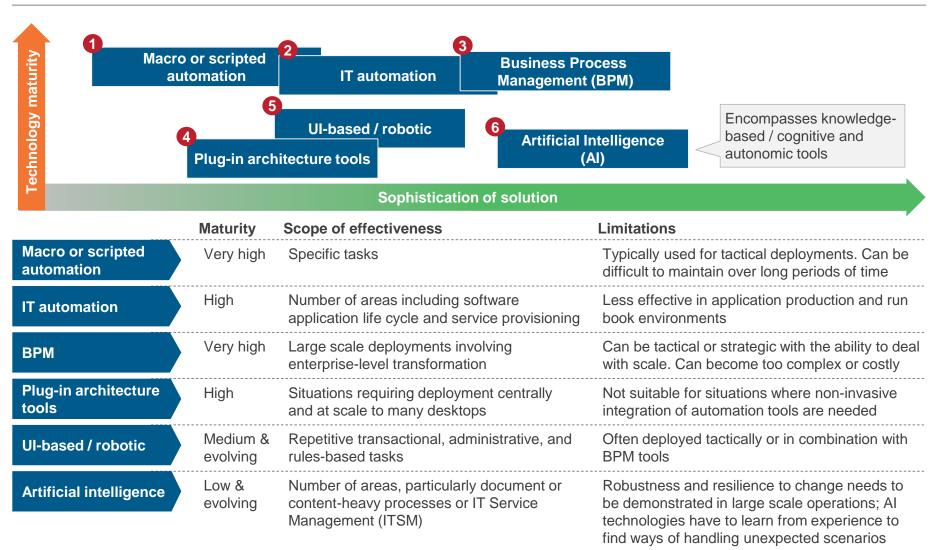


# This report is based on three key sources of proprietary information

Proprietary database of 10 RPA technology vendors	Technology vendors who participated in the study
<ul> <li>The database tracks the following capability elements for each vendor:         <ul> <li>Automation creation features</li> <li>Automation management features</li> <li>Input/output options available</li> <li>Implementation options</li> <li>Support in terms of consulting, implementation, and training</li> <li>Offered commercial model(s)</li> <li>Buyer coverage in terms of industry, geography, and buyer size</li> <li>Company performance in terms of revenue and clients</li> </ul> </li> </ul>	
<ul> <li>Company performance in terms of revenue and clients</li> <li>Demonstrations and interactions with technology vendors and other industry stakeholders</li> <li>Detailed demos and interviews with RPA technology vendors for a comprehensive view of the solutions</li> <li>Interviews with technology vendors' reference clients</li> <li>Executive-level discussions with technology vendors as well as BPS providers that cover:         <ul> <li>Current state of the market</li> </ul> </li> </ul>	KOFAX
<ul> <li>Opportunities and challenges</li> <li>Expected direction of movement in the industry</li> <li>Vendor / service provider vision and roadmap</li> <li>Executive-level discussions with industry enablers / specialist technology integrators to get the buyer perspective and also to reaffirm the findings from other sources</li> <li>On-site as well as conference meetings with SDA technology buyers to understand:</li> </ul>	<b>NHCE</b> <sup>®</sup>
<ul> <li>Business case</li> <li>Apprehensions &amp; challenges</li> <li>Approach</li> <li>Outcomes</li> <li>Future direction</li> </ul>	softomotive thoughtonomy
<ul> <li>The proprietary database of RPA capabilities of eight major BPS providers complements the research</li> <li>The database tracks the following capability elements for each service provider: <ul> <li>RPA historical and projected adoption trends</li> <li>Support in terms of consulting, implementation, and training</li> <li>Offered commercial model(s)</li> <li>Buyer coverage in terms of industry, geography, and buyer size</li> <li>Key processes covered in terms of RPA deployment</li> </ul> </li> </ul>	UiPath WorkFusion



# The most common automation technologies can be segmented into six basic areas

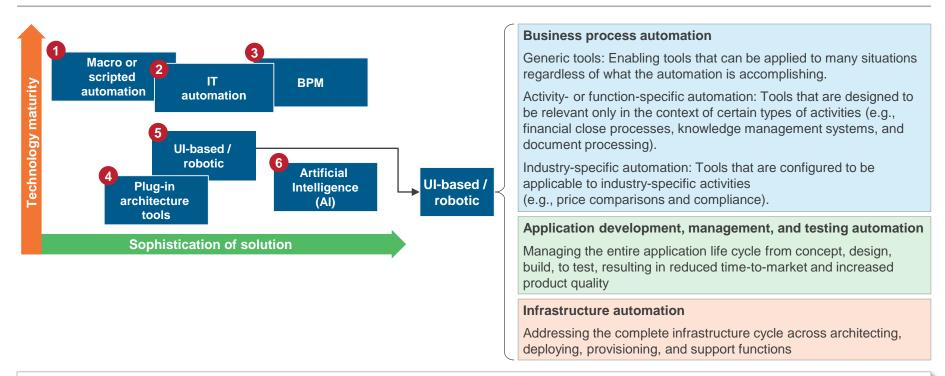




## **Everest Group's Service Delivery Automation (SDA)** architecture | Automation technology can be applied to the whole process stack

Carbietian of	Basic automation	RPA	Cognitive automation	
Sophistication of automation tools				
	Business process automation	on be applied to many attuations regardles	a of what the outomation is accomplishing	
Business process level	s level activities (e.g., financial close processes, knowledge management systems, and document processing)			
	(e.g., price comparisons and compl	that are configured to be applicable to ind iance)	lustry-specific activities	
Technology	Application development, managed Managing the entire application life increased product quality	<b>Jement, and testing automation</b> cycle from concept, design, build, to test,	resulting in reduced time-to-market and	
level	Infrastructure automation Addressing the complete infrastruc	ture cycle across architecting, deploying, p	provisioning, and support functions	
	<ul> <li>In-house scripting &amp; scraping tools</li> <li>Work flow</li> <li>Desktop off-the-shelf tools</li> <li>Deterministic</li> </ul>	<ul> <li>Third-party &amp; service provider software</li> <li>UI-based integration</li> <li>Rules-based automation</li> <li>Deterministic</li> </ul>	<ul> <li>Cognitive tools based on capabilities such as:         <ul> <li>Machine learning</li> <li>Natural language processing</li> <li>Can be both deterministic &amp; probabilistic</li> </ul> </li> </ul>	
Types of data handled				
nandied	Structured data	Structured and semi-structured data	All types of data including unstructured	
Everest Grou	ıp	Copyright © 2017, Everest Global, Inc. EGR-2017-13-PD-2096		

# In this report, we focus on the RPA segment of the technologies



### Scope of the report

- The report primarily focuses on the market for robotic types of technologies specified above, including a few software products that also offer artificial intelligence-enabled automation with generic use cases for any rules-based process, be it for business or IT
- The report focuses on the market for software applications that are provided by independent software vendors under license with or without professional services

#### Areas out of scope of the report

- Automation, not considered in this report, includes bespoke coding of macros/scripts, plug-in architecture tools, and BPM (one, three, and four in the above diagram)
- Excludes vertical tools such as price web scraping software for the travel industry
- Software that is available only within business processes or IT outsourcing contracts and not on a stand-alone basis



## **Overview and abbreviated summary of key messages**

This report examines global RPA technology vendor market and analyzes it across various dimensions such as market overview, buyer adoption trends, value propositions, key challenges, adoption approach, key learnings from early adopters, technology vendor landscape, and future outlook

### Some key elements and findings of the report are:

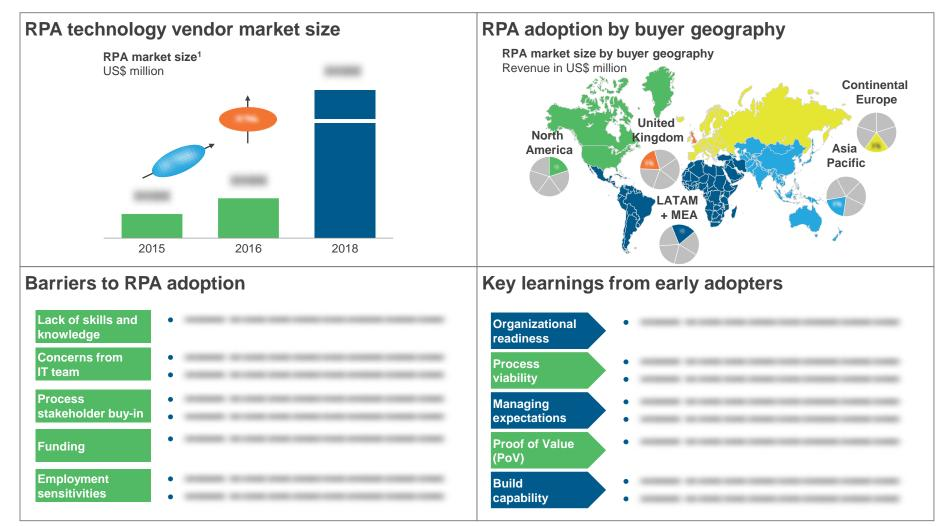
**Everest Group** 

Market size and growth	<ul> <li>The 2016 RPA technology vendor market was estimated to be at over US\$200 million. Due to a strong business case and growing demand for automating business processes, the RPA market has been showing remarkable growth. It witnessed a growth of circa 64% over the last year</li> <li>The growth in the near future is likely to be even more explosive due to the success of many initial proof of concept projects that are moving into larger scale and live operations</li> </ul>
Buyer adoption and business case	<ul> <li>Key insights and market adoption trends by buyer size, geography, industry, and business function/process</li> <li>RPA offers several benefits such as cost reduction, optimization of operations, non-invasive nature, easier management &amp; control</li> <li>The primary barriers to successful adoption of RPA include concerns from their IT team, lack of knowledge about software robots, process stakeholder buy-in, and funding</li> </ul>
RPA technology vendor market landscape	<ul> <li>Key insights on RPA technology vendor market landscape along:</li> <li>Data and process coverage of solutions</li> <li>Go-to-market approach</li> <li>Commercial models</li> <li>Productivity enhancing RPA technologies</li> </ul>
Evoroct Group	Copyright © 2017, Everest Global, Inc.

EGR-2017-13-PD-2096

10

## This report examines global RPA technology vendor market. It analyzes key facts related to market size, buyer adoption, business case, technology vendor landscape, and future outlook



Source: Everest Group (2017)



## **SOT research calendar**

Published Current Topic **Release date** Service Delivery Automation (SDA) – Best Practice Guide to Establishing an SDA Center of Excellence April 2016 Robotic Process Automation in HR Outsourcing: Not the Same as Other Business Process Service Lines April 2016 Unlocking Next-Generation Value through Technology-Embedded Business Process Services | Part 1 \_\_\_\_\_\_ July 2016 Unlocking Next-Generation Value through Technology-Embedded Business Process Services | Part 2 July 2016 The Impact of SDA on Services TCO August 2016 IT Infrastructure Services Automation: "Codified Consciousness is the Future" September 2016 Business Case for Robotic Process Automation (RPA) in Global In-house Centers (GICs) September 2016 The Service Delivery Automation (SDA) Journey September 2016 IT Application Services Automation: Think Benefits, Not Costs \_\_\_\_\_\_\_ November 2016 Robotic Process Automation (RPA) – Technology Vendor Landscape with FIT Matrix Assessment – Technologies for Building a "Virtual Workforce" \_\_\_\_\_\_ December 2016 Robotic Process Automation (RPA) – Technology Vendor Profiles Compendium \_\_\_\_\_\_ December 2016 Rise of Automation in P&C Insurance January 2017 Robotic Process Automation (RPA) – Technology Vendor State of the Market Report \_\_\_\_\_\_ February 2017 The Rise of Accelerated RPA Q1 2017 Service Deliverv Automation (SDA) in BPS – Service Provider Landscape with PEAK Matrix<sup>™</sup> Assessment \_\_\_\_\_\_ Q2 2017



## **Additional SOT research references**

The following documents are recommended for additional insight into the topic covered in this report. The recommended documents either provide additional details on the topic or complementary content that may be of interest

- Robotic Process Automation (RPA) Technology Vendor Landscape with FIT Matrix Assessment Technologies for Building a
   "Virtual Workforce" (EGR-2016-13-R-2030); 2016. This report uses Everest Group's proprietary FIT Matrix™ to assess and rate RPA technology
   vendors on the various dimensions of their market impact and vision & capabilities. It also includes Everest Group's remarks on vendors, highlighting
   their key strengths & areas of development, as well as insights into advances in RPA technologies, operating models, capabilities of different platforms,
   and commercial models
- 2. Business Case for Robotic Process Automation (RPA) in Global In-house Centers (GICs) (EGR-2016-2-R-1926); 2016. The report assesses the business case for adoption of RPA in offshore GICs and the associated payback period. It also provides insights into various factors impacting the business case and the threshold limits for each of them in order to have a justifiable business case
- 3. Service Delivery Automation (SDA) Best Practice Guide to Establishing an SDA Center of Excellence (EGR-2016-13-R-1750); 2016. This report provides a guide to setting up and expanding an SDA CoE. It is intended for organizations that are setting out to build a CoE, service providers looking to build CoEs for their clients, and SDA technology vendors seeking insights into the bigger CoE picture
- 4. Robotic Process Automation (RPA) Technology Vendor Profile Compendium (EGR-2016-13-R-2036); 2016. This report provides detailed, comprehensive, and fact-based profiles of 10 key RPA technology vendors. Each four-page profile provides a detailed picture of the vendor's solution scope, technology & deployment characteristics, scale of operations, as well as an assessment of the provider as part of Everest Group's Features, Implementation, and impacT (FIT) Matrix<sup>™</sup>. The report also analyzes key strengths and areas of improvement for the technology vendors from the perspective of their RPA solutions. Additional insights on the vendors, such as market presence, most prevalent use cases of their solutions, and the commercial models that they offer, have also been provided

For more information on this and other research published by Everest Group, please contact us:

Sarah Burnett, Vice President: Amardeep Modi, Senior Analyst: sarah.burnett@everestgrp.com amardeep.modi@everestgrp.com

Website: www.everestgrp.com | Phone: +1-214-451-3000 | Email: info@everestgrp.com



Copyright © 2017, Everest Global, Inc. EGR-2017-13-PD-2096



From **insight** to **action**.



#### **About Everest Group**

Everest Group is a consulting and research firm focused on strategic IT, business services, and sourcing. We are trusted advisors to senior executives of leading enterprises, providers, and investors. Our firm helps clients improve operational and financial performance through a hands-on process that supports them in making well-informed decisions that deliver high-impact results and achieve sustained value. Our insight and guidance empowers clients to improve organizational efficiency, effectiveness, agility, and responsiveness. What sets Everest Group apart is the integration of deep sourcing knowledge, problemsolving skills and original research. Details and in-depth content are available at www.everestgrp.com.

**Dallas (Headquarters)** info@everestgrp.com +1-214-451-3000

Bangalore india@everestgrp.com +91-804-276-4533

Delhi india@everestgrp.com +91-124-496-1000

London unitedkingdom@everestgrp.com +44-207-129-1318

New York info@everestgrp.com +1-646-805-4000

**Toronto** canada@everestgrp.com +1-647-557-3475

### Stay connected





Blog

Sherpas In Blue Shirts

www.sherpasinblueshirts.com