



Life Sciences IT Application Services – Service Provider Landscape with PEAK Matrix™ Assessment 2016

Healthcare and Life Sciences IT Market Report: September 2016 – Preview Deck

Our research offerings for global services

Market Vista™
Global services tracking across functions, sourcing models, locations, and service providers – industry tracking reports also available

▶ BFSI¹ Information Technology

▶ PricePoint™

▶ BFSI¹ Business Process

► Finance & Accounting

► Healthcare & Life Sciences ITS

▶ Procurement

► Healthcare & Life Sciences BPS

▶ Human Resources

Application & Digital

Recruitment & Talent Acquisition

Cloud & Infrastructure

▶ Contact Center

▶ Global Sourcing

Service Optimization Technologies

Locations Insider™

► Transaction Intelligence

Custom research capabilities

- Benchmarking | Pricing, delivery model, skill portfolio
- Peer analysis | Scope, sourcing models, locations
- Locations | Cost, skills, sustainability, portfolio – plus a tracking tool
- Tracking services | Service providers, locations, risk
- Other | Market intelligence, service provider capabilities, technologies, contract assessment

Subscription information

- The full report is included in the following subscription(s)
 - Healthcare & Life Sciences ITS
- In addition to published research, a subscription may include analyst inquiry, data cuts, and other services
- If you want to learn whether your organization has a subscription agreement or request information on pricing and subscription options, please contact us



Corporate Headquarters

Office: +1-214-451-3000 info@everestgrp.com



European Headquarters

Office: +44-207-129-1318

unitedkingdom@everestgrp.com

1 Banking, financial services, and insurance



Background and scope of the research

Background of the research

The Healthcare and Life Sciences (HLS) landscape has been subject to significant turbulence on account of a gamut of factors including escalating costs, widespread regulatory amendments, changing business models, and evolution of the patient-centric paradigm (with mobile computing, social media platforms, "anytime-anywhere" information access, and self-service channels). This combination of disruptive and legacy factors has driven HLS firms to adopt new technologies, while also revamping their existing systems, processes, and interfaces.

As the technology mandate for HLS enterprises evolves, so do their relationships with IT service providers. This, in turn, is driving the need for relevant research and market intelligence on demand and supply trends in HLS IT services across the three major market segments – payer, provider, and life sciences. Everest Group's HLS IT research program addresses this market requirement by analyzing outsourcing trends and service provider capabilities specific to IT services in the healthcare and life sciences vertical.

In this report, we analyze the capabilities of 22 IT application service providers specific to the global life sciences sector. These service providers are mapped on the Everest Group Performance | Experience | Ability | Knowledge (PEAK) Matrix, which is a composite index of a range of distinct metrics related to a provider's capability and market success. We focus on:

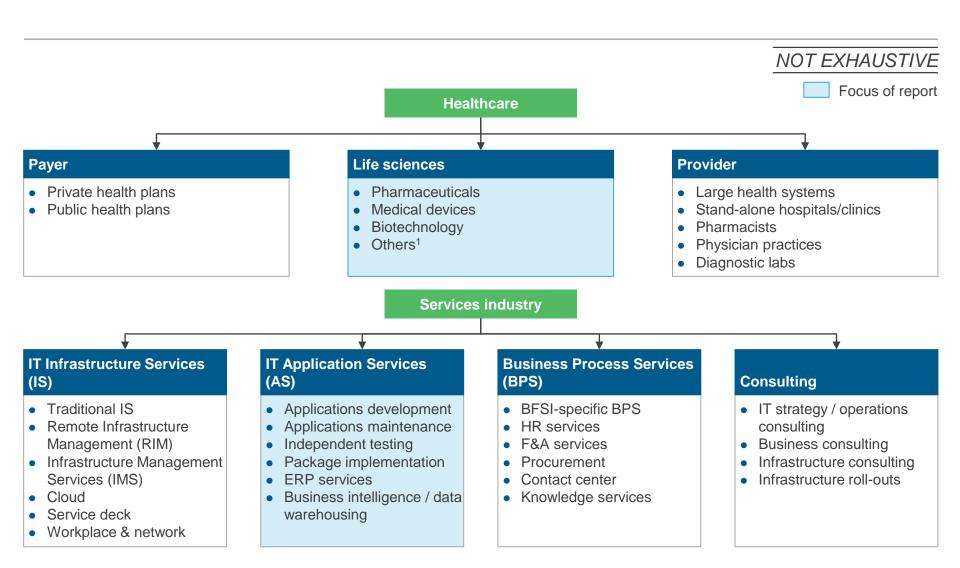
- IT application services market trends in life sciences
- The landscape of service providers for life sciences IT application services
- Assessment of the service providers on a number of capability- and market success-related dimensions
- Implications for life sciences IT application buyers and service providers

Scope of this report

- Industry: Life sciences (pharmaceuticals, medical devices, biotechnology, and other life sciences¹)
- Services: Multi-year and annuity-based application services
- Geography: Global
- Sourcing model: Third-party ITS transactions; excludes shared services or Global In-house Centers (GICs)
- 1 Includes healthcare data & information services and medical products distribution



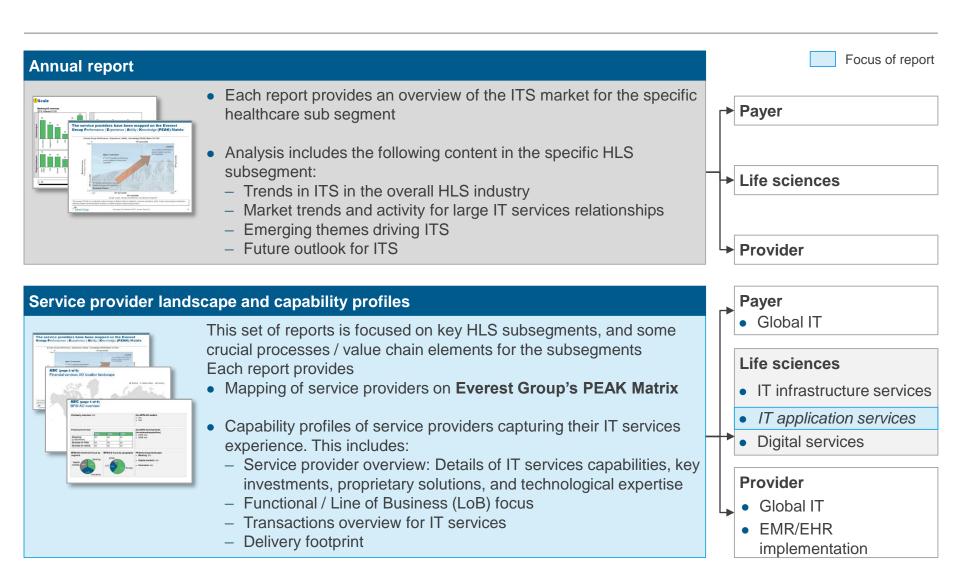
This report examines the service provider landscape for large annuity contracts in the life sciences IT services market



¹ Includes healthcare data & information services and medical products distribution



This report is a part of Everest Group's series of reports focused on IT services in healthcare and life sciences in 2016





Everest Group's healthcare outsourcing research is based on two key sources of proprietary information

- - Everest Group's proprietary database of 1,000+ large, multi-year IT services contracts within healthcare (updated annually)
 - The database tracks the following elements of each large ITS relationship:
 - Buyer details including industry, size, and signing region
 - Contract details including TCV, ACV, term, start date, service provider FTEs, and pricing structure
 - Activity broken down separately for healthcare payer, life sciences, and provider, and by business subsegment (for example, pharmaceuticals and medical devices)
 - Scope coverage of functional activities and buyer geography
 - Global sourcing leverage including delivery locations and level of offshoring
- - Everest Group's proprietary database of operational capability of major healthcare and life sciences IT service providers (updated annually)
 - The database tracks the following capability elements for each service provider:
 - Overall revenue, total employees, and healthcare employees
 - Major healthcare IT clients and recent wins
 - Recent HLS-related developments
 - HLS IT delivery locations
 - HLS IT service suite
 - Domain capabilities, proprietary solutions, and intellectual property investments





























Infosys[®]

NTTDATA





TATA CONSULTANCY SERVICES



UNISYS

virtusa



Note: Assessment for CSC, Fujitsu, Hexaware, IBM, Infosys, NTT DATA, Syntel, and Unisys excludes service provider inputs on this particular study and is

based on Everest Group's estimates which leverage Everest Group's proprietary Transaction Intelligence (TI) database, ongoing coverage of CSC,

Fujitsu, Hexaware, IBM, Infosys, NTT DATA, Syntel, and Unisys service provider public disclosures, and interaction with buyers

Confidentiality: Everest Group takes its confidentiality pledge very seriously. Any information that is contract-specific, will be presented back to the industry only in an aggregated fashion



Overview and abbreviated summary of key messages

This report provides a comprehensive assessment of the service provider landscape for IT application services in the life sciences industry, and maps the leading service providers on Everest Group's PEAK Matrix. It also includes segment-wise analysis incorporating enterprises' feedback about service providers.

Some of the findings in this report, among others are:

PEAK Matrix for life sciences application services

- Analysis of the service provider landscape for life sciences application services leveraging the Everest Group's PEAK Matrix reveals three distinct categories of service providers: Leaders, Major Contenders, and Aspirants
- Leaders typically differentiate on the basis of their global scale, balanced portfolio of services, and domain expertise in life sciences. They are an ideal fit for life sciences firms looking for like-sized vendors who can manage and transform applications lifecycle across their globally distributed and fragmented operations
- Major Contenders are a heterogeneous mix of global MNCs, proprietary solution specialists, and regional/mid-sized players. They tend to have a varied focus across different applications or life sciences elements. They are ramping up focus on automation, AI, and digital to bridge the gap
- Aspirants' life sciences IT application services business is at a relatively fledgling stage and is not a primary area of focus / revenue generation for these players

Implications for key stakeholders

- Enterprises need to identify key opportunity areas in the application services (such as application maintenance and testing support) that can be easily automated for unlocking value
- Buyers should also look for strong credentials in new generation technology capabilities across verticals, given industry-agnostic nature of application services capabilities
- Service providers should develop specialized skills and IP in the automation space across the applications-infrastructure services spectrum, with a balanced focus on build, run, and change aspects of IT application
- Buyers should also explore ambitious deal constructs such as co-creation and as-a-service models



Table of contents (page 1 of 2)

Topic	Page no.
Introduction and overview	5
Executive summary	
Summary of key messages	
Key takeaway: Buyer feedback for service providers	
Implications for key stakeholders	
Life sciences IT applications market trends	
PEAK Matrix for life sciences IT application services	29
Profiles of life sciences IT application service providers	
Accenture	
• Atos	41
Capgemini	43
• CGI	45
Cognizant	47
• CSC	49
Dell Services	51
• EPAM	53
• Fujitsu	55
HCL Technologies	57
Hexaware	59
Hewlett Packard Enterprise (HPE)	61
• IBM	63

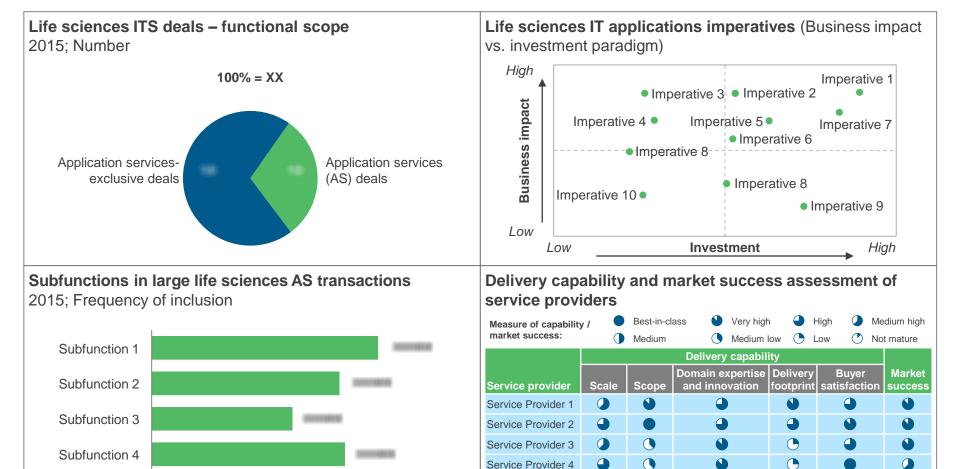


Table of contents (page 2 of 2)

Topic	Page no.
Profiles of life sciences IT application service providers (continued)	
• Infosys	65
L&T Infotech	67
• NTT DATA	69
Syntel	
• TCS	
Tech Mahindra	
• Unisys	
VirtusaPolaris	
• Wipro	91
Appendix	83
Glossary of key terms	84
HLS ITS services research calendar	
References	87



This study provides a deep dive into the life sciences IT applications service provider landscape; below are few charts to illustrate the depth of the report



Source: Everest Group (2016)

Subfunction 5

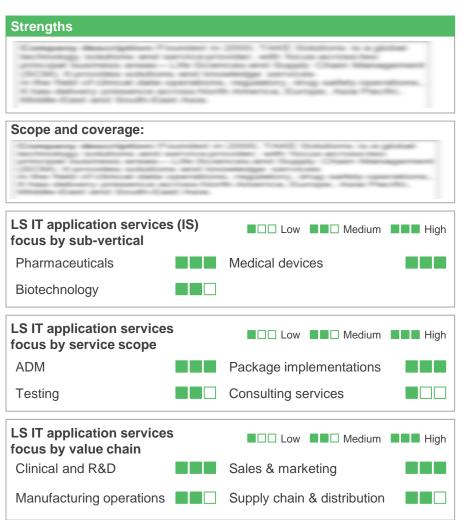


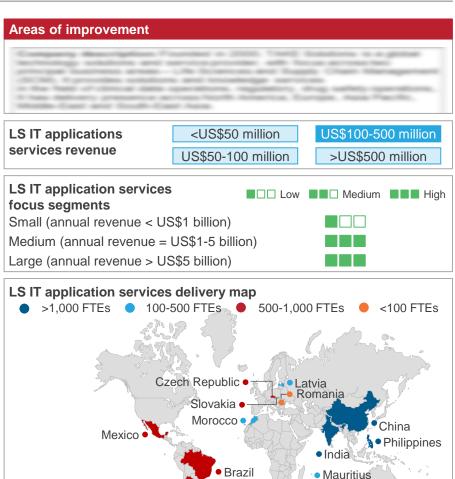
Service Provider 5

Service Provider 6

Profile sample: Service Provider XXX | Life sciences IT application services profile (page 1 of 2)

Life sciences (LS) IT application services overview





Argentina

Source: Everest Group (2016)



Profile sample: Service Provider XXX | Life sciences IT application services profile (page 2 of 2)

Offerings and recent developments

Proprietary solutions (representative list)				
Solution	Details			
Solution A	Description and value proposition			
Solution B	Description and value proposition			

Key events (representative list)				
Event name	Type of event	Details		
Event A	Reorganization	Description		
Event B	GTM partnership	Description		
Event C	M&A	Description		
(several)	Partnerships	Has alliances with vendors such as X, Y, and Z		

Source: Everest Group (2016)



HLS ITS services research calendar

	Published Curren
opic	Release date
IT Outsourcing in Healthcare Payer Industry – Service Provider Landscape with PEAK Matrix™ Assessment 2015	November 2015
IT Outsourcing in the Healthcare Payer Industry – Annual Report 2015	November 2015
IT Outsourcing in Healthcare Payer Industry: Big Data and Analytics – Service Provider Landscape with PEAK Matrix™ Asse	essment 2015 November 2015
IT Outsourcing in the Healthcare Provider Industry – Service Provider Landscape with PEAK Matrix™ Assessment 2015	November 2015
IT Outsourcing in Healthcare Payer Industry: Digital – Service Provider Landscape with PEAK Matrix™ Assessment 2015	November 2015
IT Outsourcing in Healthcare Provider Industry – Annual Report 2015	January 2016
State of the Healthcare and Life Sciences IT Market: 2016	March 2016
IT Outsourcing in the Life Sciences Industry – Service Provider Profile Compendium 2015	March 2016
Healthcare & Life Sciences Digital Adoption Trends – Digital Adoption Driven by Consumerization of Healthcare	April 2016
Pre-competitive Collaboration Platforms in the Biopharmaceutical Industry	May 2016
IT Outsourcing in Healthcare Payer Industry – Service Provider Profile Compendium 2015	June 2016
Life Sciences IT Infrastructure Services – Service Provider Landscape with PEAK Matrix™ Assessment 2016	July 2016
Healthcare Start-ups: State of Innovation	August 2016
Life Sciences IT Application Services – Service Provider Landscape with PEAK Matrix™ Assessment 2016	September 2016
Life Sciences Digital IT Services – Service Provider Landscape with PEAK Matrix™ Assessment 2016	Q3 2010
Global Payer IT Services – Service Provider Landscape with PEAK Matrix™ Assessment 2016	Q3 2010
Global Healthcare Provider IT Services – Service Provider Landscape with PEAK Matrix™ Assessment 2016	Q3 201
Healthcare Provider EMR/EHR Implementation Services – Service Provider Landscape with PEAK Matrix™ Assessment 20	016 Q3 2016



Additional Healthcare & Life Sciences research references

The following documents are recommended for additional insight into the topic covered in this report. The recommended documents either provide additional details on the topic or complementary content that may be of interest

- 1. Life Sciences IT Infrastructure Services Service Provider Landscape with PEAK MatrixTM Assessment 2016 (<u>EGR-2016-12-R-1830</u>); 2016. This report provides a comprehensive assessment of the service provider landscape for IT infrastructure services in the global life sciences industry. It maps 21 leading service providers on the Everest Group PEAK Matrix, which is a composite index of a range of distinct metrics related to a service provider's capability and market success. The report also provides an overview of the life sciences IT services market along with key factors driving the IT spend for life sciences firms
- 2. Pre-competitive Collaboration Platforms in the Biopharmaceutical Industry (EGR-2016-12-V-1766); 2016. Pre-competitive collaboration is a novel research model in biopharmaceuticals, with the intention of accelerating collaboration and productivity, ultimately leading to more new medicines and therapies for patients. The research model exists in multiple forms including public-private partnerships. It aims to aggregate research prowess in the biopharmaceutical industry, establish an open culture of shared innovation & expertise and ultimately incentivize collaboration. In light of recent heightened activity in this space, this viewpoint explores the theme along R&D crisis in biopharma, clinical and R&D trends, existing collaborative platforms/alliances, successful implementation and use-case, challenges to adoption, and best practices
- 3. Healthcare & Life Sciences Digital Adoption Trends Digital Adoption Driven by Consumerization of Healthcare (<u>EGR-2016-4-R-1748</u>); 2016. This report focuses on digital adoption by Healthcare and Life Sciences (HLS) enterprises across North America and Europe. It establishes a definitional framework for digital adoption and assesses the extent of digital technology adoption amongst HLS enterprises. The research identifies drivers for adoption, adoption maturity of digital technologies by HLS enterprises, optimism levels based on existing investments, and key priorities for the future. The report also identifies key implications for HLS enterprises and service providers

For more information on this and other research published by Everest Group, please contact us:

Jimit Arora, Partner:
Abhishek Singh, Practice Director:
Nitish Mittal, Senior Analyst:
Chathurya Pandurangan, Analyst

jimit.arora@everestgrp.com abhishek.singh@everestgrp.com nitish.mittal@everestgrp.com chathurya.pandurangan@everestgrp.com



Website: www.everestgrp.com | Phone: +1-214-451-3000 | Email: info@everestgrp.com





About Everest Group

Everest Group is a consulting and research firm focused on strategic IT, business services, and sourcing. We are trusted advisors to senior executives of leading enterprises, providers, and investors. Our firm helps clients improve operational and financial performance through a hands-on process that supports them in making well-informed decisions that deliver high-impact results and achieve sustained value. Our insight and guidance empowers clients to improve organizational efficiency, effectiveness, agility, and responsiveness. What sets Everest Group apart is the integration of deep sourcing knowledge, problemsolving skills and original research. Details and in-depth content are available at www.everestgrp.com and research.everestgrp.com.

Dallas (Headquarters)

info@everestgrp.com +1-214-451-3000

New York

info@everestgrp.com +1-646-805-4000

Toronto

canada@everestgrp.com +1-647-557-3475

London

unitedkingdom@everestgrp.com +44-207-129-1318

Delhi

india@everestgrp.com +91-124-284-1000

Stay connected

Websites



www.everestgrp.com research.everestgrp.com

Twitter



@EverestGroup

Blog

www.sherpasinblueshirts.com