



Contact Center Outsourcing (CCO) – Service Provider Compendium 2016

Contact Center Outsourcing (CCO)
Market Report: August 2016 – Preview Deck

Our research offerings for global services

► Market Vista™
Global services tracking across functions, sourcing models, locations, and service providers – industry tracking reports also available

▶ BFSI¹ Information Technology

▶ PricePoint™

► BFSI¹ Business Process

► Finance & Accounting

► Healthcare & Life Sciences ITS

▶ Procurement

► Healthcare & Life Sciences BPS

▶ Human Resources

Application & Digital

Recruitment & Talent Acquisition

Cloud & Infrastructure

▶ Contact Center

▶ Global Sourcing

▶ Service Optimization Technologies

► Locations Insider™

▶ Transaction Intelligence

Custom research capabilities

- Benchmarking | Pricing, delivery model, skill portfolio
- Peer analysis | Scope, sourcing models, locations
- Locations | Cost, skills, sustainability, portfolio – plus a tracking tool
- Tracking services | Service providers, locations, risk
- Other | Market intelligence, service provider capabilities, technologies, contract assessment

Subscription information

- The full report is included in the following subscription(s)
 - Contact Center Outsourcing (CCO)
- In addition to published research, a subscription may include analyst inquiry, data cuts, and other services
- If you want to learn whether your organization has a subscription agreement or request information on pricing and subscription options, please contact us



Corporate Headquarters Office: +1-214-451-3000

info@everestgrp.com



European Headquarters Office: +44-207-129-1318

unitedkingdom@everestgrp.com

1 Banking, financial services, and insurance



Everest Group's CCO research is based on multiple sources of proprietary information (page 1 of 2)

- 1
 - Proprietary database of 2,500+ CCO contracts (updated annually)
 - The database tracks the following elements of each CCO contract:
 - Buyer details including industry, size, and signing region
 - Contract details including Total Contract Value (TCV), Annualized Contract Value (ACV), term, start date, service provider FTEs, and pricing structure
 - Scope including buyer geography and functional activities
 - Technology including Customer Relationship Management (CRM) technology, communication technology, and enabler technology ownership & maintenance
 - Global sourcing including delivery locations and level of offshoring
- 2
 - Proprietary database of operational capability of 25+ CCO service providers (updated annually)
 - The database tracks the following capability elements for each service provider
 - Key leaders
 - Major CCO clients and recent wins
 - Overall revenue, total FTEs, and contact center employees
 - Recent contact center-related developments
 - CCO revenue split by geography, industry, and client size
 - CCO delivery locations
 - CCO service suite
 - Contact center-related technology capability



Confidentiality: Everest Group takes its confidentiality pledge very seriously. Any information, which is contract specific, will only be presented back to the industry in an aggregated fashion



Everest Group's CCO research is based on multiple sources of proprietary information (page 2 of 2)

3

Buyer surveys and interactions

Global survey and one-on-one executive-level interviews are undertaken to understand how organizations perceive performance of their CCO provider. The survey/interviews focus on different aspects of an outsourcing relationship including:

- Key drivers for outsourcing CCO
- Contract details (including process scope, signing year, and duration)
- Overall performance of the service provider including key strengths and improvement areas
- Detailed assessment of service provider performance across different elements, such as:
 - Performance against key CCO metrics
 - Performance across various contact center processes
 - Performance during the implementation and transition phases
 - Governance and relationship management



Table of contents (page 1 of 2)

Topic	Page no.
Section I: CCO service provider landscape snapshot	
Definition of CCO	8
CCO service provider landscape	
Market size and growth	
PEAK Matrix for CCO	
Section II: Service provider profiles	
Aegis	
Alorica	
• CGI	24
Concentrix	29
Conduit Global	
Dell Services	
• EGS	44
• EXL	49
Firstsource	54
Genpact	
• HCL	64
Hexaware	69
• HGS	
• HPE	



Table of contents (page 2 of 2)

Topic	Page no.
Section II: Service provider profiles (continued)	
• Infosys	84
• Intelenet	
Knoah Solutions	94
Minacs	99
• Sitel	104
Sutherland Global Services	109
• TCS	114
Tech Mahindra	119
Teleperformance	124
TeleTech	129
Transcom	134
Webhelp	139
Wipro	144
• WNS	149
Xerox	154
Appendix	159
Glossary of key terms	160
CCO research calendar	162
References	163



ABC (page 1 of 5)

CCO overview

Company overview

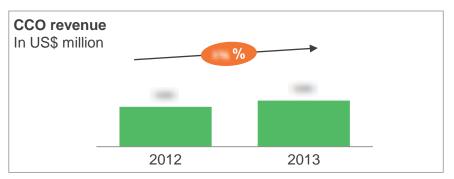
<Business description>

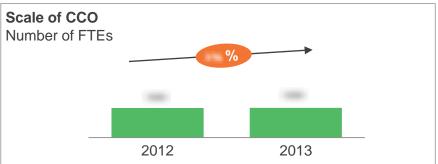
Key leaders

<Name>, <Designation>

Headquarter: <City>, <Country>

Website: <Link to company website>





2013

2012



- XXX
- XXX
- XXX
- XXX
- XXX
- XXX

Source: Everest Group (2016)



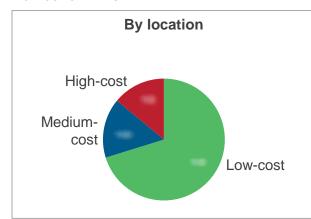
CCO client base

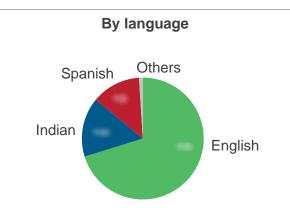
ABC (page 2 of 5)

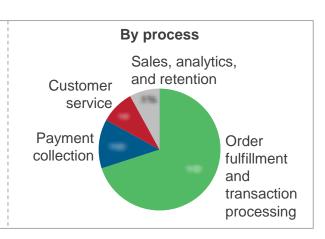
CCO capabilities

Split of CCO FTEs

Number of FTEs







Key CCO investments					
Description	Investment type	Year of investment	Comments		
XXX	Acquisition	20XX	XXX		
XXX	Partnership	20XX	XXX		
XXX	Internal	20XX	XXX		



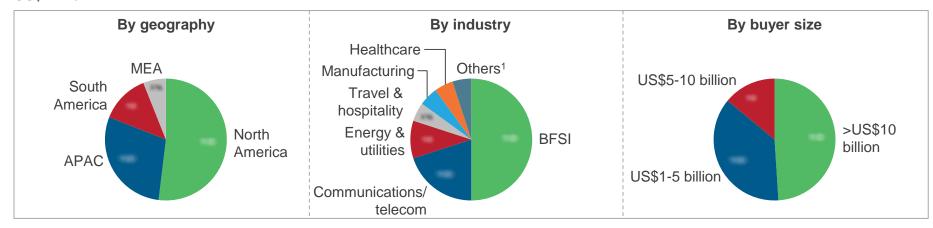


ABC (page 3 of 5)

CCO client portfolio

CCO revenue mix

US\$ million



Key contact center engagements					
Client name	Region	Client since			
xxx	North America	20XX			
XXX	North America	20XX			
xxx	Asia Pacific	20XX			
XXX	Latin America	20XX			
XXX	North America	20XX			

1 Includes media and public sector industries Source: Everest Group (2016)



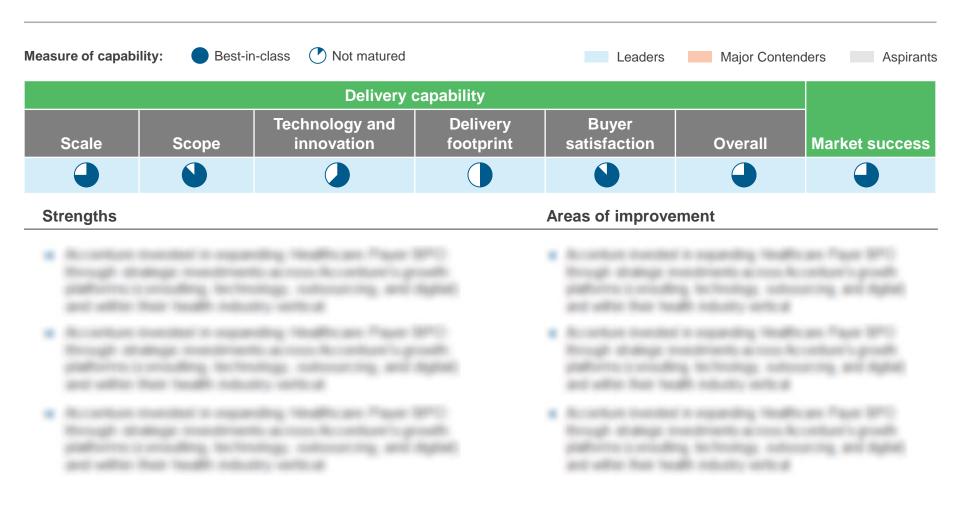
ABC (page 4 of 5)

CCO location landscape



ABC (page 5 of 5)

Everest Group assessment





CCO research calendar

	Published	Curren
Горіс		Release date
CCO Pricing Trends: The Realities of Outcome-Based Pricing Adoption		January 2016
Clever Machines at Your Service		February 2010
Analytics Business Process Services (BPS) – Annual Report 2016		March 201
Service Delivery and Demand Dynamics in Latin America		March 201
Heralding a New Era of Transformative Business Process Services through Technology		April 2010
Analytics Business Process Services (BPS) – Service Provider Landscape with PEAK Matrix™ Assessment 2016		April 2016
Contact Center Outsourcing (CCO) – Service Provider Landscape with PEAK Matrix™ Assessment 2016		May 2010
Analytics BPS – Service Provider Profile Compendium 2016		June 201
Making the Work-At-Home-Agent (WAHA) Model Work: A Buyer's Perspective		June 2010
Achieving Maximum BPO Value: How Smart Buyers Structure Contact Center Relationships		June 2010
The Dynamics Behind the Alorica - EGS Deal		June 201
Unlocking Next-Generation Value through Technology-Embedded Business Process Services Part 1		July 201
Technology in BPS - Market Landscape Refresh		July 201
Contact Center Outsourcing (CCO) - Annual Report 2016		August 2010
Contact Center Outsourcing (CCO) – Service Provider Profile Compendium 2016		August 2010
Technology in BPS – Service Provider Compendium 2016		Q3 201
Healthcare CCO: An Updated Market Overview and PEAK Matrix		Q4 201
RPA and Technology Innovation in CCO		Q4 201
SDA in Business Process Services (BPS) – Service Provider Landscape		Q4 201
SDA in BPS - Service Provider Profile Compendium 2016		Q4 201



Additional CCO research references

The following documents are recommended for additional insight into the topic covered in this report. These documents either provide additional details or complementary content that may be of interest

- 1. Contact Center Outsourcing Annual Report 2016: The Rise of Digital Contact Centers Clear Evidence that Real Change is Underway (EGR-2016-1-R-1823); 2016. The CCO market grew at ~4% in 2015 to reach US\$75-78 billion. This report provides an overview of the CCO market, including market size & adoption trends, key solution characteristics, service provider landscape, and areas of service provider investment.
- 2. Contact Center Outsourcing (CCO) Service Provider Landscape with PEAK Matrix™ Assessment 2016 (<u>EGR-2016-1-R-1771</u>); 2016. This report focuses on service provider positioning in the CCO market, changing market dynamics & emerging service provider trends, and assessment of service provider delivery capabilities.
- 3. Making the Work-At-Home-Agent (WAHA) Model Work: A Buyer's Perspective (EGR-2016-1-R-1801), 2016. With the evolution of recent technological advancements over time, WAHA has emerged as an attractive option through which buyers can significantly reduce cost of operation and also increase the service quality. This whitepaper analyses the key drivers for adoption, as well as adoption pattern of Work-At-Home Agents (WAHA) model in contact center strategy.

For more information on this and other research published by Everest Group, please contact us:

Katrina Menzigian, Vice President: Skand Bhargava, Practice Director: Jayapriya K, Senior Analyst: Sharang Sharma, Analyst: CCO Team: katrina.menzigian@everestgrp.com skand.bhargava@everestgrp.com jayapriya.k@everestgrp.com sharang.sharma@everestgrp.com CCOresearch@everestgrp.com



Website: www.everestgrp.com | Phone: +1-214-451-3000 | Email: info@everestgrp.com





About Everest Group

Everest Group is a consulting and research firm focused on strategic IT, business services, and sourcing. We are trusted advisors to senior executives of leading enterprises, providers, and investors. Our firm helps clients improve operational and financial performance through a hands-on process that supports them in making well-informed decisions that deliver high-impact results and achieve sustained value. Our insight and guidance empowers clients to improve organizational efficiency, effectiveness, agility, and responsiveness. What sets Everest Group apart is the integration of deep sourcing knowledge, problemsolving skills and original research. Details and in-depth content are available at www.everestgrp.com and research.everestgrp.com.

Dallas (Headquarters)

info@everestgrp.com +1-214-451-3000

New York

info@everestgrp.com +1-646-805-4000

Toronto

canada@everestgrp.com +1-647-557-3475

London

unitedkingdom@everestgrp.com +44-207-129-1318

Delhi

india@everestgrp.com +91-124-284-1000

Stay connected

Websites



research.everestgrp.com

Twitter



@EverestGroup

Blog

www.sherpasinblueshirts.com