



Finance and Accounting Outsourcing (FAO) – Service Provider Landscape with PEAK Matrix[™] Assessment 2016

Finance and Accounting Outsourcing (FAO) Market Report: June 2016 – Preview Deck

Our research offerings for global services

Market Vista™

Global services tracking across functions, sourcing models, locations, and service providers – industry tracking reports also available

▶ BFSI¹ Information Technology
▶ BFSI¹ Business Process
▶ Healthcare & Life Sciences
▶ Application & Digital
▶ Cloud & Infrastructure
▶ Global Sourcing
▶ Locations Insider™
▶ Service Optimization Technologies
▶ PricePoint™
▶ PricePoint™
▶ Finance & Accounting
▶ Procurement
▶ Human Resources
▶ Recruitment & Talent Acquisition
▶ Contact Center
▶ Transaction Intelligence

Custom research capabilities

- Benchmarking | Pricing, delivery model, skill portfolio
- Peer analysis | Scope, sourcing models, locations
- Locations | Cost, skills, sustainability, portfolio – plus a tracking tool
- Tracking services | Service providers, locations, risk
- Other | Market intelligence, service provider capabilities, technologies, contract assessment

Subscription information

- The full report is included in the following subscription(s)
 - Finance & Accounting Outsourcing (FAO)
- In addition to published research, a subscription may include analyst inquiry, data cuts, and other services
- If you want to learn whether your organization has a subscription agreement or request information on pricing and subscription options, please contact us



Corporate Headquarters Office: +1-214-451-3000 info@everestgrp.com



European Headquarters Office: +44-207-129-1318 unitedkingdom@everestgrp.com

1 Banking, financial services, and insurance



Table of contents (page 1 of 2)

Page no.
5



Table of contents (page 1 of 2)

Торіс	Page no.
Section II: Everest Group's analysis of service providers (continued)	
• HPE	
• IBM	
Infosys	
IQ BackOffice	
Minacs	
Quatrro	
• Serco	
Sutherland Global Services	
• TCS	
TMF Group	
Wipro	
• WNS	
Xchanging	
• Xerox	
Appendix	54
Glossary of key terms	
FAO research calendar	
References	



Background and methodology of the research

Background of the research

The global multi-process FAO market witnessed good traction in 2015 with over 100 new contracts signed. Transactional Finance & Accounting (F&A) activities, such as Procure-to-Pay (P2P), witnessed increased commoditization, especially with the implementation of Robotic Process Automation (RPA). The increasing demand for more judgment-intensive processes, such as Financial Planning & Analysis (FP&A), has led service providers to reorient their capabilities. The competition in the market is getting intense and service providers are creating a differentiation in this market through various strategies, such as vertical-specific go-tomarket offerings as well as advanced analytics, and proposing more transformative solutions instead of vanilla lift & shift.

In this research, we analyze the global FAO service provider landscape in 2015. We focus on:

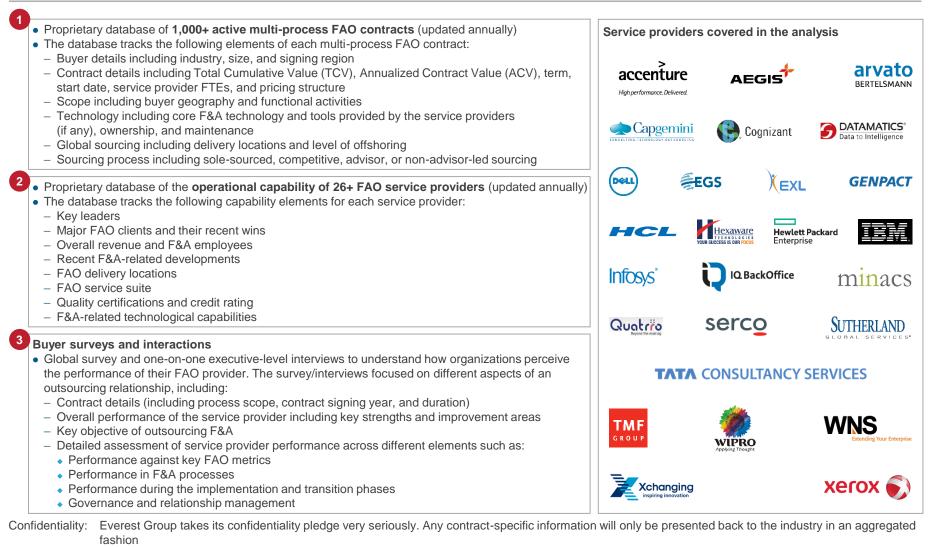
- The position of 26 service providers on the Everest Group PEAK Matrix for FAO
- FAO Star Performers for 2016
- Strengths and areas of improvement for each service provider

The scope and methodology of this report includes:

- Third-party multi-process FAO deals with a minimum of two F&A processes, over US\$1 million in ACV, and a minimum contract term of three years
- Over 1,000 multi-process FAO deals signed as of 2015
- Coverage across 26 FAO service providers with multi-process capability including Accenture, Aegis, Arvato, Capgemini, Cognizant, Datamatics, Dell, EGS, EXL, Genpact, HCL, Hexaware, HPE, IBM, Infosys, IQ BackOffice, Minacs, Quatrro, Serco, Sutherland Global Services, TCS, TMF Group, Wipro, WNS, Xchanging, and Xerox



This report is based on three key sources of proprietary information

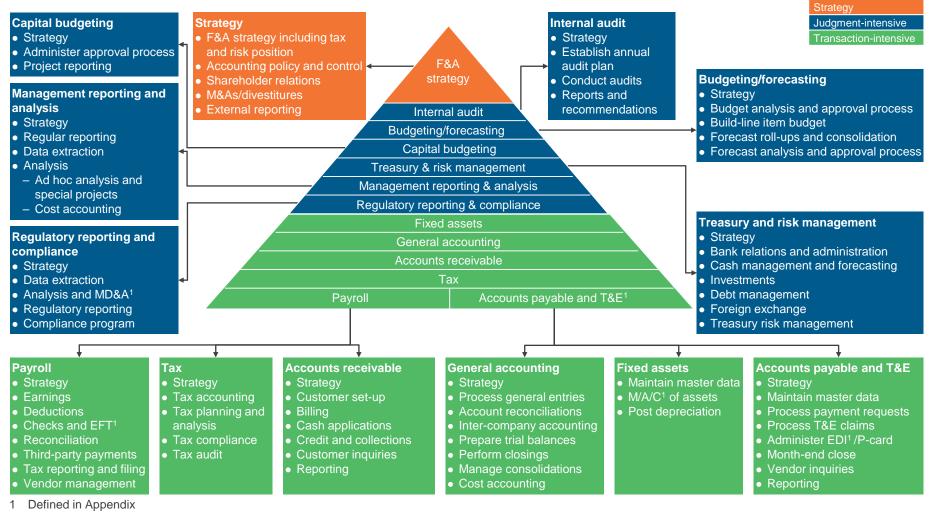




Copyright © 2016, Everest Global, Inc. EGR-2016-1-PD-1814

Traditionally, FAO has been limited to a function-focused definition

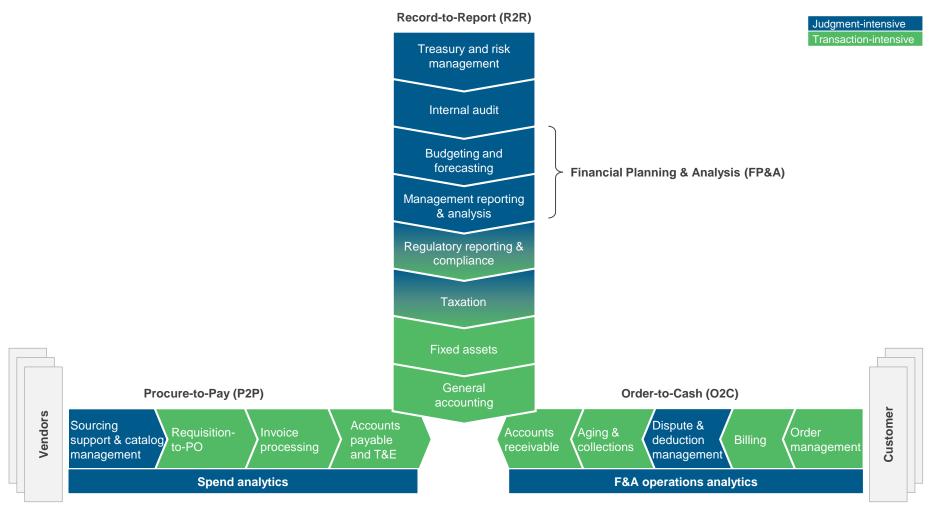
Functional definition of FAO





However, an end-to-end process-driven approach is emerging, which focuses on consistency, delivery, and enterprise-wide integration

End-to-end process-driven definition of F&A





Overview and abbreviated summary of key messages

This report examines the dynamics of the global FAO service provider landscape and its impact on the FAO market. Based on the comprehensive Everest Group PEAK Matrix, each of the 26 FAO service providers are segmented into Leaders, Major Contenders, and Aspirants. The report also provides key insights on service provider position & growth in the market, changing market dynamics, and assessment of service provider delivery capabilities. It will assist key stakeholders (service providers, buyers, and technology vendors) understand the current state of the FAO service provider landscape

Some of the findings in this report, among others, are:

2016 PO PEAK Matrix and Star Performers

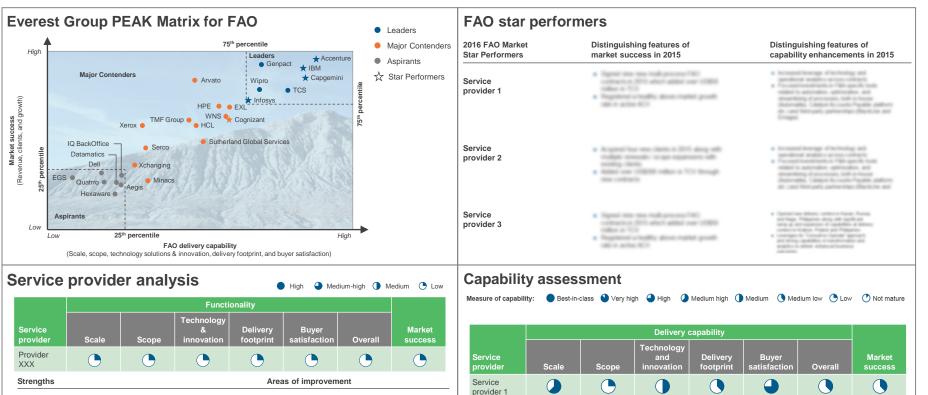
- Everest Group classified 26 FAO service providers on the Everest Group Performance | Experience | Ability | Knowledge (PEAK) Matrix into the three categories of Leaders, Major Contenders, and Aspirants. The PEAK Matrix is a framework to assess the absolute market success and overall capability of service providers:
 - Leaders: Accenture, Capgemini, Genpact, IBM, Infosys, TCS, and Wipro
 - Major Contenders: Arvato, Cognizant, EXL, HCL, HPE, Minacs, Serco, Sutherland Global Services, TMF Group, WNS, Xchanging, and Xerox
 - Aspirants: Aegis, Datamatics, Dell, EGS, IQ BackOffice, Hexaware, and Quatrro
- Based on the relative YOY movement of each service provider, Everest Group identified five service providers as the "2016 FAO Market Star Performers": They are Accenture, Capgemini, Cognizant, Infosys, and IBM

Everest Group analysis on service providers

• We assessed the overall FAO capability of service providers by evaluating them along six dimensions – market success, scale, scope, technology & innovation, delivery footprint, and buyer satisfaction levels



This study offers two distinct chapters providing a deep dive into key aspects of FAO service provider landscape; below are four charts to illustrate the depth of the report



- Contraction of the second s
- Todal Divisionalis Communication Provides Associations within any purpose to instance of the second s

Characterized surveys a building of

Some the second s

	Delivery capability						
Service provider	Scale	Scope	Technology and innovation	Delivery footprint	Buyer satisfaction	Overall	Market success
Service provider 1					•		
Service provider 2							
Service provider 3							
Service provider 4							
Service provider 5							

Source: Everest Group (2016)



Copyright © 2016, Everest Global, Inc. EGR-2016-1-PD-1814

FAO research calendar

Торіс	Published Current Release date
Finance and Accounting Outsourcing (FAO) – Service Provider Profile Compendium 2015	December 2015
Dual-pronged Technology Investments Emerging as the Key to Success in FAO	January 2016
Clever Machines at Your Service	February 2016
Pulling the Right Levers in a Hyper-Competitive FAO Market	March 2016
Analytics BPS – Analytics Goes Mainstream – Scope Expands Beyond Traditional Clients and Offerings	March 2016
Webinar Deck: Service Delivery and Demand Dynamics in Latin America	March 2016
Heralding a New Era of Transformative Business Process Services through Technology	April 2016
FAO – Service Provider Landscape with PEAK Matrix™ Assessment 2016	June 2016
FAO – Service Provider Landscape with PEAK Matrix [™] Assessment 2016 Outsourcing Judgment-oriented processes - the new horizon?	
	Q3 2016
Outsourcing Judgment-oriented processes - the new horizon?	Q3 2016 Q3 2016
Outsourcing Judgment-oriented processes - the new horizon? Finance and Accounting Outsourcing (FAO) Annual Report 2016	Q3 2016 Q3 2016 Q3 2016 Q3 2016
Outsourcing Judgment-oriented processes - the new horizon? Finance and Accounting Outsourcing (FAO) Annual Report 2016 Technology in BPS - Service Provider Compendium 2016	Q3 2016 Q3 2016 Q3 2016 Q3 2016 Q3 2016
Outsourcing Judgment-oriented processes - the new horizon? Finance and Accounting Outsourcing (FAO) Annual Report 2016 Technology in BPS - Service Provider Compendium 2016 Technology in Business Process Services (BPS) – Service Provider Landscape	Q3 2016 Q3 2016 Q3 2016 Q3 2016 Q3 2016 Q3 2016 Q3 2016



Additional FAO research references

The following documents are recommended for additional insight into the topic covered in this report. The recommended documents either provide additional details on the topic or complementary content that may be of interest

- Analytics Business Process Services (BPS) Service Provider Landscape with PEAK Matrix[™] Assessment 2016 (EGR-2016-10-R-1751); 2016 This report provides insights into the global analytics business process services (BPS) market and examines the service provider landscape and its impact on the market. It focuses on service provider position & growth in the market, changing market dynamics & emerging service provider trends, and assessment of service provider delivery capabilities.
- 2. Pulling the Right Levers in a Hyper-Competitive FAO Market (<u>EGR-2016-1-R-1718</u>); 2016. In this report we identify the major reasons for dissatisfaction among the clients and the steps that the service providers can take to increase buyer stickiness.
- 3. Finance and Accounting Outsourcing (FAO) Annual Report 2015 Generating Value through Innovation (EGR-2015-1-R-1475); 2015. This report is meant to provide FAO buyers, service providers, and third-party enablers (technology vendors, investment firms, etc.) a detailed view of the current state of affairs of the market. It provides insights into market growth & activity, adoption trends, key changes in the contract characteristics (in terms of technology, analytics, global sourcing, process scope, geographic scope, and pricing). It also sheds light on the landscape in terms investment trends

For more information on this and other research published by Everest Group, please contact us:

Website: www.everestgrp.com | Phone: +1-214-451-3000 | Email: info@everestgrp.com

Rajesh Ranjan, Partner: Megan Weis, Vice President Dhananjai Gaur, Senior Analyst Vishwas Saxena, Senior Analyst Vatsal Gupta, Analyst rajesh.ranjan@everestgrp.com megan.Weis@everestgrp.com dhananjai.Gaur@everestgrp.com vishwas.Saxena@everestgrp.com vatsal.Gupta@everestgrp.com

Everest Group

Copyright © 2016, Everest Global, Inc. EGR-2016-1-PD-1814



From **insight** to **action**.

About Everest Group

Everest Group is a consulting and research firm focused on strategic IT, business services, and sourcing. We are trusted advisors to senior executives of leading enterprises, providers, and investors. Our firm helps clients improve operational and financial performance through a hands-on process that supports them in making well-informed decisions that deliver high-impact results and achieve sustained value. Our insight and guidance empowers clients to improve organizational efficiency, effectiveness, agility, and responsiveness. What sets Everest Group apart is the integration of deep sourcing knowledge, problemsolving skills and original research. Details and in-depth content are available at www.everestgrp.com and research.everestgrp.com.

Dallas (Headquarters) info@everestgrp.com +1-214-451-3000

New York info@everestgrp.com +1-646-805-4000

Toronto canada@everestgrp.com +1-647-557-3475

London unitedkingdom@everestgrp.com +44-207-129-1318

Delhi india@everestgrp.com +91-124-284-1000

Stay connected

Websites

www.everestgrp.com research.everestgrp.com



Blog

IN BLUE SHIRTS

www.sherpasinblueshirts.com